#### PUTNAM COUNTY, FLORIDA

#### **AUDIT REPORT**

**SEPTEMBER 30, 2019** 

#### **BOARD OF COUNTY COMMISSIONERS**

District No. 1
District No. 2
District No. 3
District No. 4
District No. 5

#### **CLERK OF THE CIRCUIT COURT**

Tim Smith

SHERIFF PROPERTY APPRAISER

H.D. "Gator" DeLoach, III Tim Parker

TAX COLLECTOR SUPERVISOR OF ELECTIONS

Linda Myers Charles L. Overturf III

Page Page	;
INDEPENDENT AUDITORS' REPORTi	
MANAGEMENT'S DISCUSSION AND ANALYSISv	
BASIC FINANCIAL STATEMENTS:	
Government-wide Financial Statements:	
Statement of Net Position1	
Statement of Activities	
Governmental Fund Financial Statements:	
Balance Sheet3	
Reconciliation of the Balance Sheet to the Statement of Net Position4	
Statement of Revenues, Expenditures and Changes in Fund Balances5	
Reconciliation of the Statement of Revenues, Expenditures and Changes in Fund Balances to the Statement of Activities6	
Proprietary Fund Statements:	
Statement of Net Position7	
Statement of Revenues, Expenses and Changes in Fund Net Position8	
Statement of Cash Flows9	
Fiduciary Fund Financial Statements:	
Statement of Fiduciary Net Position11	
Notes to Financial Statements	
REQUIRED SUPPLEMENTARY INFORMATION:	
Schedule of Revenues, Expenditures and Changes in Fund Balances  – Budget and Actual – General Fund53	
Notes to Schedule of Revenues, Expenditures and Changes in Fund Balances  – Budget and Actual54	

	Page
Other Postemployment Benefits:	
Schedule of Changes in the County's Total OPEB Liability and Related Ratios	56
Schedules of Proportionate Share of Net Pension Liability	57
Schedules of Employer Contributions	58
SUPPLEMENTARY INFORMATION:	
Combining Balance Sheet – Board and Officer General Funds	61
Combining Schedule of Revenues, Expenditures and Changes in Fund Balances – Budget and Actual – Board and Officer General Funds	63
Nonmajor Governmental Funds	68
Combining Balance Sheet – Nonmajor Governmental Funds	71
Combining Statement of Revenues, Expenditures and Changes in Fund Balances – Nonmajor Governmental Funds	78
Schedules of Revenues, Expenditures and Changes in Fund Balances – Budget and Actual:	
County Transportation Fund	85
Fishing Improvement Fund	86
Fire Taxing Unit Fund	87
Law Enforcement Trust Fund	88
Law Enforcement Education Fund	89
Court Improvement Fund	90
Drivers Education Fund	91
Article V Fund	92
Court Technology Fund	93
Crime Prevention Fund	94
E911 System Fund	95
Tourist Development Fund	96
Communication Improvement Fund	97
Economic Development Fund	98

	Page
Miscellaneous Grants Fund	99
Interlachen Lakes Estates Fund	100
West Putnam Municipal Services Benefit Unit Fund	101
Local Housing Assistance Fund	102
MSBU Fund	103
Sewage Utilities Fund	104
Water Utilities Fund	105
Commissary Fund	106
Federal Forfeiture Fund	107
Records Modernization Fund	108
Article V Records Modernization Fund	109
Court Fund	110
Supervisor of Elections Grant Fund	111
County Jail Fund	112
MSBU Loan Fund	113
Capital Projects Fund	114
Road Project Fund	115
Better Place Plan Fund	116
Schedule of Net Position by Department – East Putnam Water Fund	118
Schedule of Revenues, Expenses & Changes in Fund Net Position by Department - East Putnam Water Fund	
Internal Service Funds	120
Combining Statement of Net Position – Internal Service Funds	121
Combining Statement of Revenues, Expenses and Changes in Fund Net Position – Internal Service Funds	122
Combining Statement of Cash Flows – Internal Service Funds	123
Fiduciary Funds	124
Combining Statement of Fiduciary Net Position – Agency Funds	125

Combining Statement of Changes in Assets and Liabilities – Agency Funds	126
Discretely Presented Component Unit – Putnam County Development  Authority	127
Statement of Net Position – Putnam County Development Authority	128
Statement of Revenues, Expenses and Changes in Fund Net Position – Putnam County Development Authority	129
Statement of Cash Flows – Putnam County Development Authority	130
Schedule of Expenditures of Federal Awards and State Financial Assistance	131
Notes to Schedule of Expenditures of Federal Awards and State Financial Assistance	134
ADDITIONAL ELEMENTS REQUIRED BY THE RULES OF THE AUDITOR GENERAL:	
Management Letter	136
Independent Accountants' Report on Compliance with Section 218.415, Florida Statutes	138
Independent Accountants' Report on Compliance with Sections 365.172(10), and 365.173(2)(d), Florida Statutes	139
Independent Auditors' Report on Internal Control Over Financial Reporting and on Compliance and Other Matters Based on an Audit of Financial Statements Performed in Accordance with Government Auditing Standards	140
Independent Auditors' Report on Compliance for Each Major Federal Program and State Project and Report on Internal Control over Compliance Required by the Uniform Guidance and Chapter 10.550, Rules of the Auditor General	142
Schedule of Findings and Questioned Costs	
Audit Findings-Follow Up:	
Summary Schedule of Prior Audit Findings (Relative to Federal Programs and State Projects)	147
Corrective Action Plan (Relative to Current Findings)	





(386) 325-4561 (386) 328-1014 (fax) www.cricpa.com

#### INDEPENDENT AUDITORS' REPORT

The Honorable County Commissioners Putnam County, Florida

#### **Report on the Financial Statements**

We have audited the accompanying financial statements of the governmental activities, the business-type activities, each major fund, and the aggregate discretely presented component unit and remaining fund information of Putnam County, Florida (the "County"), as of and for the year ended September 30, 2019, and the related notes to the financial statements, which collectively comprise the County's basic financial statements as listed in the table of contents.

#### Management's Responsibility for the Financial Statements

Management is responsible for the preparation and fair presentation of these financial statements in accordance with accounting principles generally accepted in the United States of America; this includes the design, implementation, and maintenance of internal control relevant to the preparation and fair presentation of financial statements that are free from material misstatement, whether due to fraud or error.

#### **Auditors' Responsibility**

Our responsibility is to express opinions on these financial statements based on our audit. We conducted our audit in accordance with auditing standards generally accepted in the United States of America and the standards applicable to financial audits contained in *Government Auditing Standards*, issued by the Comptroller General of the United States. Those standards require that we plan and perform the audit to obtain reasonable assurance about whether the financial statements are free from material misstatement.

An audit involves performing procedures to obtain audit evidence about the amounts and disclosures in the financial statements. The procedures selected depend on the auditors' judgment, including the assessment of the risks of material misstatement of the financial statements, whether due to fraud or error. In making those risk assessments, the auditor considers internal control relevant to the entity's preparation and fair presentation of the financial statements in order to design audit procedures that are appropriate in the circumstances, but not for the purpose of expressing an opinion on the effectiveness of the entity's internal control. Accordingly, we express no such opinion. An audit also includes evaluating the appropriateness of accounting policies used and the reasonableness of significant accounting estimates made by management, as well as evaluating the overall presentation of the financial statements.

We believe that the audit evidence we have obtained is sufficient and appropriate to provide a basis for our audit opinions.

#### **Opinions**

In our opinion, the financial statements referred to above present fairly, in all material respects, the respective financial position of the governmental activities, the business-type activities, each major fund, and the aggregate discretely presented component unit and remaining fund information of the County as of September 30, 2019, and the respective changes in financial position and, where applicable, cash flows thereof for the year then ended in accordance with accounting principles generally accepted in the United States of America.

#### **Emphasis of Matter - Adoption of New Accounting Pronouncement**

As described in Note 9 to the financial statements, the County adopted Government Accounting Standards Board (GASB) Statement No. 88, Certain Disclosures Related to Debt, Including Direct Borrowings and Direct Placements. Our opinions are not modified with respect to this matter.

#### **Other Matters**

#### Required Supplementary Information

Accounting principles generally accepted in the United States of America require that the management's discussion and analysis and the required supplementary information listed in the table of contents be presented to supplement the basic financial statements. Such information, although not a part of the basic financial statements, is required by the Governmental Accounting Standards Board who considers it to be an essential part of financial reporting for placing the basic financial statements in an appropriate operational, economic, or historical context. We have applied certain limited procedures to the required supplementary information in accordance with auditing standards generally accepted in the United States of America, which consisted of inquiries of management about the methods of preparing the information and comparing the information for consistency with management's responses to our inquiries, the basic financial statements, and other knowledge we obtained during our audit of the basic financial statements. We do not express an opinion or provide any assurance on the information because the limited procedures do not provide us with sufficient evidence to express an opinion or provide any assurance.

#### Other Information

Our audit was conducted for the purpose of forming opinions on the financial statements that collectively comprise the County's basic financial statements. The information listed in the table of contents as "supplementary information", including the Schedule of Expenditures of Federal Awards and State Financial Assistance, which is required by the audit requirements of Title 2 U.S. *Code of Federal Regulations* Part 200, *Uniform Administrative Requirements, Cost Principles, and Audit Requirements for Federal Awards* (Uniform Guidance), and Chapter 10.550, Rules of the Auditor General, is presented for purposes of additional analysis and is not a required part of the basic financial statements. The supplementary information is the responsibility of management and was derived from and relates directly to the underlying accounting and other records used to prepare the basic financial statements. The information has been subjected to the auditing procedures applied in the audit of the basic financial statements and certain additional procedures, including comparing and reconciling such information directly to the underlying accounting and other records used to prepare the basic financial statements or to the basic financial statements themselves, and other additional procedures in accordance with auditing standards generally accepted in the United States of America. In our opinion, the information is fairly stated in all material respects in relation to the basic financial statements as a whole.

#### Other Reporting Required by Government Auditing Standards

In accordance with *Government Auditing Standards*, we have also issued our report dated March 25, 2020 on our consideration of the County's internal control over financial reporting and on our tests of its compliance with certain provisions of laws, regulations, contracts, and grant agreements and other matters. The purpose of that report is to solely describe the scope of our testing of internal control over financial reporting and compliance and the results of that testing, and not to provide an opinion on the effectiveness of the County's internal control over financial reporting or on compliance. That report is an integral part of an audit performed in accordance with *Government Auditing Standards* in considering the County's internal control over financial reporting and compliance.

Palatka, Florida March 25, 2020

Can Rigge & Ingram, L.L.C.

This Page Intentionally Left Blank

# Management's Discussion & Analysis



#### **PUTNAM COUNTY, FLORIDA**

#### Management's Discussion and Analysis September 30, 2019

The County's discussion and analysis is designed to provide an objective and easy to read analysis of the County's financial activities for the fiscal year ended September 30, 2019. It is intended to provide a broad overview using a short-term and long-term analysis of the County's activities based on information in the financial report and fiscal policies that have been adopted by the Board of County Commissioners. Please read it in conjunction with the Letter of Transmittal and the County's financial statements. *All amounts, unless otherwise indicated, are expressed in thousands of dollars.* 

#### Financial Highlights

#### **Government-wide Statements**

- Putnam County's assets and deferred outflows of resources exceeded its liabilities and deferred inflows of resources at September 30, 2019 by \$170,853 (net position). Of this amount, (\$6,817) represents a deficit unrestricted net position.
- Total net position is comprised of the following:
  - (\$6,817) deficit unrestricted net position which is primarily due to the County's long-term liabilities and related deferrals for employees which totaled \$44,587 at September 30, 2019. This total is made up of the following: OPEB liability \$2,577, compensated absences liability \$2,258, net pension liability of \$51,577, and deferred inflows of resources of \$5,451, offset by deferred outflows of resources of (\$17,277).
  - 2) Net Investment in Capital Assets of \$161,113, includes property, equipment, intangibles and infrastructure, net of accumulated depreciation, and reduced for outstanding debt related to the purchase or construction of those capital assets, including retainages and amounts owed contractors for work completed through September 30, 2019.
  - Net position of \$16,558 is restricted by constraints imposed from outside of the County such as debt covenants, grantors, laws, or regulations.
- The County's total net position increased \$12,261 from the previous year with an increase of \$7,104 in governmental activities and an increase of \$5,157 from business activities.

#### **Fund Statements**

- At September 30, 2019, the County's governmental funds reported combined ending fund balances of \$35,717, an increase of \$6,118 over the prior fiscal year. A detail of the components of ending fund balance follow in the Financial Analysis section on governmental funds.
- Governmental fund assets were \$43,646 at year end which is mostly made up of cash and equivalents of \$34,727, net receivables of \$2,228 and \$4,721 balances due from other governments.
- Liabilities in the governmental funds totaled \$5,645 at year-end with most of the balance in accounts payable and accrued liabilities of \$1,714, retainage and capital related liabilities of \$1,188, and due to other funds of \$1,283.
- The governmental funds also have a \$2,284 balance of deferred inflows from receivables which are not available in the current period and therefore not recognized as revenue.
- Governmental Fund revenues increased \$6,440 or 8.3% from the prior year. Revenue categories which increased were Taxes, \$1,127; Intergovernmental Revenue, \$5,394; Fines and Forfeitures, \$105; and Miscellaneous, \$616. Revenue categories which decreased were Licenses and Permits, (\$176); Charges for Services, (\$548); and Special Assessments, (\$78).
- Governmental Fund expenditures increased \$4,857 or 6.7% from the prior year. Most of the increase is related to increased expenditures of \$5,239 in capital outlay, \$1,209 in public safety, \$337 in economic environment, and \$308 in physical environment. These increases are offset by decreased expenditures of (\$1,144) in debt service, (\$956) in transportation, and (\$179) in human services.
- The County's governmental funds had net transfers out of (\$1,309) for the year.
- The County's outstanding governmental long-term obligations increased by \$4,889. The change was due to the following: an increase in net pension liability of \$5,347 and \$152 in accrued compensated absences; offset by payments of outstanding principal in the amount of (\$528), and decrease in OPEB liability of (\$82).

#### Overview of the Financial Statements

This discussion and analysis is intended to serve as an introduction to Putnam County's Comprehensive Annual Financial Report (CAFR). The CAFR contains the Basic Financial Statements which include three components: Government-wide Financial Statements, Fund Financial Statements and Notes to the Financial Statements. The report also contains the Statistical Section, Compliance Section, and Other Supplementary Information.

#### **Government-wide Financial Statements**

The Government-wide Financial Statements are designed to provide readers with a broad overview of the County's finances, in a manner similar to a private-sector business. These statements include a **Statement of Net Position** and a **Statement of Activities**.

- The *Statement of Net Position* presents information on all of the County's assets, deferred outflows of resources, liabilities and deferred inflows, with the difference between sum of assets and deferred outflows of resources minus liabilities and deferred inflows reported as net position. Changes in net position over time may serve as a useful indicator of whether the financial position of the County is improving or deteriorating.
- The Statement of Activities presents information showing how the government's net position changed during the fiscal year. Changes in net position are reported as soon as the underlying economic transactions occur, regardless of when cash is received or paid. Therefore, some of the revenues or expenses reported in the Statement of Activities will have cash flows in future fiscal periods. For example, certain sales taxes are shown as revenues although cash receipts will occur early in the following fiscal year; an increase in unused vacation leave is recorded as an expense although related cash outflows will occur in the future. Furthermore, this statement demonstrates the degree to which the direct expenses of a given function or segment are offset by program revenues. Please refer to the Notes to the Financial Statements for further elaboration regarding direct expenses and program versus general revenues.

The Government-wide Financial Statements show a distinction between activities that are supported primarily by taxes and intergovernmental revenues (i.e., governmental activities) and activities that attempt to recover all or most of their costs through user fees and charges (i.e., business-type activities). The governmental activities of the County include general government, public safety, physical environment, transportation, economic environment, human services, court related activities, and culture and recreation. Business-type activities of the County are the Water and Wastewater Utility System, Port Authority and the Waste Management System.

#### **Fund Financial Statements**

A *fund* is a grouping of related accounts that is used to maintain control over resources that have been segregated for specific activities or objectives. The County uses fund accounting to ensure and demonstrate compliance with legal, legislative, contractual, and other finance-related provisions. The fund statements focus on the *major* funds of the County (i.e., the most significant funds, either quantitatively or qualitatively). All of the County's funds may be divided into three categories: *governmental*, *proprietary* and *fiduciary* funds.

#### Governmental funds

Governmental funds are used to account for essentially the same functions that are reported as governmental activities in the Government-wide Financial Statements. However, unlike the Government-wide Financial Statements, Governmental Fund Financial Statements focus on near-term inflows and outflows of spendable resources, as well as on balances of spendable resources available at the end of the fiscal year. Such information may be useful in evaluating a government's near-term financing requirements. Reconciliations of the differences between the Government-wide and the Fund Financial Statements are provided immediately after the Balance Sheet-Governmental Funds and the Statement of Revenues, Expenditures, and Changes in Fund Balances-Governmental Funds, respectively, in the Basic Financial Statements.

Governmental funds presented individually in the County's statements include three major funds: the General Fund, the Road Projects Fund, and the Better Place Plan Fund. Although there are numerous smaller governmental funds in the County, they have been presented in a total column labeled as *Other Governmental Funds*. Budget and actual comparison statements are also presented as *Required Supplementary Information* (RSI) for the General Fund and for each major special revenue fund with an annually adopted budget, if any. Combining statements for the County's non-major funds and budget and actual comparison schedules for any non-major funds or major capital project funds with annually appropriated budgets are presented in the *Supplemental Information* section of this report.

#### Proprietary funds

The Proprietary Fund Financial Statements may be found in the Basic Financial Statements. The County maintains two different types of proprietary funds. Enterprise funds are used to report in greater detail the same functions presented as business-type activities in the Government-wide Financial Statements. The County uses enterprise funds to account for its Water and Wastewater Utility System, Port Authority and its Waste Management System. In-depth information between water and wastewater services is provided in the Supplemental Information section. Internal Service Funds are an accounting device used to accumulate and allocate costs internally among the County's various functions. The County uses internal service funds to account for its Fleet Maintenance, Group Insurance Reserve and Risk Management Funds. These programs are included within governmental activities in the Government-wide Financial Statements because they predominantly benefit governmental rather than business-type functions. The internal service funds are combined into a single presentation in the Proprietary Fund Financial Statements. Individual fund data for the internal service funds are provided in the Supplemental Information section of the report.

#### Fiduciary funds

Fiduciary funds are used to account for resources held for the benefit of parties outside the government. Agency funds are the only type of fiduciary fund used by the County. The amounts in these fiduciary funds are not included in the Government-wide Financial Statements because the resources of these funds are not available to support the County's own programs. However, the Statement of Fiduciary Net Position in the Basic Financial Statements is provided for information on the fiduciary funds. In addition, the individual agency funds are presented in the Supplemental Information section of this report.

#### **Notes to the Financial Statements**

The notes provide additional information that is essential to a full understanding of the data provided in the Government-wide and Fund Financial Statements.

#### **Other Information**

Combining and individual statements and schedules referred to earlier, which present more detailed views of nonmajor funds, as well as individual fund budget and actual comparison schedules for the nonmajor funds and major capital project fund, are found in the *Supplemental Information* section of the Financial Statements.

#### **Government-wide Financial Analysis**

#### Net Position

As noted earlier, net position may serve over time as a useful indicator of a government's financial position. In the case of the County, assets and deferred outflows of resources exceeded liabilities and deferred inflows of resources by \$170,853 at the close of the fiscal year ended September 30, 2019. By far the largest portion of the County's net position, \$161,113 or 94.3%, reflects its investment in capital assets such as land, buildings, infrastructure, intangibles and equipment, less any related outstanding debt (including retainages and amounts owed to contractors for work completed through September 30, 2019) used to acquire those assets. The County uses these capital assets to provide services to its citizens. Consequently, these assets are *not available* for future spending. Although the County's investment in its capital assets is reported net of related debt and applicable obligations, it should be noted that the resources needed to repay this debt must be provided from other sources, since the capital assets themselves cannot be used to liquidate these liabilities. The payment of maintenance and debt service costs on those capital assets will require future government resources.

Putnam County Summary Statement of Net Position

	Governmental Activities			Business-type Activites					Tota	Percent Change		
_		2019		2018		2019		2018		2019	 2018	
Cash and Investments Other Current Assets Capital Assets, Net	\$	37,617 7,304 143,910	\$	32,423 5,868 136,973	\$	33,045 1,155 51,920	\$	24,366 4,809 51,894	\$	70,662 8,459 195,830	\$ 56,789 10,677 188,867	24.4% -20.8% 3.7%
Total Assets	_	188,831		175,264		86,120		81,069	_	274,951	 256,333	7.3%
Deferred Outflows of Resources		17,007		18,655		270		321		17,277	 18,976	-9.0%
Current Liabilities Long-Term Debt - Current Long-Term Debt - Non Current Total Liabilities		6,971 2,079 71,264 80,314		6,313 2,044 66,409 74,766		1,149 1,317 33,144 35,610		1,311 1,470 32,988 35,769		8,120 3,396 104,408 115,924	7,624 3,514 99,397 110,535	6.5% -3.4% 5.0% 4.9%
Deferred Inflows of Resources		5,347		6,079		104		103		5,451	 6,182	100.0%
Net Position: Net Investment in Capital Assets Restricted Unrestricted		124,845 16,558 (21,226)		118,198 16,925 (22,049)		36,267 - 14,409		35,521 - 9,997		161,112 16,558 (6,817)	153,719 16,925 (12,052)	4.8% -2.2% -43.4%
TOTAL NET POSITION	\$	120,177	\$	113,074	\$	50,676	\$	45,518	\$	170,853	\$ 158,592	7.7%

An additional portion of the County's net position, \$16,558, is restricted, meaning it is subject to constraints on how the funds may be used, such as by laws, grantors, debt covenants, regulations or capital projects. At the end of the current fiscal year, the County's unrestricted net position was a deficit (\$6,817) which is mostly caused by recording \$51,577 of net pension liability. See Financial Statement Note 13 for more information on the pension liability and related changes.

#### Change in Net Position

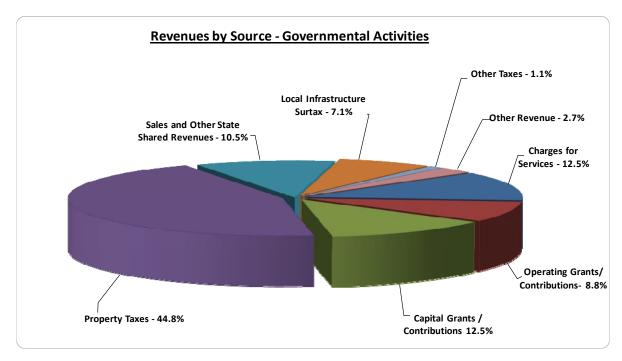
Governmental activities increased the County's net position by \$7,104. This increase resulted from the following: a \$6,118 increase in the fund balance total of Governmental Funds, capital asset acquisitions and disposals of \$15,652, the recognition of unavailable revenues of \$318, debt principal payments of \$528, and the recognition of \$189 expense for other postemployment benefit (OPEB) obligations; offset by the recognition of (\$8,703) of depreciation and amortization expense; and the recognition of (\$6,344) of pension expense; the recognition of (\$147) expense for compensated absences, the recognition of accrued interest expense of (\$7), and the inclusion of Internal Service Funds in governmental activities in the amount of (\$514).

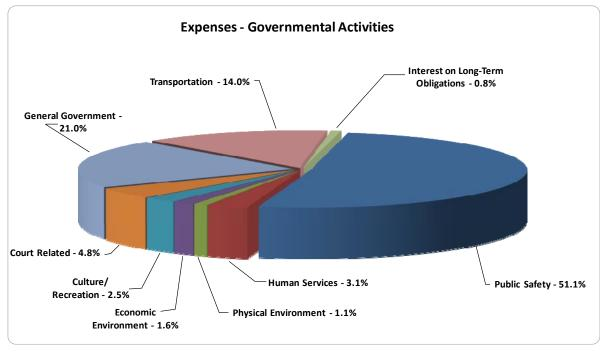
#### Putnam County, Florida Summary Statement of Activities

	Governmental				Busine		pe					Percent	
		Activ		2010			vities	2010			otal	2010	Change
D		2019		2018		2019		2018		2019		2018	
Revenues:													
Program revenues:	\$	10,692	\$	11,439	\$	13,558	\$	13,824	¢	24,250	\$	25,263	-4.0%
Charges for services	2	7,541	3	7,042	2	326	Þ	5,186	\$	24,250 7,867	3	25,263 12,228	-4.0% -35.7%
Operating grants and contributions Capital grants and contributions		10,655		5,906		1,270		1,710		11,925		7,616	-33.7% 56.6%
General revenues:		10,033		3,900		1,270		1,/10		11,923		7,010	30.070
Property taxes		38,278		37,433						38,278		37,433	2.3%
Sales tax and other state		30,270		37,433		-		-		30,270		37,433	2.370
shared revenues		8,952		8,593		-		-		8,952		8,593	4.2%
Local infrastructure surtax		6,101		6,005		-		-		6,101		6,005	1.6%
Other taxes		956		901		-		-		956		901	6.1%
Other revenue		2,263		1,578		709		315		2,972		1,893	57.0%
Total revenues		85,438		78,897		15,863		21,035		101,301			1.4%
Total revenues		83,438		/8,89/		13,803		21,033		101,301		99,932	1.470
Expenses:													
General Government		16,199		15,434		-		-		16,199		15,434	5.0%
Public Safety		39,496		34,668		-		-		39,496		34,668	13.9%
Physical Environment		817		430		-		-		817		430	90.0%
Transportation		10,855		11,061		-		-		10,855		11,061	-1.9%
Economic Environment		1,263		926		-		-		1,263		926	36.4%
Human Services		2,383		2,563		-		-		2,383		2,563	-7.0%
Culture/Recreation		1,955		1,935		-		-		1,955		1,935	1.0%
Court Related		3,724		3,462		-		-		3,724		3,462	7.6%
Interest on Long Term Obligations		578		611		-		-		578		611	-5.4%
Water and Wastewater		-		-		2,300		2,503		2,300		2,503	-8.1%
Solid Waste		-		-		8,472		12,259		8,472		12,259	-30.9%
Port Authority						160		170		160		170	-5.9%
Total Expenses		77,270		71,090		10,932		14,932		88,202		86,022	2.5%
Increase (Decrease) in Net Position													
Before Special Items and Transfers		8,168		7,807		4,931		6,103		13,099		13,910	
Special Items-Loss on Sale of Property		-		-		(837)		-		(837)		-	
Transfers		(1,064)		(1,089)		1,064		1,089					
Increase (Decrease) in net position		7,104		6,718		5,158		7,192		12,262		13,910	
Net Position - Beginning of Year		113,073		106,356		45,518		38,326		158,591		144,682	
Net Position - End of Year	\$	120,177	\$	113,074	\$	50,676	\$	45,518	\$	170,853	\$	158,592	7.7%

#### **Governmental Activities**

The County's governmental net position increased \$7,104 from the prior year's net position. The current year change in net position is discussed above.

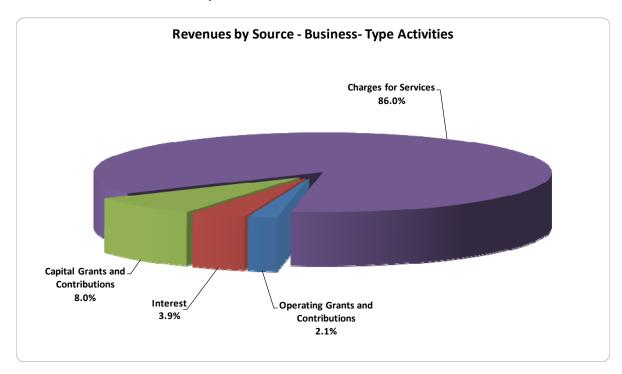




#### **Business-type Activities**

Although the net position related to business-type activities increased \$5,158 for fiscal year 2019, this increase is \$2,034 lower than the prior year. Key elements resulting in the change are as follows:

- Grant revenues in the Waste Management Fund decreased (\$4,860) from the prior year because FEMA reimbursements for two major hurricanes were already received. Grant revenues in the East Putnam Water Fund decreased (\$440) because the Pico Road wastewater line was completed.
- The Port Authority recorded a loss of (\$837) on the disposal of a magnet building and property.
- Decreases are offset by \$3,572 less contractual services in the Waste Management Fund due to significantly less debris removal costs from no hurricane damages and a \$142 reduction in closure and long-term care costs for the landfill.
- Decreases are also offset by an increase of \$389 in interest income.



#### Financial Analysis of the County's Funds

As mentioned earlier, the County uses fund accounting to ensure and demonstrate compliance with finance-related requirements.

#### Governmental funds

The focus of the County's governmental funds is to provide information on near-term inflows, outflows and balances of spendable resources. This difference in focus and purpose creates significant variances between the Governmental Fund Financial Statements and the Government-wide Financial Statements.

For the year ended September 30, 2019, the net increase in fund balances per the Governmental Funds Financial Statements totaled \$6,118 while the governmental activities column of the Government-wide Financial Statements reported an increase of \$7,104 in net position. A detailed reconciliation between these two amounts is provided on page 6 of the accompanying Financial Statements.

Unassigned fund balance may serve as a useful measure of a government's net resources available for spending at the end of the fiscal year. At September 30, 2019, the County's governmental funds reported combined ending fund balances of \$35,717. Of the total governmental fund balance, \$5,095 constitutes unassigned fund balance, which is available for spending within each particular fund. The remainder of the fund balance is made up of \$17,329 that is restricted (primarily \$6,306 for Better Place Plan, \$1,517 for Public Records Modernization, \$1,411 for Court Improvement, \$1,341 for Local Housing Assistance, \$1,273 for Tourist Development, \$1,093 for Road Projects, and \$1,063 for Fire Protection); \$545 is committed for the Sheriff's commissary; and \$12,748 is assigned (\$11,200 for subsequent year's expenditures and \$1,548 for road and bridge maintenance).

The following funds experienced the most significant changes in fund balance for the year: the General Fund increased \$6,980 mostly due to higher ad valorem taxes and an increase in intergovernmental revenue from FEMA reimbursements. The Road Projects Fund decreased (\$1,872) from transportation related capital expenditures, the E911 Fund decreased (\$678) from transfers to the General Fund, and the Fire Taxing Fund increased \$571 from less capital outlay expenditures.

#### **Proprietary Funds**

The proprietary funds that are enterprise fund type provide the same type of information found in the Government-wide Financial Statements, business type activities, but in more detail. Two of the proprietary enterprise funds, Waste Management and East Putnam Water, are major funds. At September 30, 2019, total net position increased \$5,158 over fiscal year 2018 to a total net position of \$50,676 at the end of the fiscal year. Unrestricted net position totaled \$14,409. Other factors concerning the finances of the proprietary enterprise funds were previously addressed in the discussion of the County's business-type activities.

#### **General Fund Budgetary Highlights**

The General Fund budget to actual schedule is presented as *Required Supplementary Information* on page 52 of the accompanying Financial Statements. Primary variances between original and final budgeted amounts for the year are composed of the following:

• Budgeted intergovernmental revenues were increased by \$361 to account for unanticipated grant revenues received. The majority of the grant revenues received were from FEMA related reimbursements for prior year hurricanes.

A comparison of actual revenues versus the final budget reflects that Intergovernmental Revenue was \$3,112 more than budgeted projection. This was primarily attributable to receipt of FEMA funds.

A review of actual expenditure results versus the final budget reveals that the actual expenditures for the General Fund were \$11,243 under final budget. This was primarily attributable to Reserve for Contingencies, Culture and Recreation, and Public Safety expenditures being \$6,300, \$2,232 and \$1,281 under budget, respectively. Along with conservative fiscal management, expenditures are under budget because capital purchases and other projects were not completed as expected.

#### **Capital Asset and Debt Administration**

#### Capital Assets (Net of Depreciation)

		Governmental Activities			Business-type Activities				Т.	Percent				
<del>-</del>	2019		2018				2019		2018		2019	tal	2018	Change
Land	\$ 21,312	\$	21,312	\$	5,866	\$	6,176	\$	27,178	\$	27,488	-1.1%		
Intangible Assets	225		263		-		-		225		263	-14.4%		
Buildings and Improvements	35,933		35,811		157		1,500		36,090		37,311	-3.3%		
Equipment	8,794		7,518		1,661		433		10,455		7,951	31.5%		
Infrastructure	77,283		70,563		-		-		77,283		70,563	9.5%		
Water and Sewer														
Distribution System	-		-		40,586		38,180		40,586		38,180	6.3%		
Landfill	-		-		3,113		3,389		3,113		3,389	-8.1%		
Construction in Progress	363		1,506		537		2,216		900		3,722	-75.8%		
Total Capital Assets, Net	\$ 143,910	\$	136,973	\$	51,920	\$	51,894	\$	195,830	\$	188,867	3.7%		

#### Capital Assets

The County's financial statements present capital assets in two groups: those assets subject to depreciation such as infrastructure, equipment, operational facilities, intangible assets, and those assets not subject to depreciation such as land and construction in progress. The County's investment in capital assets for its governmental and business-type activities as of September 30, 2019, totals \$195,830 (net of accumulated depreciation). This investment in capital assets includes land, buildings, building improvements, equipment, computer software, infrastructure (including roads and bridges), construction in progress, the Landfill, and the Water and Sewer Distribution System. Currently, infrastructure, buildings, improvements, and the water and sewer distribution system represent the largest components of capital assets.

Major capital asset events during the current fiscal year include the following:

- The County continued its program to resurface, widen and add paved roads and improve bridges during the year at a capitalized cost of \$11,053.
- A new fire station was built in East Palatka at a cost of \$1,273.
- Improvements were made to update the communication system at a total of \$1,908.
- Sanitation bought heavy equipment totaling \$1,410.
- The East Putnam Water Fund spent \$2,608 for the expansion of the waste-water system and \$983 for expansion of the water system.

Additional information on the County's Capital Assets may be found in Note 8 beginning on page 30 of the accompanying Financial Statements.

#### Long-term Obligations

County-wide, total long-term obligations increased \$4,892 from the prior year, mostly from an increase of \$5,374 in net pension liability and an increase of \$698 in landfill closure and long-term care costs. Increases are offset by payments on notes, capital leases, and bonds of (\$1,221.)

#### Putnam County, FL Long-Term Obligations

	Governmental Activities			Business-type Activities				To	Percent Change		
		2019		2018	 2019		2018		2019	2018	
Notes Payable	\$	89	\$	203	\$ 6,500	\$	7,033	\$	6,589	\$ 7,236	-8.9%
Revenue Bonds		17,248		17,494	8,731		8,892		25,979	26,386	-1.5%
Capital Lease Obligations		539		707	-		-		539	707	-23.8%
Landfill Closure and											
Post-Closure Costs		-		-	18,283		17,584		18,283	17,584	4.0%
Other Post Employment Benefits		2,500		2,582	77		93		2,577	2,675	-3.7%
Compensated Absences		2,209		2,057	49		63		2,258	2,120	6.5%
Net Pension Liability		50,757		45,410	820		793		51,577	46,203	11.6%
Total	\$	73,342	\$	68,453	\$ 34,460	\$	34,458	\$	107,802	\$ 102,911	4.8%

#### **Governmental Activities:**

- The County made the following principal payments during the year: notes payable \$114; revenue bonds \$246; and capital leases \$167.
- Governmental obligations for compensated absences increased \$152 or 7.4% to \$2,209.
- The net pension liability increased \$5,347 or 11.8% to \$50,757 at year-end.

#### **Business-type Activities:**

- The following principal payments were made during the year: notes payable \$533 and revenue bonds \$161.
- Accrued landfill closure and post-closure costs increased by \$907, but that increase was offset by a reduction of (\$209) from reduced long-term care cost estimates.
- The net pension liability increased \$28 or 3.5% to \$820 at year-end.

Additional information on the County's long-term obligations can be found in Note 9 beginning on page 32 of the accompanying Financial Statements.

#### **Economic Factors and Next Year's Budgets and Rates**

- The unemployment rate for the County for September 2019 was 4.4%. This represents a slight decrease from the previous year's average of 5.0%.
- During 2019, the taxable value of real property increased 3.52%, and the taxable value of personal property increased 15.24% over the 2018 fiscal year.
- Building permit activity revenues decreased approximately 22.8% from the prior year.
- The population increased slightly from 72,981 in 2018 to an estimated 73,268 in 2019.

During the current fiscal year, the unassigned fund balance in the General Fund increased \$2,984 or 141.4% over the prior year to \$5,095. The overall fund balance in the General Fund increased \$6,980 or 74.3% from the previous year to \$16,371. This was primarily from the increase of \$3,002 in intergovernmental revenue.

The ad valorem tax rate changed to 9.5946 mills for fiscal year 2019, down from 9.889 mills in the previous year.

#### **Requests for Information**

This financial report is designed to present users with a general overview of the County's finances and to demonstrate the County's accountability. If you have questions concerning any of the information provided in this report or need additional information, contact the Putnam County Clerk of Courts, Finance and Accounting, P.O. Box 758, Palatka, Florida 32178-0758. Additional financial information can be found on our website at <a href="http://www.putnam-fl.com/coc/">http://www.putnam-fl.com/coc/</a> and click on <a href="https://www.putnam-fl.com/coc/">Clerks in the Sunshine</a>.

## Basic Financial Statements



#### Putnam County, Florida Statement of Net Position September 30, 2019

Component

	P	rimary Governme	nt		nit
	-	, , , , , , , , , , , , , , , , , , ,	-		n County
	Governmental	Business-type			opment
	Activities	Activities	Total	Autl	hority
ASSETS	Ф 26 04F 602	Ф 04 04C 40C	¢ 64.700.000	ው	100 000
Cash and Equivalents Investments	\$ 36,945,602 671,710	\$ 24,846,436	\$ 61,792,038 671,710		192,033 114,898
Receivables	2,254,005	- 615,307	2,869,312		-
Due From Other Governments	4,840,332	539,493	5,379,825		_
Inventory	193,775	-	193,775		_
Other Assets	15,508	_	15,508		_
Restricted Cash and Equivalents	, -	3,058,945	3,058,945		-
Restricted Investments	-	5,139,523	5,139,523		-
Capital Assets:					
Non-Depreciable	21,675,917	6,402,955	28,078,872	•	473,853
Depreciable, Net	122,234,084	45,517,240	167,751,324		73,516
TOTAL ASSETS	188,830,933	86,119,899	274,950,832	:	854,300
DEFERRED OUTFLOWS OF RESOURCES					
Derivative Instruments-Interest Rate Swaps	704	-	704		-
OPEB .	293,900	9,100	303,000		
Pensions	16,712,919	261,128	16,974,047		-
TOTAL DEFERRED OUTFLOWS OF RESOURCES	17,007,523	270,228	17,277,751		-
LIABILITIES					
Accounts Payable and Accrued Liabilities	3,440,035	641,634	4,081,669		184
Retainage and Capital Related Liabilities	1,187,718	421,815	1,609,533		
Other Liabilities	2,343,523	85,605	2,429,128		-
Derivative Instruments-Interest Rate Swaps	704	-	704		-
Noncurrent Liabilities:					
Due Within One Year	2,078,522	1,316,758	3,395,280		-
Due in More Than One Year	71,263,971	33,144,003	104,407,974		
TOTAL LIABILITIES	80,314,473	35,609,815	115,924,288		184
DEFERRED INFLOWS OF RESOURCES					
OPEB	371,208	11,493	382,701		_
Pensions	4,975,639	92,925	5,068,564		_
TOTAL DEFERRED INFLOWS OF RESOURCES			5,451,265	-	
	5,346,847	104,418	5,451,205		<u> </u>
NET POSITION					
Net Investment In Capital Assets	124,845,430	36,267,181	161,112,611		547,369
Restricted For:	4 240 724		4 240 724		
Affordable Housing Assistance Court Functions and Courthouse	1,340,731	-	1,340,731		-
Improvements	887,301		887,301		
Law Enforcement and Other Public Safety	1,218,735	_	1,218,735		_
Road and Bridge Maintenance	556,200	-	556,200		_
Capital Projects	8,572,952	_	8,572,952		_
Public Records Modernization	1,516,900	-	1,516,900		-
Tourist Development	1,272,940	-	1,272,940		-
Debt Service	396,143	-	396,143		
Fishing Improvement	400,226	-	400,226		-
Water Utilities	271,478	-	271,478		-
Other Purposes	124,169	-	124,169		-
Unrestricted	(21,226,069)	14,408,713	(6,817,356)		306,747
TOTAL NET POSITION	\$ 120,177,136	\$ 50,675,894	\$ 170,853,030	\$	854,116

#### Putnam County, Florida Statement of Activities For the Year Ended September 30, 2019

					Net (Expe	nd Changes in Ne	t Position	
			Program Revenue	es	P	rimary Governme	nt	Component Unit
		Charges for	Operating Grants	Capital Grants	Governmental	Business-type		Putnam Co.
	Expenses	Services	& Contributions	& Contributions	Activities	Activities	Total	Develop. Auth.
Functions/Programs								
PRIMARY GOVERNMENT:								
GOVERNMENTAL ACTIVITIES:	<b>A</b> 40 400 055	<b>4</b> 0075 500	<b>*</b> 05.040	•	<b>*</b> (40.007.700)	•	<b>*</b> (40.007.700)	•
General Government Public Safety	\$ 16,198,955	\$ 3,075,520	\$ 25,643	\$ -	\$ (13,097,792)	\$ -	\$ (13,097,792)	\$ -
Physical Environment	39,495,684	5,134,699 247,013	1,399,876	1,765,070	(31,196,039)	-	(31,196,039)	-
Transportation	817,402 10,854,787	756,916	83,081 4,357,443	6,025,433	(487,308) 285,005	-	(487,308) 285,005	-
Economic Environment	1,262,937	54,716	377,005	2,626,037	1,794,821	-	1,794,821	_
Human Services	2,382,672	198,581	20,816	2,020,037	(2,163,275)	-	(2,163,275)	-
Culture and Recreation	1,955,247	85,112	164,955	238,160	(1,467,020)	_	(1,467,020)	_
Court Related	3,724,116	1,139,450	1,112,146	-	(1,472,520)	_	(1,472,520)	_
Interest on Long-Term Debt	578,253	-	-	_	(578,253)	_	(578,253)	_
TOTAL GOVERNMENTAL ACTIVITIES	77,270,053	10,692,007	7,540,965	10,654,700	(48,382,381)		(48,382,381)	
BUSINESS-TYPE ACTIVITIES:								
Water and Wastewater System	2,299,874	934,735	_	1,270,391	-	(94,748)	(94,748)	-
Solid Waste	8,472,023	12,500,191	325,959	-	-	4,354,127	4,354,127	-
Port Authority	159,855	123,014	-	-	-	(36,841)	(36,841)	-
TOTAL BUSINESS-TYPE ACTIVITIES	10,931,752	13,557,940	325,959	1,270,391		4,222,538	4,222,538	
TOTAL PRIMARY GOVERNMENT	\$ 88,201,805	\$ 24,249,947	\$ 7,866,924	\$ 11,925,091	(48,382,381)	4,222,538	(44,159,843)	-
COMPONENT UNIT:								
Putnam County Development Authority	\$ 26,636	\$ 30,105	\$ -	\$ -				3,469
	General Reven	ues:						
	Property Taxe				38,278,392	-	38,278,392	_
	Sales Taxes				3,340,475	-	3,340,475	-
	Unrestricted S	State Shared Reve	enues		5,611,601	-	5,611,601	-
	Local Infrastru	icture Surtax			6,100,849	-	6,100,849	-
	Tourist Devel				584,272	-	584,272	-
		ons Service Tax			371,816	-	371,816	-
	Investment Ea				727,632	619,950	1,347,582	1,490
	Miscellaneous	=			1,534,999	87,951	1,622,950	-
	•	oss on Sale of Pr	operty		-	(836,813)	(836,813)	-
	Transfers				(1,063,847)	1,063,847		
			SPECIAL ITEMS, 8	TRANSFERS	55,486,189	934,935	56,421,124	1,490
	CHANGE IN NE				7,103,808	5,157,473	12,261,281	4,959
		- BEGINNING OF	YEAR		113,073,328	45,518,421	158,591,749	849,157
	NET POSITION	- END OF YEAR			\$ 120,177,136	\$ 50,675,894	\$ 170,853,030	\$ 854,116

#### Putnam County, Florida Balance Sheet – Governmental Funds September 30, 2019

	General <u>Fund</u>	Road Projects <u>Fund</u>	Better Place Plan <u>Fund</u>	Other Governmental <u>Funds</u>	Total Governmental <u>Funds</u>
<u>ASSETS</u>					
Cash and Equivalents	\$16,084,523	\$ 531,345	\$ 6,284,103	\$ 11,827,200	\$ 34,727,171
Investments	-	-	-	671,710	671,710
Receivables, net	2,011,625	175,000	-	41,843	2,228,468
Due From Other Funds	1,175,000	-	-	107,547	1,282,547
Due From Other Governments	1,487,712	1,529,897	399,690	1,303,343	4,720,642
Other Assets	15,508				15,508
TOTAL ASSETS	20,774,368	2,236,242	6,683,793	13,951,643	43,646,046
LIABILITIES, DEFERRED OUTFLOWS, AND FUND BALANCES					
<u>LIABILITIES</u>					
Accounts Payable and Accrued					
Liabilites	1,248,562	19,095	3,076	443,192	1,713,925
Retainage and Capital					-
Related Liabilities	4,716	733,857	374,872	74,273	1,187,718
Due to Other Funds	107,547	390,000	-	785,000	1,282,547
Due to Other Governments	553,717	-	-	463,300	1,017,017
Customer Deposits	204,955			238,525	443,480
TOTAL LIABILITIES	2,119,497	1,142,952	377,948	2,004,290	5,644,687
DEFERRED INFLOWS OF RESOURCE	<u>S</u>				
Revenues - Unavailable	2,284,060	-	-	-	2,284,060
FUND BALANCES					
Restricted	75,799	1,093,290	6,305,845	9,854,219	17,329,153
Committed	-	-	-	545,188	545,188
Assigned	11,200,000	-	-	1,547,946	12,747,946
Unassigned	5,095,012				5,095,012
TOTAL FUND BALANCES	16,370,811	1,093,290	6,305,845	11,947,353	35,717,299
TOTAL LIABILITIES, DEFERRED INFLOWS OF RESOURCES					
AND FUND BALANCES	\$20,774,368	\$ 2,236,242	\$ 6,683,793	\$ 13,951,643	\$ 43,646,046

## Putnam County, Florida Reconciliation of the Balance Sheet to the Statement of Net PositionGovernmental Funds September 30, 2019

FUND BALANCES - TOTAL GOVERNMENTAL FUNDS		\$ 35,717,299
Amounts reported for governmental activities in the statement of net position are different because:		
Capital assets used in governmental activities are not current financial resources and therefore are not reported in the funds.  Capital Assets - Net		143,895,675
·		110,000,010
Certain receivables are not available in the current period and therefore are not recognized as revenues in the Governmental Funds		2,284,060
Interest on long-term debt is not recognized under the modified accrual basis of accounting until due, rather than as it accrues.  Accrued Interest on Long-term Debt		(296,689)
•		(===,===)
Long-term liabilities do not require the use of current financial resources and are not reported in the funds.  Long-Term Debt	(17,337,208) (539,645) (2,148,000) (2,467,146) 290,063 (366,361)	(00 -00 00-)
A Net Pension liability is recorded when the plan's fiduciary net position		(22,568,297)
is not sufficient for payment of those benefits. Additionally, deferred outflows and deferred inflows related to pensions are reported.		
Net Pension Liability  Deferred outflows related to pensions  Deferred inflows related to pensions	(50,427,720) 16,608,152 (4,938,357)	(38,757,925)
Internal service funds are used by management to charge the costs of fleet maintenance and insurance activities to individual funds. The assets and liabilities of the internal service funds are included in governmental activities in the statement of net position because they primarily serve governmental activities of the county.		
Internal Service Funds		(96,987)
Net Position of Governmental Activities		\$ 120,177,136

## Putnam County, Florida Statement of Revenues, Expenditures, and Changes in Fund Balances – Governmental Funds For the Year Ended September 30, 2019

REVENUES	General <u>Fund</u>	Road Projects <u>Fund</u>	Better Place Plan <u>Fund</u>	Other Governmental <u>Funds</u>	Total Governmental <u>Funds</u>
Taxes	\$ 35,143,764	\$ 1,234,678	\$ 6,100,849	\$ 6,307,451	\$ 48,786,742
Licenses and Permits	670,716	ψ 1,204,070 -	φ 0,100,040	50,460	721,176
Intergovernmental	12,666,381	4,760,975	_	6,454,315	23,881,671
Charges for Services	5,999,678	-	_	1,522,593	7,522,271
Fines and Forfeitures	77,730	-	_	459,341	537,071
Special Assessments	-	-	-	512,168	512,168
Miscellaneous	791,194	408,789	131,196	1,039,566	2,370,745
TOTAL REVENUES	55,349,463	6,404,442	6,232,045	16,345,894	84,331,844
EXPENDITURES  Current:					
General Government	13,412,033	-	-	49,610	13,461,643
Public Safety	28,520,559	-	-	4,384,318	32,904,877
Physical Environment	536,372	_	_	135,315	671,687
Transportation	47,105	-	-	5,251,580	5,298,685
Economic Environment	398,056	-	-	861,111	1,259,167
Human Services	2,372,310	-	-	-	2,372,310
Culture and Recreation	1,676,174	-	-	165,096	1,841,270
Court Related	1,263,448	-	-	2,130,266	3,393,714
Capital Outlay	-	8,459,512	4,148,340	1,981,341	14,589,193
Debt Service:					
Principal Retirement	45,392	-	-	482,252	527,644
Interest and Fiscal Charges	15,434			569,537	584,971
TOTAL EXPENDITURES	48,286,883	8,459,512	4,148,340	16,010,426	76,905,161
EXCESS (DEFICIENCY) OF REVENUES OVER EXPENDITURES	7,062,580	(2,055,070)	2,083,705	335,468	7,426,683
OTHER FINANCING SOURCES/(USES)					
Transfers In	820,091	303,999	120,434	1,700,015	2,944,539
Transfers Out	(902,253)	(120,434)	(2,209,731)	(1,020,780)	(4,253,198)
TOTAL OTHER FINANCING SOURCES (USES)	(82,162)	183,565	(2,089,297)	679,235	(1,308,659)
NET CHANGE IN FUND BALANCES	6,980,418	(1,871,505)	(5,592)	1,014,703	6,118,024
	3,550,110	(1,511,555)	(0,002)	.,5,. 00	5, . 15,524
FUND BALANCES - BEGINNING OF YEAR	9,390,393	2,964,795	6,311,437	10,932,650	29,599,275
FUND BALANCES - END OF YEAR	\$ 16,370,811	\$ 1,093,290	\$ 6,305,845	\$ 11,947,353	\$ 35,717,299

#### Putnam County, Florida Reconciliation of the Statement of Revenues, Expenditures and Changes in Fund Balances to the Statement of Activities – Governmental Funds For the Year Ended September 30, 2019

NET CHANGE IN FUND BALANCES - TOTAL GOVERNMENTAL FUNDS		\$ 6,118,024
Amounts reported for governmental activities in the statement of activities are different because:		
Governmental funds report capital outlays as expenditures. However, in the statement of activities the cost of those assets is allocated over their useful lives and reported as depreciation expense.		
Capital assets acquired by use of financial resources  Current year depreciation and amortization  Difference	15,735,961 (8,702,981)	7,032,980
Certain items reported in the Statement of Activities are not considered available current financial resources and therefore are not reported as		
revenues in the Governmental Funds		318,567
In the statement of activities, only the gain or loss on the disposal of capital assets is reported. However, in the governmental funds, the change in net position differs from the change in fund balance by the net book value of the assets disposed.		
Loss on disposal of capital assets		(83,911)
Repayment of debt principal is an expenditure in governmental funds, but the repayment results in a reduction of long-term liabilities in the statement of net position.		
Debt Principal Payments		527,643
Some expenses reported in the statement of activities do not require the use of current financial resources and therefore are not reported as expenditures in governmental funds.		
Compensated Absences OPEB Obligations	(147,400) 188,953	
Accrued Interest Payable Total	6,718	48,271
Pension expense is recorded in the statement of activities for changes in the County's proportionate share of the Florida Retirement System collective		
pension expense. Also included in pension expense are amounts required to be amortized in accordance with GASB Statement No. 68		(6,343,939)
Internal service funds are used to charge the cost of certain activities to individual funds. The net revenue (expense) is reported with governmental activities		 (513,827)
CHANGE IN NET POSITION OF GOVERNMENTAL ACTIVITIES		\$ 7,103,808

## Putnam County, Florida Statement of Net Position – Proprietary Funds September 30, 2019

	Business-type Activities - Enterprise Funds				Governmental Activities
	Waste Management Fund	East Putnam Water Fund	Non-Major Proprietary Fund (Port Authority)	Total Enterprise <u>Funds</u>	Internal Service <u>Funds</u>
<u>ASSETS</u>					
CURRENT ASSETS:	<b>.</b> 00 407 000	Φ 507.070	<b>4.044.00</b> 5	<b>.</b> 04 040 400	Φ 0.040.404
Cash and Equivalents Receivables, net	\$ 22,407,393 454,933	\$ 597,378 156,798	\$ 1,841,665 3,576	\$ 24,846,436 615,307	\$ 2,218,431 25,537
Due From Other Governments Inventory	293,706	245,787	-	539,493	119,690 193,775
TOTAL CURRENT ASSETS	23,156,032	999,963	1,845,241	26,001,236	2,557,433
NONCURRENT ASSETS: Restricted Cash and Equivalents	2,167,305	891,640		3,058,945	
Restricted Investments	5,139,523	-	-	5,139,523	- -
Capital Assets, Net	8,499,859	41,186,483	2,233,853	51,920,195	14,326
TOTAL NONCURRENT ASSETS	15,806,687	42,078,123	2,233,853	60,118,663	14,326
TOTAL ASSETS	38,962,719	43,078,086	4,079,094	86,119,899	2,571,759
DEFERRED OUTFLOWS OF RESOURCES					
OPEB	6,746	2,354	-	9,100	3,837
Pensions	219,075	42,053	<u> </u>	261,128	104,767
TOTAL DEFERRED OUTFLOWS	225,821	44,407	-	270,228	108,604
<u>LIABILITIES</u> CURRENT LIABILITIES:					
Accounts Payable and Accrued Liabilities	462,951	176,478	2,205	641,634	1,429,421
Retainage and Capital Related Liabilities	-	421,815	-	421,815	-
Estimated Liability for Self-Insured Losses	-	-	-	-	383,026
Deposits Current Portion of Long-Term Obligations	11,540 590,221	73,040 726,537	1,025 -	85,605 1,316,758	- 33,981
TOTAL CURRENT LIABILITIES	1,064,712	1,397,870	3,230	2,465,812	1,846,428
NONCURRENT LIABILITIES	18,463,209	14,680,794	_	33,144,003	888,793
TOTAL LIABILITIES	19,527,921	16,078,664	3,230	35,609,815	2,735,221
DEFERRED INFLOWS OF RESOURCES OPEB	8,520	2,973	<u>-</u>	11,493	4,847
Pensions	77,960	14,965	-	92,925	37,282
TOTAL DEFERRED INFLOWS	86,480	17,938	-	104,418	42,129
NET POSITION					
Net Investment in Capital Assets	8,499,859	25,533,469	2,233,853	36,267,181	14,326
Unrestricted	11,074,280	1,492,422	1,842,011	14,408,713	(111,313)
TOTAL NET POSITION	\$ 19,574,139	\$ 27,025,891	\$ 4,075,864	\$ 50,675,894	\$ (96,987)

## Putnam County, Florida Statement of Revenues, Expenses and Changes in Fund Net Position – Proprietary Funds For the Year Ended September 30, 2019

	Pucir	oos typo Activiti	ties - Enterprise Fu	inde	Governmental <u>Activities</u>
	Waste	East	Non-Major	Total	Internal
	Management	Putnam	Proprietary Fund	Enterprise	Service
	<u>Fund</u>	Water Fund	(Port Authority)	<u>Funds</u>	<u>Funds</u>
OPERATING REVENUES					
User Fees and Assessments	\$12,500,191	\$ 934,735	\$ 123,014	\$13,557,940	\$ 8,745,541
Miscellaneous	57,346	21,048	9,557	87,951	107,389
TOTAL OPERATING REVENUES	12,557,537	955,783	132,571	13,645,891	8,852,930
OPERATING EXPENSES					
Personal Services	831,345	199,474	-	1,030,819	501,520
Insurance	-	-	-	-	6,622,293
Claims Expense	-	-	-	-	1,529,967
Contractual Services	5,510,086	5,786	8,577	5,524,449	492,736
Repairs and Maintenance	242,392	104,140	29,223	375,755	25,148
Other Operating Expenses	585,438	261,943	67,879	915,260	428,209
Depreciation	604,431	1,221,473	54,176	1,880,080	11,696
Closure and Long-Term Care Costs	698,331		<u> </u>	698,331	
TOTAL OPERATING EXPENSES	8,472,023	1,792,816	159,855	10,424,694	9,611,569
OPERATING INCOME (LOSS)	4,085,514	(837,033)	(27,284)	3,221,197	(758,639)
NON OPERATING REVENUES (EXPENSES)					
Interest Revenue	579,244	14,237	26,469	619,950	-
Grants	325,959	-	-	325,959	-
Interest Expense		(507,058)		(507,058)	
TOTAL NONOPERATING REVENUES/					
(EXPENSES)	905,203	(492,821)	26,469	438,851	
INCOME (LOSS) BEFORE SPECIAL ITEMS, CAPITAL GRANTS &					
CONTRIBUTIONS, AND TRANSFERS	4,990,717	(1,329,854)	(815)	3,660,048	(758,639)
Special Items - Sale of Property	-	-	(836,813)	(836,813)	-
Capital Grants & Contributions	-	1,270,391	-	1,270,391	-
Transfers In	-	1,131,022	-	1,131,022	246,698
Transfers Out	(63,333)		(3,842)	(67,175)	(1,886)
TOTAL INCOME (LOSS) FROM SPECIAL ITEMS, CAPITAL GRANTS &					
CONTRIBUTIONS, AND TRANSFERS	(63,333)	2,401,413	(840,655)	1,497,425	244,812
CHANGE IN NET POSITION	4,927,384	1,071,559	(841,470)	5,157,473	(513,827)
NET POSITION, Beginning of Year	14,646,755	25,954,332	4,917,334	45,518,421	416,840
NET POSITION, End of Year	\$19,574,139	\$ 27,025,891	\$ 4,075,864	\$50,675,894	\$ (96,987)

## Putnam County, Florida Statement of Cash Flows – Proprietary Funds For the Year Ended September 30, 2019

				Governmental	
	Waste Management Fund	East Putnam Water Fund	ies - Enterprise Fu Non-Major Proprietary Fund (Port Authority)	Total Enterprise Funds	Activities Internal Service Funds
CASH FLOWS FROM OPERATING					
<u>ACTIVITIES</u>					
Receipts From Customers	\$12,206,570	\$ 908,563	\$ 134,608	\$13,249,741	\$ 8,865,293
Payments to Suppliers	(6,433,031)	(382,575)	(108,487)	(6,924,093)	(8,253,597)
Payments to Employees	(775,109)	(200,816)	·	(975,925)	(471,510)
NET CASH PROVIDED (USED) BY					
OPERATING ACTIVITIES	4,998,430	325,172	26,121	5,349,723	140,186
CASH FLOWS FROM NONCAPITAL					
FINANCING ACTIVITIES					
Transfers In	- (00,000)	97,810	- (0.040)	97,810	246,698
Transfers Out	(63,333)	-	(3,842)	(67,175)	(1,886)
Grants	3,795,922		<u> </u>	3,795,922	
NET CASH PROVIDED (USED) BY					
NONCAPITAL FINANCING ACTIVITIES	3,732,589	97,810	(3,842)	3,826,557	244,812
CASH FLOWS FROM CAPITAL AND RELATED FINANCING ACTIVITIES					
Principal Paid on Debt	-	(693,859)	-	(693,859)	-
Interest Paid on Debt	-	(513,793)	-	(513,793)	-
Proceeds From Sale of Property	-	-	750,000	750,000	-
Grants	-	1,826,494	-	1,826,494	-
Transfers In-Capital & Debt Service	-	1,033,212	-	1,033,212	-
Acquisitions of Capital Assets	(1,575,934)	(1,943,284)	·	(3,519,218)	
NET CASH PROVIDED (USED) BY CAPITAL					
AND RELATED FINANCING ACTIVITIES	(1,575,934)	(291,230)	750,000	(1,117,164)	
CASH FLOWS FROM INVESTING ACTIVITIES					
Purchase of Investments	(897,022)	_	_	(897,022)	_
Interest on Investments	579,244	14,237	26,469	619,950	_
		,			
NET CASH PROVIDED (USED) BY					
INVESTING ACTIVITIES	(317,778)	14,237	26,469	(277,072)	
NET INCREASE (DECREASE) IN CASH AND EQUIVALENTS	6,837,307	145,989	798,748	7,782,044	384,998
CASH AND EQUIVALENTS - BEGINNING OF YEAR	17,737,391	1,343,029	1,042,917	20,123,337	1,833,433
CASH AND EQUIVALENTS - END OF YEAR	\$24,574,698	\$ 1,489,018	\$1,841,665	\$27,905,381	\$ 2,218,431

(continued)

## Putnam County, Florida Statement of Cash Flows – Proprietary Funds For the Year Ended September 30, 2019

	Pusi	naca tima Activii	tica Entarprica Eu	ndo	Governmental	
	Waste	East	ties - Enterprise Fu Non-Major	Total	<u>Activities</u> Internal	
	Management <u>Fund</u>	Putnam Water Fund	Proprietary Fund (Port Authority)	Enterprise <u>Funds</u>	Service <u>Funds</u>	
RECONCILIATION OF OPERATING INCOME (LOSS) TO NET CASH PROVIDED (USED) BY OPERATING ACTIVITIES:						
OPERATING INCOME (LOSS)  Adjustments to reconcile operating income (loss) to net cash provided (used) by operating activities:	\$ 4,085,514	\$ (837,033)	\$ (27,284)	\$ 3,221,197	\$ (758,639)	
Depreciation	604,431	1,221,473	54,176	1,880,080	11,696	
Change In:						
Due From Other Governments	(5,918)	-	-	(5,918)	35,268	
Inventory	-	-	-	-	25,088	
Deferred Outflows	36,255	(1,189,469)	-	(1,153,214)	19,859	
Other Assets	-	-	-	-	2,632	
Accounts Payable and Accrued						
Liabilities	(91,513)	(9,910)	(2,808)	(104,231)	711,375	
Estimated Liability for Self						
Insured Losses	-	-	-	-	110,279	
Customer Deposits	(733)	(14,234)	(9,900)	(24,867)	-	
Compensated Absences	(15,000)	1,000	-	(14,000)	5,000	
OPEB Liability	(12,406)	(3,243)		(15,649)	(9,230)	
Net Pension Liability	40,584	(12,874)	-	27,710	11,668	
Deferred Inflows	3,201	(1,284)	-	1,917	727	
Accrued Landfill and Post-		,				
Closure Costs	698,331	-	-	698,331	-	
Asset Retirement Obligation	<u> </u>	1,203,732	<u> </u>	1,203,732		
NET CASH PROVIDED (USED)						
BY OPERATING ACTIVITIES	\$ 4,998,430	\$ 325,172	\$ 26,121	\$ 5,349,723	\$ 140,186	

(concluded)

#### Putnam County, Florida Statement of Fiduciary Net Position September 30, 2019

ACCETC	Agency <u>Funds</u>
ASSETS Cash and Equivalents Receivables	\$ 3,009,069 211,215
TOTAL ASSETS	\$ 3,220,284
<u>LIABILITIES</u> Assets Held for Others	\$ 3,220,284

#### Putnam County, Florida Notes to Financial Statements September 30, 2019

1.	SUI	MMARY OF SIGNIFICANT ACCOUNTING POLICIES	
	A.	Reporting Entity	14
	В.	Future Accounting Changes	15
	C.	Government-wide and Fund Financial Statements	15
	D.	Measurement Focus, Basis of Accounting, and Financial Statement Presentation	16
	E.	Assets, Liabilities and Net Position or Equity	18
		Cash and Investments	18
		Statement of Cash Flows	19
		Accounts Receivable	19
		Due To/From Other Funds	19
		Restricted Assets	19
		Inventories	19
		Long Term Receivables	20
		Capital Assets	20
		Capitalization of Interest	21
		Unearned Revenues	21
		Compensated Absences	21
	F.	Management Estimates and Assumptions	22
	G.	Deferred Inflows and Outflows	22
	H.	Pensions	22
	I.	OPEB	22
	J.	Fund Balance	23
2.	DEF	ERRED COMPENSATION PLAN	24
3.	PRO	PERTY TAXES	24
4.	DEP	OSITS AND INVESTMENTS	25
5.	ACC	OUNTS RECEIVABLE	28
<b>3</b> .	INTE	RFUND RECEIVABLES, PAYABLES, AND TRANSFERS	28
7.	OPE	RATING LEASES	29
3.	CAP	ITAL ASSET ACTIVITY	30
9.	LON	G-TERM OBLIGATIONS	32
10.	CON	DUIT DEBT	37
11.	ACC	RUED LANDFILL CLOSURE AND LONG-TERM CARE COSTS	37
12.	STA	TE OF FLORIDA PENSION PLANS	38
13.	OTH	ER POST-EMPLOYMENT BENEFITS	43
14.	RISK	( MANAGEMENT	48

#### Putnam County, Florida Notes to Financial Statements September 30, 2019

15.	COMMITMENTS AND CONTINGENCIES	49
16.	NET POSITION RESTRICTED BY ENABLING LEGISLATION	49
17.	SPECIAL ITEMS	49
18.	DEFICIT BALANCES - INDIVIDUAL FUNDS	49
19.	FUND BALANCE CLASSIFICATIONS	49
20.	SUBSEQUENT EVENTS	51

The financial statements of Putnam County, Florida have been prepared in conformity with accounting principles generally accepted in the United States (GAAP) as applied to government units in accordance with the Governmental Accounting Standards Board (GASB). The GASB is the accepted standard-setting body for establishing governmental accounting and financial reporting principles. The following notes to the financial statements are an integral part of the County's Basic Financial Statements.

### NOTE 1 – <u>SUMMARY OF SIGNIFICANT ACCOUNTING POLICIES</u>

The accounting policies of Putnam County, Florida (the County), conform to generally accepted accounting principles as applicable to governments. The following is a summary of the more significant policies:

### A. Reporting Entity

The County is a non-charter, general purpose local government established under the legal authority of the Constitution of the State of Florida. It is composed of an elected Board of County Commissioners and elected Constitutional Officers, who are governed by State statutes and regulations. The Commissioners appoint a county administrator whose duties include the administration of directives and policies of the Commissioners and who has responsibility for the operation of all business centers and the provision of services under the purview of the Commissioners.

The Board of County Commissioners and the offices of the Clerk of the Circuit Court, Sheriff, Tax Collector, Property Appraiser, and Supervisor of Elections are operated as separate County agencies in accordance with applicable provisions of Florida Statutes. The office of the Tax Collector operates on a fee system, whereby the officer retains fees, commissions, and other revenues to pay all operating expenditures, including statutory compensation. Any excess income is remitted to the Board of County Commissioners and other County taxing authorities at the end of the fiscal year. The offices of the Sheriff, Property Appraiser, and Supervisor of Elections operate on a budget system, whereby County-appropriated funds are received from the Board of County Commissioners, and any unexpended appropriations are required to be returned to the Board of County Commissioners at the end of the fiscal year. The Clerk's duties as Clerk to the Board and Chief Financial Officer for the County are budgeted functions, funded by the Board. The Clerk's duties as Clerk of the Circuit and County Courts are funded by appropriations from the Florida Clerks of Court Operations Corporation.

The accompanying financial statements present the County as a primary government, and its component units, entities for which the County is considered to be financially accountable. Blended component units, although legally separate entities, are, in substance, part of the County's operations and, accordingly, data from these units are combined with data of the County. The discretely presented component unit, on the other hand, is reported in a separate column in the government-wide financial statements to emphasize it is legally separate from the County. Each blended and discretely presented component unit has a September 30 year end.

Blended Component Units – The Putnam County Port Authority, a dependent special district created by Chapter 67-1961, Laws of Florida, to carry out the operations of the County's barge port, is a blended component unit of the primary government. The Putnam County Solid Waste District, a dependent special district, is also a blended component unit of the primary government and was created by Ordinance 87-9 of the County to provide waste disposal services.

### NOTE 1 – SUMMARY OF SIGNIFICANT ACCOUNTING POLICIES

The Putnam County Board of County Commissioners serves as the governing board of the Port Authority and makes up the majority of the Board of the Solid Waste District. County management maintains operational responsibility for both entities. Additionally, the County is legally obligated to provide resources in case the component units experience deficiencies in debt service payments and resources are not available from any other remedies. These component units are presented as Enterprise Funds. Separate financial statements are not prepared.

Discretely Presented Component Unit – The Putnam County Development Authority is an independent special district created by Chapter 61-2727 as amended by Chapter 69-1523, Laws of Florida, for the purpose of promoting economic growth and development in all areas of the County. The governing Board of the Authority has nine members, of which three are appointed by the County's Board of County Commissioners. The Authority cannot issue bonded debt without the substantive approval of the Board of County Commissioners and, accordingly, the Authority is considered to be fiscally dependent on the Board of County Commissioners. The Authority is included as an Enterprise Fund because if excluded the County's financial statements would be misleading. The separately issued financial statements for the Authority are available at the Authority's office at 1100 Reid Street, Palatka, FL 32177 or on their website at (www.putnamcountydevelopmentauthority.com).

Related Organization – The Putnam County Fair Authority, Inc. is a not-for-profit corporation created under Chapter 616, Florida Statutes. The Authority is considered a related organization because a majority of its Board of Directors are appointed by the Putnam County Board of County Commissioners. The County is not financially accountable for the Authority and, accordingly, the Authority is not included in the accompanying financial statements.

Joint Ventures – The County did not participate in any joint ventures during fiscal year 2018-2019.

### B. <u>Future Accounting Changes</u>

The Governmental Accounting Standards Board has issued statements that will become effective in 2020. The statements address:

- Fiduciary Activities and
- Majority Equity Interests

The County is currently evaluating the effects that these statements will have on its financial statements for the year ended September 30, 2020.

#### C. Government-wide and Fund Financial Statements

The government-wide financial statements (the Statement of Net Position and the Statement of Activities) concentrate on the County as a whole, except for its fiduciary activities, and do not emphasize fund types but rather a governmental or a business-type classification, which are presented in separate columns. The governmental activities and business-type activities comprise the primary government and are reported separately from the component unit for which the County is accountable.

### NOTE 1 – SUMMARY OF SIGNIFICANT ACCOUNTING POLICIES

General governmental and intergovernmental revenues support the governmental activities, whereas the business-type activities are primarily supported by user fees and charges for services.

The statement of activities reflects the direct expenses of a given function or segment, which are offset by program revenues. Program revenues are defined as charges for services, operating grants and contributions, and capital grants and contributions directly associated with a given function. Taxes and other items not properly included among program revenues are reported as general revenues.

The County's major funds are presented in separate columns on the governmental fund financial statements and the proprietary fund financial statements. The definition of a major fund is one that meets certain criteria set forth in GASB 34. The funds that do not meet the criteria of a major fund are considered non-major funds and are combined into a single column on the fund financial statements. Non-major governmental funds are comprised of special revenue, debt service and capital projects funds.

The effect of interfund activity has been removed from the government-wide financial statements. However, the interfund services between functions are not eliminated. The internal service activity has been eliminated except for the outside activity and is combined with the governmental activity on the government-wide financial statements. Internal service activity is reported in full on the proprietary fund financial statements. The internal service funds are combined and thus reported in a single summary column on the proprietary fund financial statements.

### D. <u>Measurement Focus, Basis of Accounting, and Financial Statement Presentation</u>

The accounts of the County are organized on the basis of funds, each of which is considered a separate accounting entity. The operations of each fund are accounted for with a separate set of self-balancing accounts that comprise its assets, deferred outflows, liabilities, deferred inflows, fund balance or net position, revenues, and expenditures or expenses, as appropriate. Government resources are allocated to, and accounted for in, individual funds based upon the purposes for which they are to be spent and the means by which spending activities are controlled.

The accounting and financial reporting treatment is determined by the applicable measurement focus and the basis of accounting. The basis of accounting refers to when revenues and expenditures, or expenses, are recognized in the accounts and reported in the financial statements. The basis of accounting relates to the timing of the measurements made, regardless of the measurement focus applied. Measurement focus indicates the type of resources being measured such as current financial resources (current assets less current liabilities) or economic resources (all assets and liabilities).

The government-wide financial statements, the proprietary fund financial statements and the fiduciary fund financial statements are prepared on a full accrual basis using the economic resources measurement focus. Revenues are recorded in the period in which they are earned and measurable and expenses are recorded in the period in which the related liability is incurred, regardless of the timing of the related cash flows.

### NOTE 1 – SUMMARY OF SIGNIFICANT ACCOUNTING POLICIES

Property taxes are recognized in the year for which they are levied. Grants and similar items are recognized as revenues as soon as all of the eligibility requirements imposed by the provider have been met.

Proprietary funds record both operating and non-operating revenues and expenses. The principal operating revenues are those that are obtained from the operations of the proprietary fund and include user fees, special assessments, and rental fees. Non-operating revenues are not related to the operations of the proprietary fund and include taxes, interest earnings and grants. Operating expenses represent the cost of operations, which includes depreciation. Non-operating expenses are not related to operations, such as interest expense.

Governmental fund financial statements are prepared on the modified accrual basis using the current financial resources measurement focus. Under the modified accrual basis, revenues are recognized when they become measurable and available as net current assets. For this purpose, the County considers all revenues available if they are collected within sixty days after year-end. Primary revenues, such as property taxes, special assessments, intergovernmental revenues, charges for services, sales and franchise taxes, rents and interest are treated as susceptible to accrual under the modified accrual basis and have been recognized as revenues. Expenditures reported in governmental fund financial statements are generally recognized under the modified accrual basis of accounting when the related fund liability is incurred. An exception to this general rule includes principal and interest on general long-term debt, which is recognized when due.

The County reports the following major funds in the governmental fund financial statements:

<u>General Fund</u> – The General Fund is the general operating fund of the County. It is used to account for and report all financial resources not accounted for and reported in another fund. The General Fund is subdivided into the following categories: Board of County Commissioners (BOCC), Sheriff, Tax Collector, Property Appraiser, Supervisor of Elections, and Clerk of the Circuit Court.

<u>Road Projects Fund</u> – The Road Projects Fund is used to account for resources to be used in developing and enhancing the County's Road System.

<u>Better Place Plan Fund</u> – The Better Place Fund is used to account for revenues received from a one-cent discretionary surtax imposed to finance certain capital projects.

The County reports the following major funds in the proprietary fund financial statements:

<u>Waste Management Fund</u> – The County's Waste Management Fund is used to account for the fees charged for providing solid waste collection and disposal services to the general public on a user fee basis, and to account for special assessments levied to County residents for mandatory solid waste collection.

<u>East Putnam Water Fund</u> – The East Putnam Water Fund is used to account for the collection and use of fees established to provide a water and wastewater system to residents in that region of the County.

### NOTE 1 – <u>SUMMARY OF SIGNIFICANT ACCOUNTING POLICIES</u>

The County reports the following other fund types:

<u>Internal Service Funds</u> – The Internal Service Funds are used to account for the financing of goods or services provided by one department to other departments on a cost-reimbursement basis (i.e., risk management, liability insurance, and fleet maintenance).

Agency Funds – The Agency Funds are used to account for assets held by the County in a trustee capacity or as an agent for individuals, private organizations, or other governments. Agency Funds are custodial in nature (assets equal liabilities) and do not involve measurement of results of operations. The Clerk of the Circuit Court maintains agency funds to account for assets held for others under court order; the Sheriff's agency fund accounts for assets held for use by inmates while incarcerated, and on behalf of other agencies and individuals; the Tax Collector maintains an agency fund to account for taxes received but not distributed and for funds not yet distributed to the state from the sale of vehicle and other licenses and permits.

### E. Assets, Liabilities and Net Position or Equity

### Cash and Investments

For accounting and investment purposes, the County maintains a cash and investment pool that is available for use by all funds except those whose cash and investments must be segregated due to legal or other restrictions. Investments within this pool are treated as a demand deposit account by the various funds of the County that participate. Interest earned on investments in the pool is allocated to the various funds based upon each fund's equity balance in the pool during the allocation period.

All funds that are not invested are deposited in institutions that are certified as "Qualified Public Depositories," as required under the Florida Security for Public Deposits Act. This law requires every qualified public depository to deposit, with the State Treasurer, eligible collateral equal to or in excess of an amount to be determined by the State Treasurer. The law requires the State Treasurer to ensure that funds are entirely collateralized throughout the fiscal year. Therefore, the County's total deposits and the deposits of the Putnam County Development Authority, a component unit, are insured or collateralized by the Federal Depository Insurance Corporation and the Bureau of Collateral Securities, Division of Treasury, State Department of Insurance.

Investments are stated at fair value, except for some investments in the State Board of Administration Local Government Surplus Trust Fund Investment Pool. The State Investment Pool is administered by the Florida State Board of Administration (SBA), who provides regulatory oversight. The SBA is not a registrant with the Securities and Exchange Commission (SEC). Investments in the SBA are classified as Cash and Equivalents in the accompanying financial statements.

### NOTE 1 – <u>SUMMARY OF SIGNIFICANT ACCOUNTING POLICIES</u>

### Statement of Cash Flows

For purposes of the statement of cash flows, the County considers cash and cash equivalents to be cash on hand, demand deposits, and highly liquid investments with original maturities of three months or less when purchased.

### Accounts Receivable

The accounts receivable of the County are recorded in the government-wide, governmental, and proprietary fund financial statements and are net of an allowance for doubtful accounts, which is generally equivalent to the receivables that are over 90 days.

### Due To/From Other Funds

Activity between funds during the year is recorded by moving cash; however, after September 30th cash can no longer move between funds; therefore a "due from" and "due to" are used to record any activity representing current interfund loans. Any residual balances outstanding between the governmental activities and business-type activities are reported in the government-wide statement of net position as "internal balances".

### **Restricted Assets**

Certain resources of the County are classified as restricted assets on the statement of net position because the restriction is either imposed by law through constitutional provisions or enabling legislation or imposed externally by creditors, grantors, contributors, or laws or regulations of other governments. When both restricted and unrestricted resources are available for use, it is the County's policy to use restricted resources first, then unrestricted resources as they are needed.

### Inventories

Inventories, consisting primarily of materials and supplies, are stated at cost, which approximates fair market value. The "first-in/first-out" (FIFO) method is used to determine cost. No inventories were reported in any governmental funds at September 30, 2019.

All inventories are recorded as expenditures, or expense, as they are used (consumption method). An offsetting non-spendable fund balance is reported in the governmental fund financial statements to indicate that the asset is not available for appropriation or expenditure.

### NOTE 1 – SUMMARY OF SIGNIFICANT ACCOUNTING POLICIES

### Long-Term Receivables

Noncurrent portions of long-term receivables due to governmental funds are reported on their balance sheets, in spite of their spending measurement focus. However, special reporting treatments are used to indicate that they are not considered "available spendable resources," since they do not represent net current position. Recognition of governmental fund type revenues represented by noncurrent receivables is not made until they become current receivables.

### Capital Assets

Capital assets include property, plant, equipment, infrastructure, and intangible assets such as computer software. Infrastructure assets are defined as public domain assets such as roads, bridges, curbs and gutters, streets and sidewalks, drainage systems, lighting systems and similar assets that are immovable and of value only to the governmental unit. Capital assets are reported in the government-wide financial statements in the applicable governmental or business-type activities column, as well as the proprietary fund financial statements. The established threshold for capitalizing property, plant and equipment is generally \$3,000. The threshold for capitalizing infrastructure ranges from \$5,000 to \$25,000. The Office of the Sheriff, however, has established a capitalization threshold of \$5,000 for all classes of capital assets. The threshold for the capitalization of all intangible assets is \$50,000.

The reported values of general infrastructure exclude normal maintenance and repairs which are essentially amounts spent in relation to capital assets that do not increase the capacity or efficiency of the item or extend its useful life beyond the original estimate.

The County holds legal title to the capital assets of the Board of County Commissioners, Property Appraiser, Tax Collector, Clerk of the Circuit Court, and Supervisor of Elections and is accountable for them under Florida Law. The Sheriff, under Florida Law, is accountable for maintaining capital asset records for equipment used in the operations of the Office.

Capital assets are recorded at cost, or estimated historical cost. Contributed assets are recorded at estimated acquisition value at the time received.

Amortization of intangible assets is included with depreciation expense.

### NOTE 1 – SUMMARY OF SIGNIFICANT ACCOUNTING POLICIES

Depreciation or amortization, as appropriate, is calculated using the straight-line method over the following estimated useful lives:

Intangible Assets 7 – 40 Years
Buildings 30 – 50 Years
Improvements 10 – 50 Years
Equipment 5 – 15 Years
Water Distribution System 40 Years

Infrastructure assets are depreciated using a group depreciation method over a period of 10-100 years.

The landfill is depreciated proportionately based on capacity used.

### Capitalization of Interest

Interest costs related to construction are capitalized for proprietary activities. For assets constructed with governmental fund resources, interest is not capitalized. The County had no capitalized interest during 2019.

### **Compensated Absences**

The various County agencies maintain policies that permit employees to accumulate earned but unused vacation and sick pay benefits that will be paid to employees upon separation of service if certain criteria are met. These benefits, plus their related tax and retirement costs, are classified as compensated absences. The policies of the various County agencies vary as to the amount and the vesting of employee vacation and sick time. Generally, the policies allow limited vesting of unused employee vacation leave time and in some instances sick time. The amount of vacation time is determined by the period of employment. In prior years, the following governmental funds have been used to eliminate the liability for compensated absences: the General Fund, the County Transportation Trust Fund, the Fire Taxing Unit Fund, the E911 System Fund, and the Court Fund.

Compensated absences liabilities are accrued when incurred in the government-wide and proprietary fund financial statements. No expenditure is reported in the governmental fund statements for these amounts until payment is due. The compensated absences liability is based on current rates of pay.

### NOTE 1 – SUMMARY OF SIGNIFICANT ACCOUNTING POLICIES

### F. Management Estimates and Assumptions

The preparation of financial statements in conformity with generally accepted accounting principles requires management to make estimates and assumptions that affect the reported amounts of assets, deferred outflows, liabilities, deferred inflows, and disclosure of contingent assets and liabilities at the date of the financial statements and the reported amounts of revenues and expenses during the reporting period. Actual results could vary from estimates used.

### G. Deferred Inflows and Outflows

Deferred outflows of resources are defined as a consumption of resources by the government that is applicable to a future reporting period. Deferred inflows of resources are defined as an acquisition of resources by the government that is applicable to a future reporting period. Deferred outflows of resources have a positive effect on net position, similar to assets, and deferred inflows of resources have a negative effect on net position, similar to liabilities. Notwithstanding those similarities, deferred outflows of resources are not assets and deferred inflows of resources are not liabilities, and accordingly, are not included in those sections of the statement of financial position.

### H. Pensions

For purposes of measuring the net pension liability, deferred outflows of resources and deferred inflows of resources related to pensions, and pension expense, information about the fiduciary net position of the Florida Retirement System Pension Plan and Health Insurance Subsidy Program and additions to/deductions from the Plans' fiduciary net position have been determined on the same basis as they are reported by the Plans. For this purpose, benefit payments (including refunds of employee contributions) are recognized when due and payable in accordance with the benefit terms. Investments are reported at fair value. In prior years, the following governmental funds have been used to eliminate the pension liabilities: the General Fund, the County Transportation Trust Fund, the Fire Taxing Unit Fund, the E911 System Fund, and the Court Fund.

### I. Post-employment Benefits other than Pensions (OPEB)

In addition to pension benefits noted above, the County provides health care and life insurance benefits for retired employees (OPEB). For purposes of measuring total OPEB liability, deferred outflows of resources, deferred inflows of resources, and OPEB expense, the economic resources measurement focus and full accrual basis of accounting are utilized. Benefit payments are recognized when due and payable in accordance with the benefit terms. In prior years, the following governmental funds have been used to eliminate the OPEB liabilities: the General Fund, the County Transportation Trust Fund, the Fire Taxing Unit Fund, the E911 System Fund, and the Court Fund.

### **Putnam County, Florida**

# Notes to Financial Statements September 30, 2019

### NOTE 1 – SUMMARY OF SIGNIFICANT ACCOUNTING POLICIES

### J. Fund Balance

The County follows the provisions of GASB Statement No. 54, <u>Fund Balance Reporting and Governmental Fund Type Definitions</u> to classify fund balances for its governmental funds into specifically defined classifications. The classifications comprise a hierarchy based primarily on the extent to which the County is bound to honor constraints on the specific purposes for which the amounts in the fund can be spent.

Fund balance classifications are described below:

Nonspendable Fund Balance – Non-spendable fund balances are amounts that cannot be spent because they are either: (a) not in spendable form or (b) legally or contractually required to be maintained intact.

Restricted Fund Balance – Restricted fund balances are restricted when constraints placed on the use of resources are either: (a) externally imposed by creditors, grantors, contributors, or laws or regulations of other governments; or (b) imposed by law through constitutional provisions or enabling legislation.

Committed Fund Balance – Committed fund balances are amounts that can only be used for specific purposes as a result of constraints imposed by formal action of the County's highest level of decision-making authority, which is by Ordinance approved by the County Commission. Committed amounts cannot be used for any other purpose unless the Commission removes those constraints by taking the same type of action.

Assigned Fund Balance – Assigned fund balances are amounts that are constrained by the County's intent to be used for specific purposes, but are neither restricted nor committed. Intent is expressed by (a) formal action of the County Commission, other than by Ordinance, or (b) an official to which the Commission has delegated the authority, by formal action, to assign amounts used for specific purposes. The Commission has delegated this authority to the County Administrator.

*Unassigned Fund Balance* – Unassigned fund balance is the residual classification for the General Fund.

The County's policy is to expend resources in the following order: restricted, committed, assigned, and unassigned.

### NOTE 2 - DEFERRED COMPENSATION PLAN

The County offers its employees a deferred compensation plan (the "Plan") created in accordance with Section 457 of the Internal Revenue Code. This Plan (refer to Section 112.215, Florida Statutes), is available to all regular payroll County employees and permits them to defer a portion of their salaries until future years. The deferred compensation is not available to employees until termination, retirement, death or unforeseeable emergency.

All amounts of compensation deferred under the Plan, all property and rights purchased with those amounts, and all income attributable to those amounts, property or rights are (notwithstanding the mandates of 26 U.S. Code s. 457 (b) (6)), all of the assets specified in subparagraph 1) held in trust for the exclusive benefit of participants and their beneficiaries as mandated by 26 U.S. Code s. 457 (g) (1).

### NOTE 3 - PROPERTY TAXES

Property taxes become due and payable on November 1st of each year and are delinquent on April 1 of the following year. Discounts on property taxes are allowed for payments made prior to the April 1 delinquent date. Tax certificates for the full amount of any unpaid taxes must be sold no later than June 1st of each year.

Procedures for collecting delinquent taxes, including applicable tax certificate sales and tax deed sales, are provided by Florida Statutes. The enforceable lien date is approximately two years after taxes become delinquent and occurs only upon request of a holder of a delinquent tax certificate. There were no significant delinquent property taxes receivable at September 30, 2019.

Tax revenues are recognized when levied, to the extent that they result in current receivables in governmental funds. By year-end, substantially all property taxes have been collected. Accordingly, there is no ad-valorem property taxes receivable reported in the accompanying financial statements.

Details of the County's tax calendar are presented below:

Lien Date January 1 Levy Date October 1

Installment Payments:

1st Installment No later than June 30
2nd Installment No later than September 30
3rd Installment No later than December 31
4th Installment No later than March 31

Regular Payments:

Discount Periods November - February

No Discount Period March Delinquent Date April 1

### NOTE 4 - DEPOSITS AND INVESTMENTS

As of September 30, 2019, the County had the following investments and maturities:

	Investment Maturities (in years)									
	Fair	Less				S & P				
<u>Investment</u>	Value	Than 1	1 - 2	2 - 3	3 - 5	Rating				
State Investment Pool - Florida Prime, amortized cost	\$ 9,160,336	\$ 9,160,336	\$ -	\$ -	\$ -	AAAm				
Florida Local Government Investment Trust:										
Day to Day Fund	2,762,444	2,762,444	-	-	-	AAAm				
Short-Term Bond Fund	3,048,789	453,355	1,440,858	1,066,161	88,415	AAAf				
Florida Cooperative Liquid Assets Securities System	20,850,357	20,850,357	-	-	-	AAAm				
Money Market Funds	5,131,539	5,131,539				NA				
TOTAL INVESTMENTS	\$40,953,465	\$38,358,031	\$1,440,858	\$1,066,161	\$ 88,415					

Total Investments of the primary government include \$35,142,232 classified as Cash and Equivalents in the accompanying financial statements.

The County categorizes its fair value measurements within the fair value hierarchy established by generally accepted accounting principles. The fair value is the price that would be received to sell an asset, or paid to transfer a liability, in an orderly transaction between market participants at the measurement date. The hierarchy is based on the valuation inputs used to measure the fair value of the asset. The County uses a market approach in measuring fair value that uses prices and other relevant information generated by market transactions involving identical or similar assets, liabilities, or groups of assets and liabilities.

Assets or liabilities are classified into one of three levels. Level 1 is the most reliable and is based on quoted price for identical assets or liabilities, in an active market. Level 2 uses significant other observable inputs when obtaining quoted prices for identical or similar assets, or liabilities, in markets that are not active. Level 3 is the least reliable, and uses significant unobservable inputs that uses the best information available under the circumstances, which includes the County's own data in measuring unobservable inputs.

Derivative instruments classified as Level 2 of the fair value hierarchy are valued using a market approach that considers benchmark interest rates. The County's Fair Value Measurement for the Interest Rate Swap is \$704 at September 30, 2019.

### NOTE 4 – DEPOSITS AND INVESTMENTS

### Interest Rate Risk

Investment interest rate risk is the risk that changes in interest rates of debt investments will adversely affect the fair value of an investment. In accordance with its investment policy, the County manages its exposure to declines in fair values by limiting the maturity of investments to less than five years. Additionally, the investment policy requires the portfolio to be diversified by type of investment, issuer, and dates of maturity in order to protect against fluctuations in the market economy. The weighted average days to maturity (WAM) of the Florida PRIME fund were 37 days. The WAM for the Florida Local Government Investment Trust Day to Day Fund was 30.45 days, and the WAM for the Short Term Bond Fund was 2.0 years. The WAM for the Florida Cooperative Liquid Assets Securities System was 54 days.

### Credit Risk

Credit risk is the risk that an issuer or other counterparty to an investment will not fulfill its obligations. The various agencies of the County and its component unit invest excess public funds pursuant to the guidelines established in Section 218.415, Florida Statutes, and County Investment Resolution 2003-112 (investment policy), which authorizes investments of excess public funds to be invested the Local Government Surplus Trust Funds Investment Pool (State Investment Pool); or any intergovernmental investment pool, Securities and Exchange Commission registered money market funds with the highest credit quality rating; savings accounts; interest bearing time deposits in qualified public depositories; direct obligations of the U.S. Treasury; Federal agencies and instrumentalities; certain securities (limited to obligations of the U.S. Government or any agency or instrumentalities thereof); certificates of deposit and other evidence of deposit at financial institutions, bankers' acceptances, and commercial paper rated in the highest tier by a nationally recognized rating agency; and other investments authorized by law or by ordinance for the County.

State Investment Pool: The State Investment Pool is administered by the Florida State Board of Administration (SBA), which provides regulatory oversight. The Florida PRIME is an external investment pool that has adopted operating procedures consistent with GASB's requirements to measure its investments at amortized cost. Therefore, the fair value of the position in the pool is equal to the value of the pool shares. The Florida PRIME is rated by Standard and Poor's and has a rating at September 30, 2019 of AAAm. The Florida PRIME has the ability to impose redemption gates (thus restricting withdrawals) per F.S. 218.409 (8)(a) and to impose penalties for early withdrawals per F.S. 218.409 (4). However, at September 30, 2019, there were no redemption fees, maximum transaction amounts, or any other requirements to limit a participant's daily access to their account value.

Florida Local Government Investment Trust: The County participates in the Florida Local Government Investment Trust (FLGIT), an external investment pool. Regulatory oversight for the pool consists of the Board of Trustees comprised of County Clerks and County Commissioners; an Investment Board comprised of finance officers throughout the State; an Independent Investment Advisor; a Custodian Bank; and an Administrator (Florida Association of Court Clerks). The Day to Day Fund's fair value of the pool is equal to the value of the pool shares. However, the Short-Term Bond Fund is a floating rate net asset value. Additionally, the pool's investments are periodically rated by Standard & Poor's. At September 30, 2019, the Credit Quality and Bond Fund Volatility Ratings for the Short Term bond fund were AAAf and S1, respectively. The Credit Quality rating for the Day to Day Fund was AAAm.

### NOTE 4 – DEPOSITS AND INVESTMENTS

The County may have indirect exposure to derivatives through its participation in the FLGIT. Information about the nature and extent of the County's indirect exposure to risks from derivatives and similar debt and investment items is not available. Management is aware of this aspect of the investments held in the FLGIT and has adhered to the County's investment policy requirements to monitor such investment activity on a consistent periodic basis.

Florida Cooperative Liquid Assets Securities System: The County also participates in the Florida Cooperative Liquid Assets Securities System (FLCLASS), an external investment pool. Regulatory oversight is administered by Public Trust Advisors, LLC. FLCLASS follows FASB Accounting Standards Topic (ASC) 820 Fair Value Measurement and Disclosure for financial reporting purposes. FLCLASS does not meet all of the specific criteria outlined in GASB 79 Paragraph 4, therefore FLCLASS participants measure their investments in FLCLASS at fair value. FLCLASS reports the amortize cost of investments, which approximates fair value, to its participants. FLCLASS is rated by Standard and Poor's Global Ratings and has a rating at September 30, 2019 of AAAm.

### **Custodial Credit Risk**

Custodial credit risk for deposits is the risk that, in the event of the failure of a depository financial institution, the County will not be able to recover deposits or will not be able to recover collateral securities that are in the possession of an outside party. All County deposits are in qualified public depositories pursuant to Chapter 280, Florida Statues. All deposits made in qualified public depositories are fully collateralized and backed by the Public Deposit Security Trust Fund.

Custodial credit risk for investments is the risk that, in the event of the failure of the counterparty, the County will not be able to recover the value of its investments or collateral securities that are in the possession of an outside party. The County's investment policy and Florida Statutes require that securities purchased by and all collateral obtained by the County be properly designated as an asset of the County and held in safekeeping by a third party.

### Concentration of Credit Risk

Concentration of credit risk is the risk of loss attributed to the magnitude of an investment in a single issuer. Unless market conditions otherwise require, the investment policy requires that no more than fifteen (15%) of the County's investment portfolio may be in any one class of security other than those issued or guaranteed by the U.S. Government or its agencies.

### NOTE 5 - ACCOUNTS RECEIVABLE

Accounts receivable of the General Fund consist primarily of \$6,149,240 ambulance service accounts which are reported net of an allowance for doubtful accounts of \$4,184,240 at September 30, 2019. The allowance represents approximately 68.0% of the gross ambulance service accounts receivable at September 30, 2019. The balance of the receivable consists of \$33,850 from the sale of surplus land and miscellaneous service fees.

Accounts receivable of the Road Projects Fund consists of \$175,000 from Georgia-Pacific Co., for reimbursements of road work on County Road 216.

Accounts receivable of the non-major Governmental Funds consist primarily of \$28,354 in receivables in the Sheriff Commissary fund, \$12,006 in utility customer receivables, and \$1,483 other miscellaneous receivables. Allowances for doubtful accounts are not considered necessary. All receivables are expected to be collected within the next year.

Accounts receivable of the Enterprise Funds consist of Landfill fees and miscellaneous receivables of \$454,933, East Putnam Utility customer receivables of \$766,798, and \$3,576 receivables from renting the Port Authority warehouse. An allowance for doubtful accounts of \$610,000 has been established on the East Putnam Utility receivables. All net receivables are expected to be collected within the next year.

### NOTE 6 – INTERFUND RECEIVABLES, PAYABLES, AND TRANSFERS

The following is a schedule of interfund receivables and payables as of September 30, 2019:

### **Due To / Due From Other Funds:**

Receivable Fund	Payable Fund	<u>Amount</u>			
General Fund	Road Projects Fund	\$ 390,000			
General Fund	Nonmajor Capital Projects Fund	745,000			
General Fund	Nonmajor Governmental Funds	40,000			
Non-Major Governmental Fund	General Fund	 107,547			
TOTAL PRIMARY GOVERNMENT		\$ 1,282,547			

### NOTE 6 - INTERFUND RECEIVABLES, PAYABLES, AND TRANSFERS

Interfund transfers for the year ended September 30, 2019, consisted of the following:

	Transfer In:													
Transfer Out:		General Fund	Road Projects Fund		Better Place Plan Fund		Nonmajor Governmental		East Putnam Water		Internal Service		Total Transfers In	
General Fund Road Project Fund Better Place Plan Fund Nonmajor Governmental Waste Management Nonmajor Proprietary Internal Service	\$	766,362 53,729	\$	- 303,999	\$	- 120,434 -	\$	674,734 - 872,520 152,761 - -	1	60,000 - ,033,212 37,810 - -	\$	167,519 - - 63,847 9,604 3,842 1,886		902,253 120,434 2,209,731 1,020,780 63,333 3,842 1,886
Total Transfers Out	\$	820,091	\$	303,999	\$	120,434	\$	1,700,015	\$ 1	,131,022	\$	246,698	\$ 4	4,322,259

Some balances resulted from the time lag between the dates that (a) interfund goods and services are provided or reimbursable expenditures occur, (b) transactions are recorded in the accounting system, and (c) payments are made between funds.

Other balances are transfers that include transfers to provide match for grant requirements; transfer moneys to other funds based on budgetary requirements; and to move moneys from a fund that by statute or budgetary authority must collect revenues to funds that are required by statute or budgetary authority to expend them.

### NOTE 7- OPERATING LEASES

The Transportation Fund (a Special Revenue Fund) leases three boom mowers used to maintain road right of ways within the County. These leases have five-year terms which expire in April, 2021. The Transportation Fund also leases six road graders which expire September, 2021.

Future minimum lease payments under these leases are as follows:

Year Ending <u>September 30,</u>	<u> </u>	<u>Amount</u>
2020		287,787
2021		261,366
Total future minimum lease payments	\$	549,153

# NOTE 8 – <u>CAPITAL ASSET ACTIVITY</u>

Capital asset activity for the year was as follows:

	Beginning Balance October 1, 2018	Increases	Decreases	Ending Balance September 30, 2019
Primary Government				
Governmental Activities				
Capital Assets Not Being Depreciated:	Φ 04 040 405	•	•	<b>0.</b> 04.040.405
Land	\$ 21,312,435	\$ -	\$ -	\$ 21,312,435
Construction in Progress	1,506,063	75,167	(1,217,748)	363,482
Total Capital Assets Not Being Depreciated	22,818,498	75,167	(1,217,748)	21,675,917
Capital Assets Being Depreciated:				
Intangible Assets	1,414,666	-	-	1,414,666
Buildings	46,968,050	1,394,851	(27,428)	48,335,473
Improvements	10,454,390	305,820	(21,450)	10,738,760
Equipment	42,256,925	4,179,901	(4,208,061)	42,228,765
Infrastructure	104,275,380	11,053,441	(3,621,292)	111,707,529
Total Capital Assets Being Depreciated	205,369,411	16,934,013	(7,878,231)	214,425,193
Less Accumulated Depreciation For:				
Intangible Assets	(1,152,404)	(37,466)	-	(1,189,870)
Buildings	(16,602,265)	(1,206,114)	15,714	(17,792,665)
Improvements	(5,009,240)	(361,311)	21,450	(5,349,101)
Equipment	(34,739,459)	(2,831,406)	4,135,864	(33,435,001)
Infrastructure	(33,711,912)	(4,333,852)	3,621,292	(34,424,472)
Total Accumulated Depreciation	(91,215,280)	(8,770,149)	7,794,320	(92,191,109)
Total Capital Assets Being Depreciated, Net	114,154,131	8,163,864	(83,911)	122,234,084
Governmental Activities Capital Assets, Net	\$ 136,972,629	\$ 8,239,031	\$ (1,301,659)	\$ 143,910,001
Desire and the Authorities				
Business-type Activities Conitol Assets Not Being Depresented				
Capital Assets Not Being Depreciated:  Land	\$ 6,176,495	\$ -	\$ (310,550)	\$ 5,865,945
Construction in Progress	2,215,700	283,610	. , ,	537,010
Total Capital Assets Not Being Depreciated	8,392,195	283,610	(1,962,300) (2,272,850)	6,402,955
	0,002,100	200,010	(2,272,000)	0,102,000
Capital Assets Being Depreciated:	2 242 072		(2.167.220)	1 045 725
Buildings	3,212,973 967,510	-	(2,167,238)	1,045,735 967,510
Improvements Landfill	11,347,894	<u>-</u>	-	11,347,894
Water and Sewer Distribution System	47,102,814	3,590,139	_	50,692,953
Equipment	3,090,549	1,581,624	(60,436)	4,611,737
Total Capital Assets Being Depreciated	65,721,740	5,171,763	(2,227,674)	68,665,829
Less Accumulated Depreciation For:				
Buildings	(1,788,547)	(53,415)	890,975	(950,987)
Improvements	(891,987)	(13,709)	090,973	(905,696)
Landfill	(7,959,413)	(275,754)	_	(8,235,167)
Water and Sewer Distribution System	(8,922,413)	(1,184,185)	<u>-</u>	(10,106,598)
Equipment	(2,657,560)	(408,488)	115,907	(2,950,141)
Total Accumulated Depreciation	(22,219,920)	(1,935,551)	1,006,882	(23,148,589)
Total Capital Assets Being Depreciated, Net	43,501,820	3,236,212	(1,220,792)	45,517,240
Business-type Activities Capital Assets, Net	\$ 51,894,015	\$ 3,519,822	\$ (3,493,642)	\$ 51,920,195
222300 typo / totalido oupital / todoto, Not	Ψ 31,004,010	7 0,010,022	<i>→</i> ( <i>□</i> , <i>1</i> , <i>1</i> , <i>□</i>	Ţ 01,020,100

# NOTE 8 – <u>CAPITAL ASSET ACTIVITY</u>

Depreciation was charged to the functions of the primary government as follows:

### **Governmental Activities:**

Total Depreciation Expense - Business-type Activities	\$ 1,880,080
Port Authority	54,176
Water and Sewer System	1,221,473
Waste Management	\$ 604,431
Business-type Activities:	
Total Depreciation Expense - Governmental Activities	\$ 8,770,149
charged to the various functions based on their usage of the assets	11,696
Capital assets held by the government's internal service funds are	
Court Related	92,050
Culture and Recreation	243,651
Human Services	10,362
Economic Environment	-
Transportation	4,848,443
Physical Environment	38,989
Public Safety	2,848,524
General Government	\$ 676,434

### NOTE 9 – LONG-TERM OBLIGATIONS

#### Governmental Activities

Notes Payable - \$1,356,000, variable rate, 15-year note from a financial institution to construct and equip several communications towers within the County. The County entered into an interest rate swap agreement to fix the interest rate at 3.89%. The note is payable and secured by a pledge of a specific traffic ticket surcharge designated for communications improvements. The County is obligated to provide other non-ad valorem revenue sources for repayment to cover deficiencies. Principal and interest payments of approximately \$30,000 are due quarterly until maturity on May 1, 2020. The note is payable from the Communications Improvement Fund (a Special Revenue Fund).

88,708

Revenue Bonds - \$9,000,000 from the United States Department of Agriculture, Public Improvement Revenue Bond, Series 2016 to provide financing for the Putnam County Jail. The interest rate is 3.125%. The bonds will be repaid in 40 annual principal and interest payments of approximately \$397,250 each. The bond is secured by pledged revenues from the local government half-cent sales tax clearing trust fund. The bond is payable from the County Jail Fund (a Debt Service Fund.)

8,640,900

\$8,965,300 from the United States Department of Agriculture, Public Improvement Revenue Bond, Series 2016 to provide financing for the Putnam County Jail. The interest rate is 3.125%. The bonds will be repaid in 40 annual principal and interest payments of approximately \$395,750 each. The bond is secured by pledged revenues from the local government half-cent sales tax clearing trust fund. The bond is payable from the County Jail Fund (a Debt Service Fund.)

8,607,600

<u>Capital Leases</u> consist of agreements with financial institutions for the following equipment: phone system with \$245,828 aggregate historical cost and 8.71% interest rate; excavator with \$386,436 aggregate historical cost and 2.99% interest rate; and an excavator with \$366,500 aggregate historical cost and 2.99% interest rate.

539.645

Other Post Employment Benefits

2,499,786

Accrued Compensated Absences

Net Pension Liability

2,209,000 50,756,854

Total Long-Term Obligations, Governmental Activities

\$73,342,493

# NOTE 9 – LONG-TERM OBLIGATIONS

### Business-Type Activities

Notes Payable - \$1,402,009 from the State of Florida State Revolving Fund loans to provide financing for the East Putnam Wastewater System. The interest rate is 1.31% and will be repaid in semiannual principal and interest payments of \$28,386 until maturity on June 2035. The note is secured by operating proceeds from the Wastewater System. The Better Place Plan Fund is obligated to cover any deficiencies.	\$ 817,071
\$9,783,912 from the State of Florida in three series of State Revolving Fund loans to provide financing for the East Putnam Water System. The interest rates range from 2.64% to 2.82%. The loan will be repaid in 40 semiannual loan payments of \$327,026. The note is secured by operating proceeds of the Water System and matures in the 2030 fiscal year.	5,683,128
Revenue Bonds - \$4,268,000 from the United States Department of Agriculture is Water Revenue Bonds, Series 2008B to provide financing for the East Putnam Water System. The interest rate is 4.25%. The loan will be repaid in 38 annual loan payments of \$228,300 beginning September 1, 2011. The bond is secured by operating proceeds from the East Putnam Water System. The Better Place Plan Fund is obligated to cover deficiencies up to \$275,000 per year.	3,765,000
\$2,054,900 from the United States Department of Agriculture is Water Revenue Bonds, Series 2008A to provide financing for the East Putnam Water System. The interest rate is 4.50%. The loan will be repaid in 38 annual loan payments of \$113,600 beginning September 1, 2011. The bond is secured by operating proceeds from the East Putnam Water System. The Better Place Plan Fund is obligated to cover deficiencies up to \$275,000 per year.	1,825,000
\$3,057,000 from the United States Department of Agriculture is Sewer Revenue Bonds, Series 2014 (Bond R-1) to provide financing for the East Putnam Wastewater System. The interest rate is 2.75%. The loan will be repaid in 38 annual loan payments of \$126,888 beginning September 1, 2017. The bond is secured by operating proceeds from the East Putnam Wastewater System.	2,868,000
\$276,000 from the United States Department of Agriculture is Sewer Revenue Bonds, Series 2014 (Bond R-2) to provide financing for the East Putnam Wastewater System. The interest rate is 3.25%. The loan will be repaid in 38 annual loan payments of \$13,466 beginning September 1, 2017. The bond is secured by operating proceeds from the East Putnam Wastewater System.	273,000
Accrued Landfill Closure and Long-Term Care Costs	18,282,810
Other Post Employment Benefits	77,396
Accrued Compensated Absences	49,000
Net Pension Liability	 820,356
Total Long-Term Obligations, Business-Type Activities	\$ 34,460,761

### NOTE 9 – <u>LONG-TERM OBLIGATIONS</u>

Changes in long-term debt transactions of the County for the year ended September 30, 2019 are summarized below:

	Go	vernmental Activi	ities		
	Balance October 1, <u>2018</u>	<u>Increases</u>	<u>Decreases</u>	Balance September 30, <u>2019</u>	Due Within <u>One Year</u>
Direct Borrowings:					
- Notes Payable	\$ 202,944	\$ -	\$ (114,236)	\$ 88,708	\$ 88,708
- Revenue Bonds	17,494,800	-	(246,300)	17,248,500	254,100
Capital Leases	706,752	-	(167,107)	539,645	174,863
Other Post Employment Benefits	2,581,990	-	(82,204)	2,499,786	-
Accrued Compensated					
Absences	2,056,600	2,447,200	(2,294,800)	2,209,000	1,413,400
Net Pension Liability	45,410,166	5,346,688		50,756,854	147,451
Total Long-Term Obligations,					
Governmental Activities	\$68,453,252	\$ 7,793,888	\$ (2,904,647)	\$ 73,342,493	\$2,078,522

Business-Type Activities										
	Balance October 1, <u>2018</u>	<u>In</u>	creases	D	<u>Jecreases</u>	Se	Balance ptember 30, <u>2019</u>		Due Within One Year	
Direct Borrowings:										
- Notes Payable	7,033,058	\$	-	\$	(532,859)	\$	6,500,199	\$	547,159	
- Revenue Bonds	8,892,000		-		(161,000)		8,731,000		166,000	
Accrued Landfill Closure and					-					
Post-Closure Care Costs	17,584,479		698,331		-		18,282,810		574,545	
Other Post Employment Benefits	93,045		-		(15,649)		77,396		-	
Accrued Compensated										
Absences	63,000		75,000		(89,000)		49,000		26,460	
Net Pension Liability	792,646		27,710		-		820,356		2,594	
Total Long-Term Obligations,										
Business-Type Activities	\$ 34,458,228	\$	801,041	\$	(798,508)	\$	34,460,761	\$	1,316,758	

### NOTE 9 – LONG-TERM OBLIGATIONS

Annual debt service requirements to maturity for long-term obligations at September 30, 2019, excluding obligations under capital leases, are as follows:

	<b>Governmental Activities</b>					Business-Ty	ype A	ctivities
Year Ending	Direct	В	orrov	wings		ings		
September 30	<u>Principal</u>			<u>Interest</u>		<u>Principal</u>		<u>Interest</u>
2020	\$ 342,808		\$	540,766	\$	713,159	\$	493,546
2021	261,900			531,075		733,670		472,885
2022	270,100			522,891		754,563		451,610
2023	278,600			514,449		774,860		429,685
2024	287,300			505,744		798,573		407,145
2025-2029	1,576,700			2,388,313		4,251,833		1,682,655
2030-2034	1,839,000			2,126,069		1,604,322		1,208,528
2035-2039	2,145,100			1,820,181		1,533,219		938,146
2040-2044	2,501,700			1,463,400		1,756,000		629,817
2045-2049	2,917,700			1,047,316		1,750,000		259,392
2050-2054	3,403,000			562,022		561,000		47,990
2055-2056	 1,513,300			71,278				
	\$ 17,337,208		\$	12,093,504	\$	15,231,199	\$	7,021,399

The annual requirements under capital lease obligations are as follows:

	Gov	ernmental					
Year Ending	A	Activities					
September 30							
2020	\$	197,761					
2021		197,761					
2022		187,625					
Total Minimum Lease Payments	\$	583,147					
Less Amount Representing Interest		(43,502)					
Present Value of Minimum Lease Payments	\$	539,645					

### NOTE 9 - LONG-TERM OBLIGATIONS

### Pledged Revenues

The County has pledged future water customer revenues to repay \$6.323 million in water system revenue bonds issued in fiscal year 2009 and State Revolving Fund notes totaling \$9.784 million issued during fiscal years 2008 through 2011. Additionally, the County has pledged up to \$275,000 per annum of discretionary infrastructure surtax revenue through December 31, 2032 to supplement water customer revenues if necessary. Proceeds from the bonds and notes provided financing for the East Putnam Regional Water System. The notes will mature in 2030 and the bonds will mature in 2048. Annual principal and interest payments are expected to exceed 100% of future water revenues. Any shortfalls will be made up from the discretionary surtax and other non-ad valorem revenue sources. The total of principal and interest payments remaining to be made is \$16.48 million. Principal payments of \$583,425 were made in the current year, while interest payments totaling \$406,421 were made.

The County has pledged specific traffic ticket surcharge revenues designated for communications improvements to repay a \$1.356 million note issued in 2005. The proceeds from the note were used to construct and equip several communications towers within the County. The note will mature in 2020. Annual principal and interest payments on the note are expected to exceed 100% of future revenues. Any potential future shortfalls will be made up from other non-ad valorem revenue sources. The total principal and interest remaining to be paid on the note is \$90,458. For the current year, principal and interest paid was \$121,420, while revenue was \$26,557.

The County has pledged future wastewater system customer service revenues to repay \$3.333 million in wastewater system revenue bonds and state revolving fund notes totaling \$1.4 issued in fiscal year 2015 and 2016. Additionally, the County has pledged discretionary infrastructure surtax revenue to supplement wastewater customer revenues if necessary to meet payments on the note. Proceeds from the bonds and note provided financing for the East Putnam Regional Wastewater System. The note will mature in 2035 and the bonds will mature in 2054. Annual principal and interest payments are expected to exceed 100% of future wastewater revenues. Any shortfalls in payments of the note will be made up from the discretionary infrastructure surtax while other non-ad valorem revenue sources will be applied to any shortfalls in bond payments. The total of principal and interest payments remaining to be made is \$5.776 million. For the current year, principal and interest paid was \$211,072.

The County has pledged a portion of future half-cent sales tax revenue to repay \$17.965 million of public improvement bonds issued in 2016. Proceeds from the bonds financed construction of improvements to the county jail. Annual principal and interest payments are expected to be approximately 25.97% of estimated revenues. The bonds are payable from the County Jail Fund, a Debt Service Fund and mature March 2056. The total principal and interest remaining to be paid is \$29.34 million. For the current year, principal and interest paid was \$793,012.

### NOTE 9 – LONG-TERM OBLIGATIONS

### **Events of Default and Remedies**

GASB Statement No. 88 Certain Disclosures Related to Debt, Including Direct Borrowings and Direct Placements was implemented by the County in the year ended September 30, 2019. The County has no unused lines of credit or assets pledged as collateral for debt. However, the following bonds and notes have terms related to significant events of default with finance-related consequences and/or acceleration clauses:

\$17,965,300 USDA Jail Bonds contain a provision that in an event of default all pledged funds shall be applied to the payment of the interest and principal due on the bonds.

\$3,333,000 USDA Wastewater Bonds contain a provision that in an event of default the bondholder may take any action necessary to collect the amounts then due and thereafter to become due or to enforce performance of the obligation.

\$1,402,009 State of Florida Revolving Fund loan for the East Putnam Wastewater Loan contains a provision that in the event of default, the department may accelerate the repayment schedule or increase the financing rate on the unpaid principal to as much as 1.667 times the financing rate.

\$9,783,912 State of Florida Revolving Fund loan for the East Putnam Water Loan contains a provision that in the event of default, the department may accelerate the repayment schedule or increase the financing rate on the unpaid principal to as much as 1.667 times the financing rate.

### NOTE 10 – CONDUIT DEBT

The Putnam County Development Authority, a discretely presented component unit of Putnam County, has issued Revenue Bonds to provide financial assistance to private-sector entities for the acquisition and construction of industrial and commercial facilities deemed to be in the public interest. The bonds are secured by the property financed and are payable solely from payments received on the underlying mortgage loans. Neither the Authority, the County, the State, nor any political subdivision thereof is obligated in any manner for repayment of the bonds. Accordingly, the bonds are not reported as liabilities in the accompanying financial statements.

In May 2018, the Authority issued Pollution Control revenue refunding bonds in an aggregate principal amount of \$125,248,878 to refund several series issued prior to 2007. At September 30, 2019, the aggregate bonds outstanding is approximately \$125,066,000.

### NOTE 11 – ACCRUED LANDFILL CLOSURE AND LONG-TERM CARE COSTS

State and federal laws and regulations require the County to place a final cover on its landfill sites when it stops accepting waste and to perform certain maintenance and monitoring functions at the sites for twenty to thirty years after closure.

### NOTE 11 - ACCRUED LANDFILL CLOSURE AND LONG-TERM CARE COSTS

Although closure and long-term care costs will be paid only near or after the date the landfills stop accepting waste, the County reports a portion of these closure and long-term care costs as an operating expense in each period based on landfill capacity used as of each balance sheet date. The \$18,282,810 reported as landfill closure and long-term care liability at September 30, 2019, represents the cumulative amounts reported to date based on the use of the following estimated capacity of the landfills:

Central Landfill Phase II, Cells 1, 2, & 3	72.57%
Class III Landfill	100%
Huntington Landfill	100%
Central Landfill Phase I	100%

The County will recognize the remaining estimated cost of closure and long-term care of \$6,231,085 as the remaining estimated capacity is used (estimated to be 8.8 years for Central Landfill Phase II, Cells 1, 2, & 3). These amounts are based on what it would cost to perform all closure and long-term care in 2019. Actual costs may be higher or lower due to inflation, deflation, changes in technology, or changes in regulations.

Additionally, the Florida Department of Environmental Protection (D.E.P.) requires that landfill operators escrow landfill long-term maintenance costs in addition to closure costs, in an amount sufficient to cover the following year's long-term care costs. The County has escrowed \$7,306,828 to cover D.E.P.'s landfill post-closure maintenance cost requirements and closure costs of current operating landfills, as of September 30, 2019. This is shown as restricted cash and equivalents and restricted investments of the business-type activities in the accompanying financial statements.

### NOTE 12 – STATE OF FLORIDA PENSION PLANS

### **Defined Benefit Plans**

The County participates in two defined benefit pension plans that are administered by the State of Florida, Department of Management Services, Division of Retirement. The plans provide retirement, disability or death benefits to retirees or their designated beneficiaries. Chapter 121, Florida Statutes, establishes the authority for benefit provisions. Changes to the law can only occur through an act of the Florida Legislature. The State of Florida issues a publicly available financial report that includes financial statements and required supplementary information for the plans. That report is available from the Florida Department of Financial services website at (<a href="https://www.dms.myflorida.com">www.dms.myflorida.com</a>).

The Florida Retirement System (FRS) Pension Plan is a cost-sharing, multiple-employer defined benefit pension plan with a Deferred Retirement Option Program (DROP) available for eligible employees. The FRS was established and is administered in accordance with Chapter 121, Florida Statutes. Retirees receive a lifetime pension benefit with joint and survivor payment options.

### NOTE 12 - STATE OF FLORIDA PENSION PLANS

FRS membership is compulsory for employees filling regularly established positions in a state agency, county agency, state university, state college, or district school board, unless restricted from FRS membership under Sections 121.053 and 121.122, Florida Statutes, or allowed to participate in a defined contribution plan in lieu of FRS membership.

Participation by cities, municipalities, special districts, charter schools and metropolitan planning organizations is optional.

The Retiree Health Insurance Subsidy (HIS) Program is a cost-sharing, multiple-employer defined benefit pension plan established and administered in accordance with Section 112.363, Florida Statutes. The benefit is a monthly payment to assist retirees of the state-administered retirement systems in paying their health insurance costs. To be eligible to receive a HIS benefit, a retiree under one of the state administered retirement systems must provide proof of eligible health insurance coverage, which can include Medicare.

### **Benefits Provided**

Benefits under the FRS Pension Plan are computed on the basis of age and/or years of service, average final compensation, and service credit. Credit for each year of service is expressed as a percentage of the average final compensation. For members initially enrolled before July 1, 2011, the average final compensation is the average of the five highest fiscal years' earnings; for members initially enrolled on or after July 1, 2011, the average final compensation is the average of the eight highest fiscal years' earnings. The total percentage value of the benefit received is determined by calculating the total value of all service, which is based on the retirement plan and/or class to which the member belonged when the service credit was earned.

Eligible retirees and beneficiaries receive a monthly HIS payment equal to the number of years of service credited at retirement multiplied by \$5. The minimum payment is \$30 and the maximum payment is \$150 per month, pursuant to Section 112.363, Florida Statutes.

### Contributions

The contribution requirements of plan members and the County are established and may be amended by the Florida Legislature. Employees are required to contribute 3.00% of their salary to the FRS Pension Plan. The County's contribution rates as of September 30, 2019, were as follows:

	FRS	HIS
Regular Class	6.81%	1.66%
Special Risk Class	23.82%	1.66%
Senior Management	23.75%	1.66%
Elected Officials	47.16%	1.66%
DROP from FRS	12.94%	1.66%

The County's contributions for the year ended September 30, 2019, were \$4,005,301 to the FRS and \$450,873 to the HIS.

### NOTE 12 – STATE OF FLORIDA PENSION PLANS

### Pension Liabilities and Pension Expense

At September 30, 2019, the County reported a liability for its proportionate shares of the net pension liability of the FRS Pension Plan and the HIS Program. The net pension liabilities were measured as of June 30, 2019. The County's proportions of the net pension liabilities were based on the County's share of contributions to the pension plans relative to the contributions of all participating entities, actuarially determined.

	 FRS	 HIS
Net Pension Liability	\$ 42,742,966	\$ 8,834,244
Proportion at: Current Measurement Date Prior Measurement Date	0.1241135% 0.1253707%	0.0789547% 0.0797470%
Pension expense (benefit)	\$ 10,313,445	\$ 605,876

### <u>Deferred Outflows/Inflows of Resources Related to Pensions</u>

At September 30, 2019, the County reported deferred outflows of resources and deferred inflows of resources related pension from the following sources:

	FRS					HIS		
		Deferred		Deferred		Deferred		Deferred
		Outflows	Inflows		Outflows			Inflows
	0	f Resources	of Resources		of Resources		of Resource	
Differences between expected and actual experience	\$	2,535,208	\$	(26,526)	\$	107,302	\$	(10,817)
Changes of assumptions		10,978,233		-	1	,022,922		(722,039)
Net difference between projected and actual								
earnings on pension plan investments		-	(	(2,364,764)		5,701		-
Changes in proportion and differences between								
employer contributions and proportionate share								
of contributions		852,740	(	(1,345,757)		305,007		(598,661)
Employer contributions subsequent to the								
measurement date		1,050,947		<u> </u>		115,987		
Total	\$	15,417,128	\$ (	(3,737,047)	\$1	,556,919	\$ (	1,331,517)

### NOTE 12 – STATE OF FLORIDA PENSION PLANS

Deferred outflows of resources related to employer contributions paid subsequent to the measurement date and prior to the employer's fiscal year end will be recognized as a reduction of the net pension liability in the reporting period ending September 30, 2020. Other pension-related amounts reported as deferred outflows of resources and deferred inflows of resources will be recognized in pension expense as follows:

Year Ending			
September 30,	FRS		HIS
2020	\$ \$ 3,898,259		\$ 100,091
2021	1,138,034		57,663
2022	2,820,503		19,404
2023	2,120,046		(105,696)
2024	525,925		(11,208)
Thereafter	126,367		49,161
Total	\$ 10,629,134		\$ 109,415

### **Actuarial Assumptions**

The total pension liability for each of the defined benefit plans was measured as of June 30, 2019. The total pension liability for the FRS Pension Plan was determined by an actuarial valuation dated July 1, 2019. For the HIS Program, actuarial valuations are conducted biennially. The July 1, 2018 HIS valuation is the most recent actuarial valuation and was used to develop the total pension liability at June 30, 2019 using standard actuarial rollforward procedures. The individual entry age normal actuarial cost method was used for each plan, along with the following significant actuarial assumptions:

	<u>FRS</u>	<u>HIS</u>
Inflation	2.60%	2.60%
Salary Increases	3.25%	3.25%
Investment rate of return	6.90%	N/A
Discount Rate	6.90%	3.50%

Mortality assumptions for the FRS Pension Plan were based on the PUB2010 with Scale MP-2018. Mortality assumptions for the HIS Program were based on the Generational RP-2000 with Projection Scale BB.

### NOTE 12 – <u>STATE OF FLORIDA PENSION PLANS</u>

For both plans, the actuarial assumptions used were based on the results of an actuarial experience study for the period July 1, 2013, through June 30, 2018.

The following changes in key actuarial assumptions occurred in 2019:

FRS: The discount rate and the long-term expected rate of return used to determine the total pension liability decreased from 7.00% to 6.90%.

HIS: The discount rate and the municipal bond index rate used to determine the total pension liability decreased from 3.87% to 3.50%.

The long-term expected investment rate of return was not based on historical returns, but instead was based on a forward-looking capital market economic model. Each asset class assumption is based on a consistent set of underlying assumptions, and includes an adjustment for the inflation assumption. For the FRS Pension Plan, the table below summarizes the consulting actuary's assumptions based on long-term target asset allocation.

		Annual	Compound Annual
	Target	Arithmetic	(Geometric)
Asset Class	Allocation	Return	Return
Cash	1.00%	3.30%	3.30%
Fixed Income	18.00%	4.10%	4.10%
Globabl Equity	54.00%	8.00%	6.80%
Real estate	10.00%	6.70%	6.10%
Private equity	11.00%	11.20%	8.40%
Strategic Investments	6.00%	5.90%	5.70%
	100.00%		

#### Discount Rate

The discount rate used to measure the total pension liability for the FRS Pension Plan was 6.90%. FRS' fiduciary net position was projected to be available to make all projected future benefit payments of current active and inactive employees. Therefore, the discount rate for calculating the total pension liability is equal to the long-term expected rate of return.

Because the HIS Program is essentially funded on a pay-as-you-go basis, a municipal bond rate of 3.50% was used to determine the total pension liability for the program. The Bond Buyer General Obligation Bond 20-Bond Municipal Bond Index was used as the applicable municipal bond index.

### NOTE 13 – STATE OF FLORIDA PENSION PLANS

### Sensitivity Analysis

The following tables demonstrate the sensitivity of the net pension liability to changes in the discount rate. The sensitivity analysis shows the impact to the County's proportionate share of the net pension liability if the discount rate was 1.00% higher or 1.00% lower than the current discount rate.

	,	FRS			HIS		
	Current			Current			
	1% Decrease	Discount Rate	1% Increase	1% Decrease	Discount Rate	1% Increase	
	(5.90%)	(6.90%)	(7.90%)	(2.50%)	(3.50%)	(4.50%)	
Employer's proportionate							
share of the net							
pension liability	\$ 73,888,356	\$42,742,966	\$16,731,298	\$10,084,742	\$ 8,834,244	\$ 7,792,720	

### Pension Plans' Fiduciary Net Position

Detailed information about the pension plans' fiduciary net position is available in the State's separately issued financial reports.

#### Defined Contribution Plan

Pursuant to Chapter 121, Florida Statutes, the Florida Legislature created the Florida Retirement Investment Plan ("FRS Investment Plan"), a defined contribution pension plan qualified under Section 401(a) of the Internal Revenue Code. The FRS Investment Plan is an alternative available to members of the Florida Retirement System in lieu of the defined benefit plan. There is a uniform contribution rate covering both the defined benefit and defined contribution plans, depending on membership class. Required employer contributions made to the plan during the year ended September 30, 2019, totaled \$620,101.

### NOTE 13 – OTHER POST-EMPLOYMENT BENEFITS (OPEB)

#### Plan Description

Pursuant to a resolution of the Board of County Commissioners, the County provides health care and life insurance benefits for retired employees. The single-employer defined benefit plan for post-employment benefits other than pension benefits (OPEB Plan) is administered by the Board of County Commissioners. The County can amend the benefit provisions provided by the OPEB plan. Funding for the OPEB Plan is on a pay-as-you-go basis from the County's general assets when due. No assets are accumulated in a trust that meets the criteria in paragraph 4 of Statement 75.

### NOTE 13 – OTHER POST-EMPLOYMENT BENEFITS (OPEB)

### Benefits Provided

The OPEB Plan provides a health insurance subsidy for retirees and eligible dependents of the Board of County Commissioners, Clerk of Court, Supervisor of Elections, Property Appraiser, Sheriff, and Tax Collector. Additionally, life insurance benefits are available to retirees at the cost paid by the County for active employees. Life insurance benefits are \$10,000 or \$20,000.

The health insurance subsidy is provided to retirees with at least six years of service who retire and begin receiving benefits from the Florida Retirement System (FRS). Retirees must maintain health care coverage after employment to be eligible for the subsidy. The amount of monthly subsidy is based on the number of years of total service with the County or Constitutional Officer and is equal to four dollars a month for each year of service. The minimum monthly subsidy is \$24 and the maximum monthly subsidy is \$120 for employees that retire with 30 or more years of service.

Pursuant to the provisions of Section 112.0801 Florida Statutes any employee who retires and immediately begins receiving FRS benefits has the option of paying premiums to continue in the County's healthcare plan at the same group rate that is applicable to active employees. The retiree pays 100% of the blended group rate premium less the subsidy mentioned above, therefore receiving an implicit subsidy.

The plan does not issue separate stand-alone financial reports.

### **Contributions**

The contribution requirements of plan members are established each year during open enrollment when rates are set by insurance providers. Contributions are not based on a measure of pay. Contributions are accounted for in the County's Group Insurance Reserve Fund. County retiree plan members receiving benefits contribute to pay-as-you-go financing depending on the family members covered and the plan selected.

### Employees Covered by benefit terms

At September 30, 2019, the following employees were covered by the benefit terms:

Active Employees	578
Retirees	<u>161</u>
Total	739

### NOTE 13 – OTHER POST-EMPLOYMENT BENEFITS

### **Total OPEB Liability**

At September 30, 2019, The County reported a total OPEB liability of \$2,577,182. The OPEB liability was measured as of September 30, 2018, and was determined by an actuarial valuation as of September 30, 2018.

### Actuarial Assumptions and Other Inputs

The total OPEB liability in the September 30, 2019 actuarial valuation was determined using the following actuarial assumptions and other inputs, applied to all periods included in the measurement, unless otherwise specified:

Inflation	2.30%
Salary Increases	3.25%, including inflation
Healthcare cost Trend Rates	Under 65 years of age: 4.30% for 2018, increasing to 4.80% in 2037. The ultimate rate of 3.90% begins in 2073.
	64 years and older: 4.90% for 2018, increasing to 5.50% in 2037. The ultimate rate of 4.0% begins in 2083.
	The dental trend is 2.97% each year.
Mortality	Rates were based on the RP-2000 Healthy Annuitant Mortality Table for Males or Females, as appropriate with adjustments for mortality improvements based on Scale AA.

The discount rate used to measure the total OPEB liability was 4.18%, which is based on the Bond Buyer General Obligation 20-Bond Municipal Index. An actuarial experience study has not yet been performed for the plan.

### Changes in the Total OPEB Liability

se/Decrease in OPEB Liability
\$ 2,675,035
192,642
101,398
(226,427)
 (165,466)
\$ 2,577,182
Total

### NOTE 13 – OTHER POST-EMPLOYMENT BENEFITS

Changes in assumptions or inputs reflect a change in the discount rate from 3.64% in 2018 to 4.18% in 2019.

### Sensitivity of the Total OPEB Liability to Changes in the Discount Rate

The following presents the total OPEB liability of Putnam County, calculated using the discount rate of 4.18%, as well as what Putnam County's total OPEB liability would be if it were calculated using a discount rate that is 1.0% lower (3.18%) or 1.0% higher (5.18%) than the current rate.

	Current					
	19	% Decrease	Di	scount Rate	1	% Increase
		(3.18%)		(4.18%)		(5.18%)
Total OPEB liability	\$	2,968,321	\$	2,577,182	\$	2,255,570

### Sensitivity of the Total OPEB Liability to Changes in the Healthcare Cost Trend Rates

The following presents the total OPEB liability of Putnam County, calculated using the current healthcare cost trend rate, as well as what Putnam County's total OPEB liability would be if it were calculated using trend rates that are 1.0% lower or 1.0% higher than the current rate.

	Current							
			Hea	althcare Cost				
	1% Decrease Trend			rend Rate	d Rate 1% Increase			
Total OPEB liability	\$	2,340,699	\$	2,577,182	\$	2,886,515		

### NOTE 13 – <u>OTHER POST-EMPLOYMENT BENEFITS</u>

### OPEB Expense and Deferred Outflows of Resources and Deferred Inflows of Resources

For the year ended September 30, 2019, the County recognized OPEB expense of \$247,825. At September 30, 2019, the County reported deferred outflows of resources and deferred inflows of resources related to OPEB from the following sources:

	Deferred Inflows of Resources		Deferred Outflows of Resources	
Differences between expected and actual experience	\$	-	\$	-
Changes of assumptions or other inputs		(382,701)		
Contributions made subsequent to to measurement date				303,000
Total	\$	(382,701)	\$	303,000

Amounts currently reported as deferred outflows of resources and deferred inflows of resources related to other postemployment benefits will be recognized in OPEB expense as follows:

Year ended September 30,	
2020	\$ (46,215)
2021	(46,215)
2022	(46,215)
2023	(46,215)
2024	(46,215)
Thereafter	 (151,626)
Total	\$ (382,701)

### NOTE 14 – RISK MANAGEMENT

### Public Entity Risk Pool

The County is exposed to various risks of loss related to general liability, personal injury, and errors and omissions. The County joined the Florida Association of Counties Trust (the "Trust"), a public entity risk pool currently operating as a common risk management and insurance program for several member counties. The County pays an annual premium to the Trust for its coverage. The premiums are designed to fund the liability risks assumed by the Trust and are based on certain actual exposures of each member. The premiums are paid from the Risk Management Fund, an Internal Service Fund.

### Self-Insurance Program – Worker's Compensation

As described below, the County administers a self-insurance program for worker's compensation coverage. Liabilities are reported if information prior to the issuance of the financial statements indicates that it is probable that a liability has been incurred at the date of the financial statements and the amount of the loss can be reasonably estimated, including an estimate for those incurred but not reported (IBNR). The 2019 IBNR estimate of \$883,026 is determined based on historical experience and current trends. The claims liabilities are shown at current dollar value.

The County provides worker's compensation insurance for its employees via the Risk Management Fund to account for and finance its self-insured risks of loss. The Risk Management Fund provides coverage up to a maximum of \$600,000 for each occurrence. The County purchases commercial insurance for claims in excess of coverage provided by the fund. Settlements have not exceeded insurance coverage for the last three years.

All appropriate funds of the County participate in the program and make payments to the Risk Management Fund to pay prior and current year claims and to establish a reserve for losses.

Changes in the fund's claims liability were:

	Beginning of Fiscal Year Liability	Claims Incurred and Changes in Estimates	Claims Payments	End of Fiscal Year Liability	Due Within One Year
2017-2018	1,107,392	1,447,273	(1,102,373)	1,452,292	952,292
2018-2019	1,452,292	2,244,183	(1,529,967)	2,166,508	1,666,508

### NOTE 14 - RISK MANAGEMENT

### Group Insurance

The County purchases health, life and accidental death and dismemberment insurance for its employees via the Group Insurance Reserve Fund (an Internal Service Fund). The County is "fully insured" and has no liability for claims above the monthly premiums charged by the commercial insurer. Settled claims have not exceeded commercial coverage in any of the past three fiscal years. All funds of the County participate in the program and make payments to the Group Insurance Reserve Fund to pay the premiums.

### NOTE 15 - COMMITMENTS AND CONTINGENCIES

At September 30, 2019, the County was committed under signed contracts for approximately \$1,250,500 of road construction, resurfacing and engineering work and \$295,400 for building and other construction projects.

The County is party to lawsuits and claims arising out of the normal conduct of its activities. While the results of the lawsuits and claims against the County cannot be predicted with certainty, management does not expect that these matters will have a material adverse effect on the financial position of the County.

### NOTE 16 - NET POSITION RESTRICTED BY ENABLING LEGISLATION

The government-wide statement of net position reports \$16,557,775 of restricted net position, of which \$6.35 million is restricted by enabling legislation.

### NOTE 17 - SPECIAL ITEMS

In March 2019, the Putnam County Port Authority sold a magnet building with land in the business park for \$750,000. The building was purchased in 2006 and had a net book value of \$1,586,813 resulting in a loss of \$836,813 on disposal.

### NOTE 18 - DEFICIT BALANCES - INDIVIDUAL FUNDS

At September 30, 2019, two Internal Service Funds, the Fleet Maintenance Fund and the Risk Management Fund, reflected deficit net positions of \$18,044 and \$415,853, respectively. County Management anticipates that future rate increases for services rendered will eliminate these deficits in the following year.

#### Putnam County, Florida Notes to Financial Statements September 30, 2019

#### NOTE 19 – <u>FUND BALANCE CLASSIFICATIONS</u>

A schedule of County fund balances is provided as follows:

	Major	Governmental F			
	General Fund	Road Projects Fund	Better Place Plan Fund	Total Non-Major Governmental Funds	Total Governmental Funds
FUND BALANCES:					
Restricted for:					
Debt Service	-	-	-	688,541	688,541
Better Place Plan - Capital Projects	-	-	6,305,845	-	6,305,845
Fishing Improvement	-	-	-	400,226	400,226
Fire Protection	-	-	-	1,062,737	1,062,737
Law Enforcement	31,589	-	-	34,519	66,108
Court Improvements	-	-	-	1,410,586	1,410,586
Drivers Education	-	-	-	250,186	250,186
Court Article V Support	-	-	-	6,531	6,531
Court Technology	-	-	-	261,383	261,383
Crime Prevention	-	-	-	44,856	44,856
E911 System	-	-	-	89,004	89,004
Tourist Development	-	-	-	1,272,940	1,272,940
Communication Improvement	-	-	-	45,441	45,441
Economic Development	-	-	-	25,371	25,371
MSBU Road Maintenance	-	-	-	777,088	777,088
Local Housing Assistance	-	-	-	1,340,731	1,340,731
Water Utilities	-	-	-	271,478	271,478
Interlachen Lakes Estates Lake Access	44,210	-	-	-	44,210
Federal Forfeiture - Law Enforcement	· -	-	-	310,954	310,954
Public Records Modernization	-	_	-	1,516,900	1,516,900
Voter Equipment and Education	-	-	-	44,747	44,747
Road Projects	-	1,093,290	_	-	1,093,290
Committed to:					
Commissary - Inmate Benefits	-	-	-	545,188	545,188
Assigned to:					
Subsequent Year's Expenditures	11,200,000	-	-	-	11,200,000
Road and Bridge Maintenance	-	-	-	1,547,946	1,547,946
Unassigned:	5,095,012				5,095,012
Total Fund Balances	\$16,370,811	\$1,093,290	\$6,305,845	\$ 11,947,353	\$35,717,299

#### Putnam County, Florida Notes to Financial Statements September 30, 2019

#### NOTE 20 - SUBSEQUENT EVENTS

In March 2020, the World Health Organization made the assessment that the outbreak of a novel coronavirus (COVID-19) can be characterized as a pandemic. As a result, uncertainties have arisen that may have a significant negative impact on the operating activities and results of the County. The occurrence and extent of such an impact will depend on future developments, including (i) the duration and spread of the virus, (ii) government quarantine measures, (iii) voluntary and precautionary restrictions on travel or meetings, (iv) the effects on the financial markets, and (v) the effects on the economy overall, all of which are uncertain. The financial statement impact cannot be reasonably estimated at this time as the duration of the effects of the pandemic is uncertain.

**REQUIRED SUPPLEMENTARY INFORMATION** 

	Budgeted	Amounts	Actual	Variance With Final
	Original	<u>Final</u>	Amounts	Budget
REVENUES				
Taxes	\$ 34,639,945	\$ 34,639,945	\$ 35,143,764	\$ 503,819
Licenses and Permits	489,000	489,000	670,716	181,716
Intergovernmental	9,193,271	9,554,622	12,666,381	3,111,759
Charges for Services	6,012,674	6,010,545	5,999,678	(10,867)
Fines and Forfeitures	55,700	103,439	77,730	(25,709)
Miscellaneous	215,429	226,597	791,194	564,597
TOTAL REVENUES	50,606,019	51,024,148	55,349,463	4,325,315
EXPENDITURES				
Current:				
General Government	14,249,916	14,328,527	13,412,033	916,494
Public Safety	29,125,706	29,801,115	28,520,559	1,280,556
Physical Environment	397,118	606,294	536,372	69,922
Transportation	30,000	30,000	47,105	(17,105)
Economic Environment	419,841	411,036	398,056	12,980
Human Services	2,808,563	2,810,563	2,372,310	438,253
Culture and Recreation	3,804,642	3,908,642	1,676,174	2,232,468
Court Related	1,271,478	1,272,753	1,263,448	9,305
Reserve for Contingencies	7,291,440	6,299,703	-	6,299,703
Debt Service:	45.000	45.000	45.000	
Principal Retirement	45,392	45,392	45,392	-
Interest and Fiscal Charges	15,434	15,434	15,434	
TOTAL EXPENDITURES	59,459,530	59,529,459	48,286,883	11,242,576
EXCESS (DEFICIENCY) OF REVENUES				
OVER EXPENDITURES	(8,853,511)	(8,505,311)	7,062,580	15,567,891
OTHER FINANCING SOURCES (USES)				
Transfers In	1,015,354	1,015,354	820,091	(195,263)
Transfers Out	(899,344)	(1,247,544)	(902,253)	345,291
Debt Issued	1,366,875	1,366,875		(1,366,875)
TOTAL OTHER FINANCING SOURCES				
(USES)	1,482,885	1,134,685	(82,162)	(1,216,847)
NET CHANGE IN FUND BALANCES	(7,370,626)	(7,370,626)	6,980,418	14,351,044
FUND BALANCES -				
BEGINNING OF YEAR	7,370,626	7,370,626	9,390,393	2,019,767
FUND BALANCES - END OF YEAR	\$ -	\$ -	\$ 16,370,811	\$ 16,370,811

## Putnam County, Florida Notes to Schedule of Revenues, Expenditures and Changes in Fund Balances Budget and Actual For the Year Ended September 30, 2019

#### Basis of Budgetary Accounting

Annual budgets are legally adopted for governmental funds, hereafter described, on a basis consistent with generally accepted accounting principles.

The following procedures are used in establishing the budgetary data reflected in the financial statements:

Prior to June 1, constitutional officers, with the exception of the office of the Tax Collector, submit tentative budgets for the operations of their offices to the Board. Budgets for the operations of the office of the Tax Collector are submitted to the Department of Revenue for approval. Additionally, the Property Appraiser submits his budget to the Department of Revenue for approval prior to the submission to the Board.

Prior to July 15, the County Administrator/Budget Officer submits to the Board a proposed operating budget for the fiscal year commencing the following October 1. The operating budget includes proposed expenditures and the means of financing them. Public hearings are conducted by the Board to obtain taxpayer comments. Prior to October 1, the budget is legally enacted through passage of a resolution. All budget appropriations lapse at year-end.

As required by Florida Statutes, Sections 218.35 and 28.36, the Clerk of Circuit Court prepares his annual budget in two parts:

The budget relating to the state court system, which is filed with the Clerks of Court Operations Corporation and the budget relating to the requirements of the Clerk as Clerk of the Board of County Commissioners, County Auditor, County Recorder and Custodian or Treasurer of all County funds and other county-related duties.

County Departments of the Clerk's Office are budgeted with appropriations from the Board of County commissioners. All excess fees (unspent revenues) along with Clerk investment earnings on Board funds are remitted to the Board of County Commissioners on or before October 31st of each year.

Florida Statutes provide that it is unlawful to make expenditures that exceed the total amount budgeted for each fund. Therefore, the fund level is the legal level of control for budget considerations. Chapter 129, Florida Statutes, governs the manner in which the budget may be legally amended once it has been approved. Pursuant to Chapter 129, only the Board of County Commissioners can approve budget amendments that change the total approved budget appropriation of an individual fund. The County Administrator/Budget Officer and Department managers can transfer appropriations within the budget, but cannot change the total appropriation of an individual fund without the approval of the Board of County Commissioners.

Pursuant to the provisions of Chapter 129, Florida Statutes, the amount that the County may appropriate is limited to ninety-five (95%) percent of estimated revenues. In order to present a conservative as well as balanced budget, the County presents only ninety-five (95%) percent of estimated revenues.

## Putnam County, Florida Notes to Schedule of Revenues, Expenditures and Changes in Fund Balances Budget and Actual For the Year Ended September 30, 2019

Appropriations from the reserve for contingencies may be made to increase the appropriation for any particular expenditure in the same fund, or to create an appropriation in the fund for any lawful purpose, but no expenditures shall be charged directly to the reserve for contingencies.

A receipt of a nature or from a source not anticipated in the budget and received for a particular purpose, including but not limited to grants, donations, gifts, or reimbursements for damages, may, by resolution of the Board be recorded in its minutes, be appropriated and expended for that purpose, in addition to the appropriations and expenditures provided for in the budget. Such receipts and appropriations shall be added to the budget of the proper fund.

Supplemental appropriations funded from sources not described above, require public hearings and action by the Board in the same manner as adopting the original budget.

(concluded)

## Putnam County, Florida Schedule of Changes in the County's Total OPEB Liability and Related Ratios For the Year Ended September 30, 2019 Last 10 Fiscal Years\*

	2019		 2018
Total OPEB Liability - beginning	\$	2,675,035	\$ 2,731,745
Changes for the year:			
Service cost		192,642	211,926
Interest		101,398	88,028
Changes in assumptions or inputs		(226,427)	(225,552)
Benefit payments		(165,466)	 (131,112)
Total OPEB Liability - ending	\$	2,577,182	\$ 2,675,035
Covered employee payroll	\$	26,091,587	\$ 25,491,810
Total OPEB liability as a percentage of covered-employee payroll		9.88%	10.49%

#### Notes to schedules:

Changes in assumptions or inputs reflect a change in the discount rate from 3.64% in 2018 to 4.18% in 2019.

<sup>\*</sup>GASB Statement No. 75 was implemented in 2018. Until a full 10-year trend is compiled, information for those years for which it is available will be presented.

### Putnam County, Florida Schedules of Proportionate Share of Net Pension Liability Last 10 Fiscal Years\*

Florida Retirement System	2019	2018	2017	2016	2015
Employer's proportion of the net pension liability (asset)	0.1241135%	0.1253707%	0.1259494%	0.1302864%	0.1255929%
Employer's proportionate share of the net					
pension liability (asset)	\$ 42,742,966	\$ 37,762,297	\$ 37,254,999	\$ 32,897,416	\$ 16,222,010
Employer's covered payroll**	\$ 26,901,444	\$ 26,091,587	\$ 25,491,810	\$ 25,570,176	\$ 25,105,924
Employer's proportionate share of the net pension liability (asset) as a percentage					
of its covered payroll	158.89%	144.73%	146.14%	128.66%	64.61%
Plan fiduciary net position as a percentage	02.640/	04.269/	02.00%	0.4.000/	02.00%
of the total pension liability	82.61%	84.26%	83.89%	84.88%	92.00%
Health Insurance Subsidy Program	2019	2018	2017	2016	2015
Employer's proportion of the net pension liability (asset)	0.0789547%	0.0797470%	0.0798985%	0.0826718%	0.0825509%
Employer's proportionate share of the net					
pension liability (asset)	\$ 8,834,244	\$ 8,440,515	\$ 8,543,115	\$ 9,635,055	\$ 8,414,610
Employer's covered payroll**	\$ 26,901,444	\$ 26,091,587	\$ 25,491,810	\$ 25,570,176	\$ 25,105,924
Employer's proportionate share of the net pension liability (asset) as a percentage					
of its covered payroll	32.84%	32.35%	33.51%	37.68%	33.52%
Plan fiduciary net position as a percentage of the total pension liability					

#### Notes to schedules:

<sup>\*</sup>The amounts presented for each fiscal year were determined as of the measurement date, which was June 30th of the current fiscal year.

<sup>\*</sup>GASB Statement No. 68 was implemented in 2015. Until a full 10-year trend is compiled, information for those years for which it is available will be presented.

<sup>\*\*</sup>Covered payroll Includes defined benefit plan actives, investment plan members, and members in DROP for the measurement period ending June 30, 2019.

### Putnam County, Florida Schedules of Employer Pension Contributions Last 10 Fiscal Years

Florida Retirement System	2019		2018	2017	2016	2015
Contractually required contribution	\$ 4,005,301	. \$	3,511,262	\$ 3,357,991	\$ 3,248,814	\$ 3,108,405
Contributions in relation to the contractually required contribution	4,005,301		3,511,262	3,357,991	3,248,814	3,108,405
Contribution deficiency (excess)	\$ -	. \$	-	\$ -	\$ -	\$ 
Employer's covered payroll *	\$27,188,362	\$	25,832,377	\$ 25,880,178	\$ 25,687,995	\$ 25,442,040
Contributions as a percentage of covered payroll	14.73%	6	13.59%	12.98%	12.65%	12.22%
Health Insurance Subsidy Program	2019		2018	2017	2016	2015
Contractually required contribution	\$ 450,873	\$	420,584	\$ 429,079	\$ 426,360	\$ 344,803
Contributions in relation to the contractually required contribution	450,873		420,584	429,079	426,360	344,803
Contribution deficiency (excess)	\$ -	. \$	-	\$ -	\$ -	\$ 
Employer's covered payroll *	\$27,188,362	. \$	25,832,377	\$ 25,880,178	\$ 25,687,995	\$ 25,442,040
Contributions as a percentage of covered payroll	1.66%	6	1.63%	1.66%	1.66%	1.36%

#### Notes to schedules:

GASB Statement No. 68 was implemented in 2015. Until a full 10-year trend is compiled, information for those years for which it is available will be presented.

<sup>\*</sup> Covered payroll includes defined benefit plan actives, investment plan members, and members in DROP for the fiscal year ended September 30, 2019.

**SUPPLEMENTARY INFORMATION** 

#### **GENERAL FUND BY CATEGORY**

The six categories shown below together represent the General Fund, the primary operating fund of the County.

**General Fund—Board of County Commissioners** – To account for the revenues and expenditures of the Board of County Commissioners (BOCC) portion of the General Fund—which are activities that benefit all County residents. Countywide activities include Administration, County Attorney, Human Resources, Information Technology, Emergency Management and Emergency Medical Services, Parks and Recreation, and certain payments to Constitutional Officers and nonprofit agencies.

**General Fund—Sheriff** – To account for the revenues and expenditures necessary to carry out the duties and obligations of the Sheriff as specified in Section 30.15, Florida Statutes. The funds for the Sheriff's operation are received from the BOCC pursuant to Section 30.49, Florida Statutes.

**General Fund—Clerk of Circuit Court** – To account for revenues and expenditures of the Clerk of Circuit Court whose responsibilities include: County recorder for official records of Putnam County; accountant for the BOCC, custodian of all County funds, County auditor, and keeping BOCC records and meeting minutes as ex-officio Clerk to the Board of County Commissioners; as well as court-related activities that are not accounted for in the "Clerk of Circuit Court – Court Fund and Public Records Modernization Funds."

**General Fund—Tax Collector** – To account for revenues and expenditures of the Tax Collector pursuant to Section 197, Florida Statutes.

**General Fund—Property Appraiser** – To account for revenues and expenditures of the Property Appraiser in the performance of Constitutional responsibilities. These responsibilities include determining the assessed value of all real and tangible property within the County, maintaining associated financial and property records, and providing the Tax Collector with the certified value of real and tangible property and tax millage levied by the respective taxing authorities.

**General Fund—Supervisor of Elections** – To account for revenues and expenditures of the Supervisor of Elections in the performance of Constitutional responsibilities pursuant to Chapters 97 through 102, Florida Statutes. The funds for the Supervisor of Elections' operation are received from the BOCC pursuant to Section 129.202, Florida Statutes.

# Putnam County, Florida Combining Balance Sheet Board and Officer General Funds For the Year Ended September 30, 2019

	Board of			
	County		Clerk of	Tax
	Commissioners	Sheriff	Circuit Court	Collector
	Sub-fund	Sub-fund	Sub-fund	Sub-fund
<u>ASSETS</u>				
Cash and Equivalents	\$13,061,505	\$ 1,364,177	\$ 890,236	\$ 510,777
Receivables, net	2,006,046	1,784	2,549	1,246
Due From Other Funds	2,823,003	-	-	-
Due From Other Governments	1,437,369	-	50,195	148
Other Assets		1,825	8,221	1,160
TOTAL ASSETS	19,327,923	1,367,786	951,201	513,331
LIABILITIES, DEFERRED OUTFLOWS, AND FUND BALANCES				
LIABILITIES				
Accounts Payable and				
Accrued Liabilities	672,806	250,397	219,828	50,989
Retainage and Capital				
Related Liabilities	4,716	-	-	-
Due to Other Funds	-	1,085,800	60,035	402,127
Due to Other Governments	36,444	-	484,472	32,801
Customer Deposits	18,089		186,866	
TOTAL LIABILITIES	732,055	1,336,197	951,201	485,917
DEFERRED INFLOWS OF RESOURCES				
Revenues - unavailable	2,256,646	-	-	27,414
FUND BALANCES				
Restricted	44,210	31,589	-	-
Assigned	11,200,000	-	-	-
Unassigned	5,095,012			
TOTAL FUND BALANCES	16,339,222	31,589		
TOTAL LIABILITIES, DEFERRED				
INFLOWS OF RESOURCES				
AND FUND BALANCES	\$19,327,923	\$ 1,367,786	\$ 951,201	\$ 513,331

#### Putnam County, Florida Combining Balance Sheet Board and Officer General Funds For the Year Ended September 30, 2019

ASSETS	Property Appraiser General Sub-Fund		Supervisor of Elections General Sub-Fund		Interfund Eliminations & Consolidations	Total General <u>Fund</u>
Cash and Equivalents	\$	150,053	\$	107,775	\$ -	\$16,084,523
Receivables, net	Ψ	-	Ψ	-	Ψ -	2,011,625
Due From Other Funds		_		_	(1,648,003)	1,175,000
Due From Other Governments		_		_	-	1,487,712
Other Assets		4,302		-		15,508
TOTAL ASSETS		154,355		107,775	(1,648,003)	20,774,368
LIABILITIES, DEFERRED OUTFLOWS AND FUND BALANCES						
LIABILITIES						
Accounts Payable and						
Accrued Liabilities		22,560		31,982	-	1,248,562
Retainage and Capital						
Related Liabilities		-		-	-	4,716
Due to Other Funds		131,795		75,793	(1,648,003)	107,547
Due to Other Governments		-		-	-	553,717
Customer Deposits		-		-		204,955
TOTAL LIABILITIES		154,355		107,775	(1,648,003)	2,119,497
	_					
DEFERRED INFLOWS OF RESOURCE: Revenues - unavailable	<u> </u>	_		_	_	2,284,060
Neveriues - uriavaliable		_		_	_	2,204,000
FUND BALANCES						
Restricted		-		-	-	75,799
Assigned		-		-	-	11,200,000
Unassigned		-		-		5,095,012
TOTAL FUND BALANCES		_		_		16,370,811
TOTAL LIABILITIES, DEFERRED						
INFLOWS OF RESOURCES	<b>.</b>	454.055	_	107	<b>4 (4 0 10 005)</b>	<b>400 77</b> 4 000
AND FUND BALANCES	\$	154,355	\$	107,775	\$ (1,648,003)	\$20,774,368

	Board of County Commissioners			Sheriff			
		Sub-fund		Sub-fund			
	Budgeted	l Amounts	Actual	Budgeted	l Amounts	Actual	
	<u>Original</u>	Final	<u>Amounts</u>	<u>Original</u>	Final	Amounts	
<u>REVENUES</u>							
Taxes	\$ 34,639,945	\$ 34,639,945	\$ 35,143,764	\$ -	\$ -	\$ -	
Licenses and Permits	489,000	489,000	670,716	-	-	-	
Intergovernmental	8,891,129	9,252,480	12,408,362	-	-	-	
Charges for Services	4,055,702	4,055,702	4,119,601	-	-	-	
Fines and Forfeitures	53,700	53,700	46,567	2,000	49,739	31,163	
Miscellaneous	185,007	196,175	616,157			127,698	
TOTAL REVENUES	48,314,483	48,687,002	53,005,167	2,000	49,739	158,861	
<u>EXPENDITURES</u>							
Current:							
General Government	8,157,667	8,235,247	7,793,045	-	-	-	
Public Safety	7,901,725	8,218,044	7,835,812	21,223,981	21,583,071	20,684,747	
Physical Environment	397,118	606,294	536,372	-	-	-	
Transportation	30,000	30,000	47,105	-	-	-	
Economic Environment	419,841	411,036	398,056	-	_	-	
Human Services	2,808,563	2,810,563	2,372,310	-	-	-	
Culture and Recreation	3,804,642	3,908,642	1,676,174	-	-	-	
Court Related	343,780	345,055	291,109	617,260	617,260	596,368	
Reserve for Contingencies	7,289,440	6,297,703	, -	· -	· -	, -	
Debt Service:							
Principal Retirement	45,392	45,392	45,392	_	_	-	
Interest and Fiscal Charges	15,434	15,434	15,434	-	-	<u>-</u>	
TOTAL EXPENDITURES	31,213,602	30,923,410	21,010,809	21,841,241	22,200,331	21,281,115	
EXCESS OF REVENUES OVER							
(UNDER) EXPENDITURES	17,100,881	17,763,592	31,994,358	(21,839,241)	(22,150,592)	(21,122,254)	
OTHER FINANCING SOURCES (USES)							
Transfers In	961,625	961,625	2,414,365	21,839,241	22,150,592	22,150,592	
Transfers Out	(26,800,007)	(27,462,718)	(27,441,091)		-	(1,015,552)	
Debt Issued	1,366,875	1,366,875	-			-	
TOTAL OTLIED FINIANCING							
TOTAL OTHER FINANCING	(04 474 507)	(25 124 210)	(25,026,726)	24 020 244	22 450 502	24 425 040	
SOURCES (USES)	(24,471,507)	(25,134,218)	(25,026,726)	21,839,241	22,150,592	21,135,040	
NET CHANGE IN FUND BALANCES	(7,370,626)	(7,370,626)	6,967,632	-	-	12,786	
FUND BALANCES -							
BEGINNING OF YEAR	7,370,626	7,370,626	9,371,590			18,803	
FUND BALANCES - END OF YEAR	\$ -	\$ -	\$ 16,339,222	\$ -	\$ -	\$ 31,589	

	Cle	Clerk of the Circuit Court Sub-fund			Tax Collector Sub-fund			
	Budgeted	l Amounts	Actual	Budgeted	l Amounts	Actual		
DEL/ENILIEO	<u>Original</u>	<u>Final</u>	<u>Amounts</u>	<u>Original</u>	Sub-fund Budgeted Amounts			
REVENUES Taxes	\$ -	\$ -	\$ -	\$ -	¢	¢		
Licenses and Permits	Ψ -	Ψ -	ψ - -	Ψ -	Ψ -	Ψ - -		
Intergovernmental	302,142	302,142	256,776		- -	_		
Charges for Services	457,000	457,000	441,573	2 610 669	2 610 669	2,598,817		
Fines and Forfeitures	-	-	-	_,0.0,000	_,0.0,000	_,000,011		
Miscellaneous	20,000	20,000	25,946	10,422	10,422	12,297		
TOTAL REVENUES	779,142	779,142	724,295	2,621,091	2,621,091	2,611,114		
EXPENDITURES								
Current:								
General Government	2,164,499	2,164,499	1,984,084	2,285,682	2,285,682	2,208,987		
Public Safety	-	-	, , -	-	-	· · ·		
Physical Environment	_	-	_	-	-	_		
Transportation	_	-	_	-	-	-		
Economic Environment	_	-	_	-	_	-		
Human Services	_	-	_	_	_	_		
Culture and Recreation	_	-	_	_	_	_		
Court Related	310,438	310,438	375,971	_	_	-		
Reserve for Contingencies	-	- · · · · · · · · · · · · · · · · · · ·	-	-	-	-		
Debt Service:								
Principal Retirement	_	-	_	-	-	-		
Interest and Fiscal Charges		-	-	-	-			
TOTAL EXPENDITURES	2,474,937	2,474,937	2,360,055	2,285,682	2,285,682	2,208,987		
EXCESS OF REVENUES OVER								
(UNDER) EXPENDITURES	(1,695,795)	(1,695,795)	(1,635,760)	335,409	335,409	402,127		
OTHER FINANCING SOURCES (USES)								
Transfers In	1,695,795	1,695,795	1,695,795	-	_	-		
Transfers Out	-	-	(60,035)	(335,409)	(335,409)	(402,127)		
Debt Issued	_			-	-	-		
TOTAL OTHER FINANCING								
SOURCES (USES)	1,695,795	1,695,795	1,635,760	(335,409)	(335,409)	(402,127)		
	1,090,790	1,090,790	1,000,700	(333,409)	(333,409)	(402, 127)		
NET CHANGE IN FUND BALANCES	-	-	-	-	-	-		
FUND BALANCES - BEGINNING OF YEAR	<del>-</del> _	<del>-</del> _			<del>-</del> _	<u>-</u> _		
FUND BALANCES - END OF YEAR	\$ -	\$ -	\$ -	\$ -	\$ -	\$ -		

		Property Appraise Sub-fund	r	Supervisor of Elections Sub-fund			
	Budgeted	l Amounts	Actual	Budgeted	l Amounts	Actual	
	<u>Original</u>	<u>Final</u>	<u>Amounts</u>	<u>Original</u>	<u>Final</u>	<u>Amounts</u>	
REVENUES -		•	•	•	•	•	
Taxes	\$ -	\$ -	\$ -	\$ -	\$ -	\$ -	
Licenses and Permits	-	-	-	-	-	1 042	
Intergovernmental	20.202	- 07 174	- 26.652	-	-	1,243	
Charges for Services Fines and Forfeitures	29,303	27,174	26,652	-	-	-	
Miscellaneous	-	-	5,173	-	-	3,923	
Miscellarieous	<u>-</u>		3,173			3,923	
TOTAL REVENUES	29,303	27,174	31,825			5,166	
EXPENDITURES							
Current:							
General Government	1,889,068	1,890,099	1,762,954	893,000	893,000	849,928	
Public Safety	-	-	-	-	-	-	
Physical Environment	-	-	-	-	-	-	
Transportation	-	-	-	-	-	-	
Economic Environment	-	-	-	-	-	-	
Human Services	-	-	-	-	-	-	
Culture and Recreation	-	-	-	-	-	-	
Court Related	-	-	-	-	-	-	
Reserve for Contingencies	-	-	-	2,000	2,000	-	
Debt Service:							
Principal Retirement	-	-	-	-	-	-	
Interest and Fiscal Charges		-	-	-	-		
TOTAL EXPENDITURES	1,889,068	1,890,099	1,762,954	895,000	895,000	849,928	
EXCESS OF REVENUES OVER							
(UNDER) EXPENDITURES	(1,859,765)	(1,862,925)	(1,731,129)	(895,000)	(895,000)	(844,762)	
OTHER FINANCING SOURCES (USES)							
Transfers In	1,859,765	1,862,925	1,862,924	895,000	895,000	895,000	
Transfers Out	-	-	(131,795)	-	-	(50,238)	
Debt Issued							
TOTAL OTHER FINANCING							
SOURCES (USES)	1,859,765	1,862,925	1,731,129	895,000	895,000	844,762	
NET CHANGE IN FUND BALANCES	-	-	-	-	-	-	
FUND BALANCES -							
BEGINNING OF YEAR	-	-	_	-	-	_	
FUND BALANCES - END OF YEAR	\$ -	\$ -	\$ -	\$ -	\$ -	\$ -	

		Subtotals		Elimina	Interfund Eliminations and consolidations  Budgeted Amounts Actual			
	Budgeted	I Amounts	Actual	Budgeted	l Amounts	Actual		
DEVENIUS O	<u>Original</u>	<u>Final</u>	<u>Amounts</u>	<u>Original</u>	<u>Final</u>	<u>Amounts</u>		
REVENUES	¢ 24.620.045	¢ 24 620 045	¢ 25 142 764	¢	\$ -	\$ -		
Taxes Licenses and Permits	\$ 34,639,945 489,000	\$ 34,639,945 489,000	\$ 35,143,764 670,716	\$ -	Ф -	Φ -		
	9,193,271	9,554,622	12,666,381	-	-	-		
Intergovernmental				(4 440 000)	(4.440.000)	- (4 496 06E)		
Charges for Services	7,152,674	7,150,545	7,186,643	(1,140,000)	(1,140,000)	(1,186,965)		
Fines and Forfeitures	55,700	103,439	77,730	-	-	-		
Miscellaneous	215,429	226,597	791,194		·			
TOTAL REVENUES	51,746,019	52,164,148	56,536,428	(1,140,000)	(1,140,000)	(1,186,965)		
EXPENDITURES								
Current:								
General Government	15,389,916	15,468,527	14,598,998	(1,140,000)	(1,140,000)	(1,186,965)		
Public Safety	29,125,706	29,801,115	28,520,559	-	-	-		
Physical Environment	397,118	606,294	536,372	-	-	-		
Transportation	30,000	30,000	47,105	-	_	_		
Economic Environment	419,841	411,036	398,056	-	-	-		
Human Services	2,808,563	2,810,563	2,372,310	-	_	_		
Culture and Recreation	3,804,642	3,908,642	1,676,174	-	_	_		
Court Related	1,271,478	1,272,753	1,263,448	-	_	_		
Reserve for Contingencies	7,291,440	6,299,703	,, <u>-</u>	-	_	-		
Debt Service:	, - ,	-,,						
Principal Retirement	45,392	45,392	45,392	<u>-</u>	-	<u>-</u>		
Interest and Fiscal Charges	15,434	15,434	15,434	-	-	-		
TOTAL EXPENDITURES	60,599,530	60,669,459	49,473,848	(1,140,000)	(1,140,000)	(1,186,965)		
EXCESS OF REVENUES OVER								
(UNDER) EXPENDITURES	(8,853,511)	(8,505,311)	7,062,580	_	_	_		
(ONDER) EXI ENDITORES	(0,000,011)	(0,303,311)	1,002,300					
OTHER FINANCING SOURCES (USES)								
Transfers In	27,251,426	27,565,937	29,018,676	(26,236,072)	(26,550,583)	(28,198,585)		
Transfers Out	(27,135,416)	(27,798,127)	(29,100,838)	26,236,072	26,550,583	28,198,585		
Debt Issued	1,366,875	1,366,875						
TOTAL OTHER FINANCING								
SOURCES (USES)	1,482,885	1,134,685	(82,162)					
NET CHANGE IN FUND BALANCES	(7,370,626)	(7,370,626)	6,980,418	-	-	-		
FUND BALANCES - BEGINNING OF YEAR	7,370,626	7,370,626	9,390,393	-	-	-		
FUND BALANCES - END OF YEAR	\$ -	\$ -	\$ 16,370,811	\$ -	\$ -	<del>\$</del> -		

Totals

				Totals			
		Budgeted	An	nounts	Actual		
		<u>Original</u>	,	Final		Amounts	
<u>REVENUES</u>							
Taxes	\$	34,639,945	\$	34,639,945	\$	35,143,764	
Licenses and Permits	•	489,000		489,000	-	670,716	
Intergovernmental		9,193,271		9,554,622		12,666,381	
Charges for Services		6,012,674		6,010,545		5,999,678	
Fines and Forfeitures		55,700		103,439		77,730	
Miscellaneous		215,429		226,597		791,194	
				<u> </u>		<u> </u>	
TOTAL REVENUES		50,606,019		51,024,148		55,349,463	
EXPENDITURES  Current:							
General Government		14,249,916		14,328,527		13,412,033	
Public Safety		29,125,706		29,801,115		28,520,559	
Physical Environment		397,118		606,294		536,372	
Transportation		30,000		30,000		47,105	
Economic Environment		419,841		411,036		398,056	
Human Services		2,808,563		2,810,563		2,372,310	
Culture and Recreation		3,804,642		3,908,642		1,676,174	
Court Related		1,271,478		1,272,753		1,263,448	
Reserve for Contingencies		7,291,440		6,299,703		1,203,440	
Debt Service:		7,231,440		0,299,703		_	
Principal Retirement		45,392		45,392		45,392	
Interest and Fiscal Charges		15,434		15,434		15,434	
Therest and Fiscal Charges		10,404		10,404		10,404	
TOTAL EXPENDITURES		59,459,530		59,529,459		48,286,883	
EXCESS OF REVENUES OVER							
(UNDER) EXPENDITURES		(8,853,511)		(8,505,311)		7,062,580	
OTHER FINANCING SOURCES (USES)							
Transfers In		1,015,354		1,015,354		820,091	
Transfers Out		(899,344)		(1,247,544)		(902,253)	
Debt Issued		1,366,875		1,366,875		(302,233)	
Debt 133ded		1,500,075		1,000,070			
TOTAL OTHER FINANCING SOURCES							
(USES)		1,482,885		1,134,685		(82,162)	
(0323)	-	1,402,000		1, 104,000		(02, 102)	
NET CHANGE IN FUND BALANCES		(7,370,626)		(7,370,626)		6,980,418	
FUND BALANCES -							
BEGINNING OF YEAR		7,370,626		7,370,626		9,390,393	
	-	,,		,,		-,,	
FUND BALANCES - END OF YEAR	\$	-	\$	-	\$	16,370,811	

(concluded)

#### **Non-major Governmental Funds**

#### **Special Revenue Funds**

Special revenue funds are used to account for and report the proceeds of specific revenue sources that are restricted or committed to expenditure for specified purposes other than debt service or capital projects.

The County maintains the following Special Revenue Funds:

<u>County Transportation Trust Fund</u> – to account for the operations of the road and bridge department. Financing is provided principally by the County's share of state gasoline taxes.

<u>Fishing Improvement Fund</u> – to account for maintenance of the County's lakes and rivers with financing provided by recreational vessels' license fees and state grants.

<u>Fire Taxing Unit Fund</u> – to account for interlocal agreements with municipal fire departments within the County. Financing is provided from ad valorem taxes.

<u>Law Enforcement Trust Fund</u> – to account for law enforcement related projects funded by the proceeds from confiscated property forfeitures.

<u>Law Enforcement Education Fund</u> – to account for law enforcement training funded with proceeds from fines.

<u>Court Improvement Fund</u> – to account for physical improvements and security for the courthouse. Funding is provided by State of Florida grants and court related revenues.

<u>Drivers Education Fund</u> – to account for receipts and disbursements of designated traffic fines imposed by ordinance in accordance with Section 318.1215, Florida Statutes.

<u>Article V Fund</u> – to account for certain revenues generated pursuant to Article V of the Constitution of the State of Florida.

<u>Court Technology Fund</u> – to account for certain revenues generated pursuant to Article V of the Constitution of the State of Florida that must be expended to enhance court technology.

<u>Crime Prevention Fund</u> – to account for neighborhood crime prevention projects funded by the collection of fines pursuant to Section 775.083, Florida Statutes.

<u>E911 System Fund</u> – to account for the improvements and operations of the 911 emergency telephone system in the County. Financing is provided from telephone user charges.

<u>Tourist Development Fund</u> – to account for revenues and expenditures relating to tourist development in the County through the assessment of a tourist tax.

<u>Communication Improvement Fund</u> – to account for the collection of traffic infractions surcharge to be used to develop and improve a county wide public safety communications system.

<u>Economic Development Fund</u> – to account for revenues and expenditures made to promote economic development.

<u>Miscellaneous Grants Fund</u> – to account for projects financed with federal and state funds that are nonrecurring and of short-term duration.

<u>Interlachen Lakes Estates Fund</u> – to account for the collection and use of special assessments paid by the residents of Interlachen Lakes Estates Municipal Services Benefit Unit.

#### **Non-major Governmental Funds**

<u>West Putnam Municipal Services Benefit Unit Fund</u> – to account for the collection and use of special assessments paid by the residents of unincorporated West Putnam for road improvements.

<u>Local Housing Assistance (SHIP) Fund</u> – to account for funds received from the State to be used to assist eligible low income individuals to buy or construct new housing or rehabilitate older homes.

<u>MSBU Fund</u> – to account for the collection and use of special assessments levied to provide specific road improvements and maintenance within several Municipal Service Benefit Units.

<u>Sewage Utilities Fund</u> – to account for the collection and use of fees established to provide one or more small sewage systems.

<u>Water Utilities Fund</u> – to account for the collection and use of fees established to provide one or more small water systems.

<u>Commissary Fund</u> – to account for the commissary operations of the County's Detention Facility. Revenues are provided by sales of products to inmates. The profits can only be spent for the benefit of inmates.

<u>Federal Forfeiture Fund</u> – to account for monies received from federal forfeitures. Expenditures can only be made in accordance with the Federal Equitable Sharing Program.

<u>Records Modernization Fund</u> – to account for fees charged pursuant to Section 28.24, Florida Statutes, and related expenditures to modernize the public records storage and retrieval system of the County.

<u>Article V Records Modernization Fund</u> – to account for fees charged pursuant to Article V of the Constitution of the State of Florida, and related expenditures to fund court-related technology as defined in Section 29.008, Florida Statutes.

<u>Court Fund</u> – to account for certain revenues generated by and disbursements related to the Court System pursuant to Article V of the Constitution of the State of Florida.

<u>Supervisor of Elections Grants Fund</u> – to account for proceeds and expenditures related to state and federal grants designed to improve the elections process.

#### **Debt Service Funds**

A debt service fund is used to account for and report financial resources that are restricted, committed, or assigned to expenditure for principal and interest.

The County maintains the following Debt Service Funds:

<u>County Jail Fund</u> – to account for funds acquired to pay bonded debt used to fund expansion of County jail facility.

<u>MSBU Loan Fund</u> – to account for special assessments collected to repay special assessment debt used to fund road paving projects within certain municipal service benefit units.

#### **Non-major Governmental Funds**

#### **Capital Projects Funds**

Capital projects funds are used to account for and report financial resources that are restricted, committed, or assigned to expenditure for capital outlays, including the acquisition or construction of capital facilities and other capital assets.

The County maintains the following non-major Capital Projects Fund:

<u>Capital Projects</u> – to account for resources used to construct or renovate various County facilities.

#### **Major Governmental Capital Projects Fund**

<u>Road Projects Fund</u> – to account for resources to be used in developing and enhancing the County's Road System.

<u>Better Place Plan Fund</u> – The Better Place Fund is used to account for revenues received from a one-cent discretionary surtax imposed to finance certain capital projects.

		Spec	cial Revenue F	unds	
	County Transportation Trust	Fishing Improvement	Fire Taxing Unit	Law Enforcement Trust	Law Enforcement Education
<u>ASSETS</u>					
Cash and Equivalents	\$1,372,673	\$ 350,378	\$1,152,270	\$ 31,691	\$ 1,809
Investments Receivables	- 514	-	-	-	-
Due From Other Funds	514	_	- 11,744	_	-
Due From Other Governments	291,230	50,878	12,210		1,019
TOTAL ASSETS	1,664,417	401,256	1,176,224	31,691	2,828
LIABILITIES, DEFERRED OUTFLOWS, AND FUND BALANCES					
<u>LIABILITIES</u>					
Accounts Payable and Accrued Liabilities	116,471	1,030	113,487		
Retainage and Capital	110,471	1,030	113,401	-	-
Related Liabilities	_	-	_	_	-
Due to Other Funds	-	-	-	_	-
Due to Other Governments	-	-	-	-	-
Customer Deposits					
TOTAL LIABILITIES	116,471	1,030	113,487		
FUND BALANCES					
Restricted	-	400,226	1,062,737	31,691	2,828
Committed	-	-	-	-	-
Assigned	1,547,946				
TOTAL FUND BALANCES	1,547,946	400,226	1,062,737	31,691	2,828
TOTAL LIABILITIES, DEFERRED INFLOWS OF RESOURCES					
AND FUND BALANCES	\$1,664,417	\$ 401,256	\$1,176,224	\$ 31,691	\$ 2,828

	Special Revenue Funds					
	Court Improvement	Drivers Education	Article V	Court Technology	Crime Prevention	
ASSETS						
Cash and Equivalents	\$1,406,705	\$248,947	\$ 10,653	\$ 255,732	\$ 44,002	
Investments	-	-	-	-	-	
Receivables	-	-	-	-	-	
Due From Other Funds		-	-		-	
Due From Other Governments	7,619	1,239	3,649	7,778	1,429	
TOTAL ASSETS	1,414,324	250,186	14,302	263,510	45,431	
LIABILITIES, DEFERRED OUTFLOWS, AND FUND BALANCES						
LIADILITIES						
<u>LIABILITIES</u> Accounts Payable and						
Accounts Fayable and Accrued Liabilities	3,738	_	7,771	2,127	575	
Retainage and Capital	5,750	_	7,771	2,121	373	
Related Liabilities	_	_	_	_	_	
Due to Other Funds	_	_	_	_	_	
Due to Other Governments	_	_	-	_	_	
Customer Deposits						
TOTAL LIABILITIES	3,738		7,771	2,127	575	
FUND BALANCES						
Restricted	1,410,586	250,186	6,531	261,383	44,856	
Committed	-	-	-	-	-	
Assigned						
TOTAL FUND BALANCES	1,410,586	250,186	6,531	261,383	44,856	
TOTAL LIABILITIES, DEFERRED INFLOWS OF RESOURCES						
AND FUND BALANCES	\$1,414,324	\$250,186	\$ 14,302	\$ 263,510	\$ 45,431	

		Special Rev	venue Funds	
	E911 System	Tourist Development	Communication Improvement	Economic Development
ASSETS  Cash and Equivalents Investments Receivables Due From Other Funds Due From Other Governments	\$ 67,189 - - - 24,448	\$ 1,242,228 - - - 48,624	\$ 58,411 - - - 2,229	\$ 37,871 - - - -
TOTAL ASSETS	91,637	1,290,852	60,640	37,871
LIABILITIES, DEFERRED OUTFLOWS, AND FUND BALANCES				
LIABILITIES  Accounts Payable and Accrued Liabilities Retainage and Capital Related Liabilities Due to Other Funds Due to Other Governments Customer Deposits	2,633 - - - -	17,912 - - - -	6,014 9,185 - - -	12,500 - - - -
TOTAL LIABILITIES	2,633	17,912	15,199	12,500
FUND BALANCES  Restricted  Committed  Assigned	89,004 - 	1,272,940 - -	45,441 - 	25,371 - 
TOTAL FUND BALANCES	89,004	1,272,940	45,441	25,371
TOTAL LIABILITIES, DEFERRED INFLOWS OF RESOURCES AND FUND BALANCES	\$ 91,637	\$ 1,290,852	\$ 60,640	\$ 37,871

	Special Revenue Funds						
	Miscellaneous Grants		Interlachen Lakes Estates		West Putnam Municipal Services Benefit Unit		Local Housing Assistance
ASSETS							
Cash and Equivalents	\$	5,724	\$	162,857	\$	126,425	\$ 706,516
Investments		-		-		-	671,710
Receivables		-		-		-	-
Due From Other Funds		-		-		-	-
Due From Other Governments		39,726		12,440		4,884	
TOTAL ASSETS		45,450		175,297		131,309	1,378,226
LIABILITIES, DEFERRED OUTFLOWS, AND FUND BALANCES							
LIABILITIES							
Accounts Payable and							
Accrued Liabilities		5,450		18,446	9,315	37,495	
Retainage and Capital		0, .00		,		0,0.0	01,100
Related Liabilities		_		_		_	_
Due to Other Funds		40,000		_	_		-
Due to Other Governments		_		_	_		-
Customer Deposits							
TOTAL LIABILITIES		45,450		18,446		9,315	37,495
FUND BALANCES  Restricted  Committed  Assigned		- -		156,851 - -		121,994 - -	1,340,731
TOTAL FUND BALANCES				156 051		121 004	1 240 721
IOTAL FUND BALANCES		<u> </u>		156,851		121,994	1,340,731
TOTAL LIABILITIES, DEFERRED INFLOWS OF RESOURCES AND FUND BALANCES	\$	45,450	\$	175,297	\$	131,309	\$1,378,226
-			<u> </u>	, -	<u> </u>	,	. , -,

	Special Revenue Funds							
	MSBU	Water Utilities	Commissary	Federal Forfeiture				
ASSETS  Cash and Equivalents Investments Receivables Due From Other Funds	\$ 506,727	\$ 264,286 - 12,006	\$ 551,034 - 28,354	\$ 240,706 - - - 70,248				
Due From Other Governments	2,826			-				
TOTAL ASSETS	509,553	276,292	579,388	310,954				
LIABILITIES, DEFERRED OUTFLOWS, AND FUND BALANCES								
LIABILITIES  Accounts Payable and  Accrued Liabilities  Retainage and Capital	11,310	172	34,200	-				
Related Liabilities  Due to Other Funds	-	-	-	-				
Due to Other Funds  Due to Other Governments  Customer Deposits		4,642	<u>-</u>	<u>-</u>				
TOTAL LIABILITIES	11,310	4,814	34,200					
FUND BALANCES  Restricted  Committed  Assigned	498,243 - 	271,478 - 	- 545,188 	310,954 - 				
TOTAL FUND BALANCES	498,243	271,478	545,188	310,954				
TOTAL LIABILITIES, DEFERRED INFLOWS OF RESOURCES AND FUND BALANCES	\$ 509,553	\$ 276,292	\$ 579,388	\$ 310,954				
AND I OND DALANOLO	Ψ 000,000	Ψ 210,232	Ψ 313,300	Ψ 510,334				

	Special Revenue Funds							
		Records Iernization		Article V Records dernization		Court Fund	of E	pervisor Elections ant Fund
ASSETS  Cash and Equivalents Investments Receivables Due From Other Funds Due From Other Governments	\$	310,467 - - -	\$	1,206,433 - - - -	\$	736,931 - 969 - 1,829	\$	19,192 - - 25,555 -
TOTAL ASSETS		310,467		1,206,433		739,729		44,747
LIABILITIES, DEFERRED OUTFLOWS, AND FUND BALANCES								
LIABILITIES  Accounts Payable and  Accrued Liabilities  Retainage and Capital		-		-		42,546		-
Related Liabilities		-		-		-		-
Due to Other Funds Due to Other Governments Customer Deposits		- - -		- - -		- 463,300 233,883		- - -
TOTAL LIABILITIES			-			739,729	-	
FUND BALANCES  Restricted  Committed  Assigned		310,467 - -		1,206,433 - -		- - -		44,747 - -
TOTAL FUND BALANCES		310,467		1,206,433				44,747
TOTAL LIABILITIES, DEFERRED INFLOWS OF RESOURCES AND FUND BALANCES	\$	310,467	\$	1,206,433	\$	739,729	\$	44,747

	Debt Capital Service Fund Projects Fund					
	(	County Jail		Capital Projects		Total Nonmajor overnmental Funds
<u>ASSETS</u>			_		_	
Cash and Equivalents	\$	688,541	\$	20,802	\$	11,827,200
Investments		-		-		671,710
Receivables		-		-		41,843
Due From Other Funds		-		<u>-</u>		107,547
Due From Other Governments				789,286		1,303,343
TOTAL ASSETS		688,541		810,088		13,951,643
LIABILITIES, DEFERRED OUTFLOWS, AND FUND BALANCES						
LIABILITIES						
Accounts Payable and						
Accrued Liabilities		_		_		443,192
Retainage and Capital						,
Related Liabilities		_		65,088		74,273
Due to Other Funds		_		745,000		785,000
Due to Other Governments		_		-		463,300
Customer Deposits						238,525
TOTAL LIABILITIES				810,088		2,004,290
FUND BALANCES						
Restricted		688,541		_		9,854,219
Committed		-		_		545,188
Assigned						1,547,946
TOTAL FUND BALANCES		688,541				11,947,353
TOTAL LIABILITIES, DEFERRED INFLOWS OF RESOURCES						
AND FUND BALANCES	\$	688,541	\$	810,088	\$	13,951,643

(concluded)

### Combining Statement of Revenues, Expenditures and Changes in Fund Balances – Non-major Governmental Funds For the Year Ended September 30, 2019

Special Revenue Funds

		Spec	cial Revenue F	unas	
	County Transportation Trust	Fishing Improvement	Fire Taxing Unit	Law Enforcement Trust	Law Enforcement Education
<u>REVENUES</u>					
Taxes	\$2,216,735	\$ -	\$3,506,444	\$ -	\$ -
Licenses and Permits	6,014	44,446	-	-	-
Intergovernmental Revenue	2,545,147	48,600	204,819	-	-
Charges For Services	264,423	-	-	-	-
Fines and Forfeitures	-	-	-	19,337	13,101
Special Assessments	-	-	-	-	-
Miscellaneous Revenue	41,563	5,765	36,423	602	49
TOTAL REVENUES	5,073,882	98,811	3,747,686	19,939	13,150
<u>EXPENDITURES</u>					
Current:					
General Government Services	-	-	-	-	-
Public Safety	-	-	3,104,406	64,319	12,688
Physical Environment	-	90,268	-	-	-
Transportation	4,744,648	-	-	-	-
Economic Environment	-	-	-	-	-
Culture/Recreation	-	-	-	-	-
Court Related	-	-	-	-	-
Capital Outlay	-	-	-	-	-
Debt Service:					
Principal Retirement	121,716	-	-	-	-
Interest and Fiscal Charges	15,220				
TOTAL EXPENDITURES	4,881,584	90,268	3,104,406	64,319	12,688
EXCESS (DEFICIENCY) OF					
REVENUES OVER EXPENDITURES	192,298	8,543	643,280	(44,380)	462
OTHER FINANCING SOURCES (USES)					
Transfers In	204,542	-	11,744	-	-
Transfers Out	(30,300)		(83,547)		
TOTAL OTHER FINANCING					
SOURCES (USES)	174,242		(71,803)		
NET CHANGE IN FUND BALANCES	366,540	8,543	571,477	(44,380)	462
FUND BALANCES, October 1, 2018	1,181,406	391,683	491,260	76,071	2,366
FUND BALANCES, September 30, 2019	\$1,547,946	\$ 400,226	\$1,062,737	\$ 31,691	\$ 2,828

### Combining Statement of Revenues, Expenditures and Changes in Fund Balances – Non-major Governmental Funds

For the Year Ended September 30, 2019

	Special Revenue Funds						
	Court Improvement	Drivers Education	Article V	Court Technology	Crime Prevention		
REVENUES			_		_		
Taxes	\$ -	\$ -	\$ -	\$ -	\$ -		
Licenses and Permits	-	-	-	-	-		
Intergovernmental Revenue	-	-	-	-	-		
Charges For Services	94,055	-	49,869	98,486	-		
Fines and Forfeitures	-	15,319	-	-	20,241		
Special Assessments	-	-	-	-	-		
Miscellaneous Revenue	25,865	3,632	67	3,565	651		
TOTAL REVENUES	119,920	18,951	49,936	102,051	20,892		
<u>EXPENDITURES</u>							
Current:							
General Government Services	-	-	-	-	-		
Public Safety	-	20,000	-	-	23,939		
Physical Environment	_	-	-	_	-		
Transportation	_	-	-	_	-		
Economic Environment	-	-	-	_	-		
Culture/Recreation	_	-	-	_	-		
Court Related	99,477	-	80,457	97,315	-		
Capital Outlay	· -	-	· -	· <u>-</u>	_		
Debt Service:							
Principal Retirement	_	-		_	-		
Interest and Fiscal Charges	_	_	_	_	_		
TOTAL EXPENDITURES	99,477	20,000	80,457	97,315	23,939		
EXCESS (DEFICIENCY) OF							
REVENUES OVER EXPENDITURES	20,443	(1,049)	(30,521)	4,736	(3,047)		
OTHER FINANCING SOURCES (USES)							
Transfers In	_	_	36,900	_	_		
Transfers Out	_	_	-	-	-		
TOTAL OTHER FINANCING							
SOURCES (USES)	_	_	36,900	_	_		
, ,							
NET CHANGE IN FUND BALANCES	20,443	(1,049)	6,379	4,736	(3,047)		
FUND BALANCES, October 1, 2018	1,390,143	251,235	152	256,647	47,903		
FUND BALANCES, September 30, 2019	\$1,410,586	\$ 250,186	\$ 6,531	\$ 261,383	\$ 44,856		

### Combining Statement of Revenues, Expenditures and Changes in Fund Balances – Non-major Governmental Funds

#### For the Year Ended September 30, 2019

	Special Revenue Funds							
	E911 System	Tourist Development	Communication Improvement	Economic Development				
<u>REVENUES</u>								
Taxes	\$ -	\$ 584,272	\$ -	\$ -				
Licenses and Permits	-	-	-	-				
Intergovernmental Revenue	359,749	-	-	-				
Charges For Services	-	-	31,216	-				
Fines and Forfeitures	-	-	26,557	-				
Special Assessments	-	-	-	-				
Miscellaneous Revenue	9,907	20,545	11,137	1,553				
TOTAL REVENUES	369,656	604,817	68,910	1,553				
EXPENDITURES  Current:								
General Government Services	_	_	_	_				
Public Safety	281,747	_	92,544	_				
Physical Environment	201,717	_	-	_				
Transportation	_	_	_	-				
Economic Environment	_	408,250	_	179,500				
Culture/Recreation	_	-	_	-				
Court Related	_	_	_	_				
Capital Outlay	_	_	_	-				
Debt Service:								
Principal Retirement	_	_	114,236	_				
Interest and Fiscal Charges	_	-	7,184	-				
TOTAL EXPENDITURES	281,747	408,250	213,964	179,500				
	· · · · · · · · · · · · · · · · · · ·	· · · · · · · · · · · · · · · · · · ·	· · · · · · · · · · · · · · · · · · ·					
EXCESS (DEFICIENCY) OF REVENUES OVER EXPENDITURES	87,909	196,567	(145,054)	(177,947)				
NEVEROLO OVER EMBITORIES	07,000	100,007	(140,004)	(111,041)				
OTHER FINANCING SOURCES (USES)								
Transfers In	-	-	186,141	107,954				
Transfers Out	(766,362)		<u> </u>					
TOTAL OTHER FINANCING								
SOURCES (USES)	(766,362)		186,141	107,954				
NET CHANGE IN FUND BALANCES	(678,453)	196,567	41,087	(69,993)				
FUND BALANCES, October 1, 2018	767,457	1,076,373	4,354	95,364				
FUND BALANCES, September 30, 2019	\$ 89,004	\$ 1,272,940	\$ 45,441	\$ 25,371				

### Combining Statement of Revenues, Expenditures and Changes in Fund Balances – Non-major Governmental Funds

#### For the Year Ended September 30, 2019

	Special Revenue Funds							
	Miscellaneous Grants		Interlachen Lake Estates		West Putnam Municipal Services Benefit Unit		Local Housing Assistance	
<u>REVENUES</u>								
Taxes	\$	-	\$	-	\$	-	\$	-
Licenses and Permits		-		-		-		-
Intergovernmental Revenue	367,26	0		-		-	35	6,593
Charges For Services		-		-		-		-
Fines and Forfeitures		-		-		-		-
Special Assessments		-	24	4,056		136,469		-
Miscellaneous Revenue	14			2,957		2,088		2,061
TOTAL REVENUES	367,40	<u>1</u> _	24	7,013		138,557	43	8,654
EXPENDITURES  Current:								
General Government Services		_		_		-		_
Public Safety	202,30	5		_		-		_
Physical Environment	,	_		_		-		_
Transportation		_	267,122		138,450			_
Economic Environment		_		-		-	27	3,361
Culture/Recreation	165,09	6		_		-		_
Court Related	,	_		_		-		_
Capital Outlay		_		_		_		_
Debt Service:								
Principal Retirement		_		_		_		_
Interest and Fiscal Charges		_		_		_		_
TOTAL EXPENDITURES	367,40	<u> </u>	26 <sup>-</sup>	7,122		138,450	27	3,361
				<del>,</del>	-			
EXCESS (DEFICIENCY) OF REVENUES OVER EXPENDITURES		<u>-</u> -	(20	0,109)		107	16	5,293
OTHER FINANCING SOURCES (USES) Transfers In Transfers Out		- -		- -		<u>-</u>		- -
TOTAL OTHER FINANCING SOURCES (USES)		<u>-</u>				_		
NET CHANGE IN FUND BALANCES		-	(20	0,109)		107	16	5,293
FUND BALANCES, October 1, 2018		<u>-</u> -	170	6,960		121,887	1,17	5,438
FUND BALANCES, September 30, 2019	\$	<u> </u>	\$ 150	6,851	\$	121,994	\$1,34	0,731

### Combining Statement of Revenues, Expenditures and Changes in Fund Balances – Non-major Governmental Funds

For the Year Ended September 30, 2019

	Special Revenue Funds						
	MSBU	Sewage Utilities	Water Utilities	Commissary			
REVENUES							
Taxes	\$ -	\$ -	\$ -	\$ -			
Licenses and Permits	-	-	-	-			
Intergovernmental Revenue	-	-	-	-			
Charges For Services	-	44,267	34,837	-			
Fines and Forfeitures	-	-	-	-			
Special Assessments	101,862	-	-	-			
Miscellaneous Revenue	7,415	347	3,674	740,927			
TOTAL REVENUES	109,277	44,614	38,511	740,927			
EXPENDITURES							
Current:							
General Government Services	_	_	_	_			
Public Safety	_	_	_	579,982			
Physical Environment	_	25,239	19,808	-			
Transportation	101,360	-	, -	_			
Economic Environment	, -	-	_	_			
Culture/Recreation	-	-	_	_			
Court Related	-	-	_	_			
Capital Outlay	-	-	_	_			
Debt Service:							
Principal Retirement	-	-	_	_			
Interest and Fiscal Charges	-	-	-	_			
TOTAL EXPENDITURES	101,360	25,239	19,808	579,982			
EXCESS (DEFICIENCY) OF							
REVENUES OVER EXPENDITURES	7,917	19,375	18,703	160,945			
OTHER FINANCING SOURCES (USES)							
Transfers In	_	_	_	_			
Transfers Out	_	(37,810)	_	_			
		(61,616)					
TOTAL OTHER FINANCING SOURCES (USES)	_	(37,810)	_	-			
,				·			
NET CHANGE IN FUND BALANCES	7,917	(18,435)	18,703	160,945			
FUND BALANCES, October 1, 2018	490,326	18,435	252,775	384,243			
FUND BALANCES, September 30, 2019	\$ 498,243	\$ -	\$ 271,478	\$ 545,188			

# Putnam County, Florida Combining Statement of Revenues, Expenditures and Changes in Fund Balances – Non-major Governmental Funds For the Year Ended September 30, 2019

	Federal Forfeiture	Records Modernization	Article V Records Modernization	Court Fund	Supervisor of Elections Grants
<u>REVENUES</u>					
Taxes	\$ -	\$ -	\$ -	\$ -	\$ -
Licenses and Permits	-	-	-	-	-
Intergovernmental Revenue	-	-	-	855,370	24,310
Charges For Services	-	32,806	93,562	779,072	-
Fines and Forfeitures	171,842	-	-	192,944	-
Special Assessments	-	-	-	-	-
Miscellaneous Revenue		3,507	15,221	7,336	12
TOTAL REVENUES	171,842	36,313	108,783	1,834,722	24,322
EXPENDITURES Current:					
General Government Services	_	12,197	_	_	37,413
Public Safety	2,388	_	_	_	_
Physical Environment	-	_	_	_	_
Transportation	_	_	_	_	_
Economic Environment	_	_	_	_	_
Culture/Recreation	_	_	_	_	_
Court Related	_	_	18,295	1,834,722	_
Capital Outlay	_	_	-	-	8,660
Debt Service:					-,
Principal Retirement	_	_	_	_	_
Interest and Fiscal Charges	_	_	_	_	_
TOTAL EXPENDITURES	2,388	12,197	18,295	1,834,722	46,073
					·
EXCESS (DEFICIENCY) OF					
REVENUES OVER EXPENDITURES	169,454	24,116	90,488		(21,751)
OTHER FINANCING SOURCES (USES) Transfers In	-	-	-	-	-
Transfers Out					<u> </u>
TOTAL OTHER FINANCING SOURCES (USES)					
NET CHANGE IN FUND BALANCES	169,454	24,116	90,488	-	(21,751)
FUND BALANCES, October 1, 2018	141,500	286,351	1,115,945		66,498
FUND BALANCES, September 30, 2019	\$ 310,954	\$ 310,467	\$1,206,433	\$ -	\$ 44,747

# Putnam County, Florida Combining Statement of Revenues, Expenditures and Changes in Fund Balances – Non-major Governmental Funds For the Year Ended September 30, 2019

	Debt Service Funds		Capital Projects Fund	Total
	County Jail	MSBU Loan	Capital Projects	Nonmajor Governmental Funds
REVENUES	•	•	•	
Taxes	\$ -	\$ -	\$ -	\$ 6,307,451
Licenses and Permits	-	-	-	50,460
Intergovernmental Revenue	-	-	1,692,467	6,454,315
Charges For Services	-	-	-	1,522,593
Fines and Forfeitures	-	-	-	459,341
Special Assessments	-	29,781	-	512,168
Miscellaneous Revenue	11,430	1,126		1,039,566
TOTAL REVENUES	11,430	30,907	1,692,467	16,345,894
EXPENDITURES  Current:				
General Government Services	-	-	-	49,610
Public Safety	-	-	-	4,384,318
Physical Environment	-	-	-	135,315
Transportation	-	-	-	5,251,580
Economic Environment	-	-	-	861,111
Culture/Recreation	-	-	-	165,096
Court Related	-	-	-	2,130,266
Capital Outlay	-	-	1,972,681	1,981,341
Debt Service:				
Principal Retirement	246,300	-	-	482,252
Interest and Fiscal Charges	546,713	420		569,537
TOTAL EXPENDITURES	793,013	420	1,972,681	16,010,426
EXCESS (DEFICIENCY) OF				
REVENUES OVER EXPENDITURES	(781,583)	30,487	(280,214)	335,468
OTHER FINANCING SOURCES (USES)	070 500		200 244	4 700 045
Transfers In	872,520	(400.704)	280,214	1,700,015
Transfers Out		(102,761)		(1,020,780)
TOTAL OTHER FINANCING SOURCES (USES)	872,520	(102,761)	280,214	679,235
NET CHANGE IN FUND BALANCES	90,937	(72,274)	-	1,014,703
FUND BALANCES, October 1, 2018	597,604	72,274		10,932,650
FUND BALANCES, September 30, 2019	\$ 688,541	\$ -	\$ -	\$ 11,947,353

(concluded)

# Putnam County, Florida Schedule of Revenues, Expenditures and Changes in Fund Balances – Budget and Actual – County Transportation For the Year Ended September 30, 2019

	Budgeted .	Amounts	Actual	Variance With Final
	Original	<u>Final</u>	<u>Amounts</u>	<u>Budget</u>
REVENUES				
Taxes	\$ 2,116,019	\$ 2,116,019	\$ 2,216,735	\$ 100,716
Licenses and Permits	3,000	3,000	6,014	3,014
Intergovernmental Revenue	2,337,886	2,337,886	2,545,147	207,261
Charges for Services	224,342	224,342	264,423	40,081
Miscellaneous Revenue	23,000	23,000	41,563	18,563
TOTAL REVENUES	4,704,247	4,704,247	5,073,882	369,635
EXPENDITURES				
Current:				
Transportation Debt Service:	5,298,011	5,404,659	4,744,648	660,011
Principal Retirement	239,899	239,899	121,716	118,183
Interest and Fiscal Charges	33,975	33,975	15,220	18,755
TOTAL EXPENDITURES	5,571,885	5,678,533	4,881,584	796,949
EXCESS (DEFICIENCY) OF REVENUES OVER EXPENDITURES	(867,638)	(974,286)	192,298	1,166,584
OTHER FINANCING SOURCES (USES) Transfers In	53,581	160,229	204,542	44,313
Transfers Out	(30,300)	(30,300)	(30,300)	44,313
Tansiers Out	(30,300)	(30,300)	(30,300)	
NET CHANGE IN FUND BALANCES	(844,357)	(844,357)	366,540	1,210,897
FUND BALANCES, October 1, 2018	844,357	844,357	1,181,406	337,049
FUND BALANCES, September 30, 2019	\$ -	\$ -	\$ 1,547,946	\$ 1,547,946

# Putnam County, Florida Schedule of Revenues, Expenditures and Changes in Fund Balances – Budget and Actual – Fishing Improvement Fund For the Year Ended September 30, 2019

	Budgeted Amounts					Actual	Variance With Final		
	<u>Or</u>	<u>iginal</u>	<u>Final</u>		<u>Amounts</u>		<u>Budget</u>		
REVENUES									
Licenses and Permits	\$	40,750	\$	40,750	\$	44,446	\$	3,696	
Intergovernmental Revenue		-		48,600		48,600		-	
Miscellaneous Revenue		1,500		1,500		5,765		4,265	
TOTAL REVENUES		42,250		90,850		98,811		7,961	
EXPENDITURES Current:									
Physical Environment		226,100		274,700		90,268		184,432	
Reserve for Contingencies		191,954		191,954		<u>-</u>		191,954	
TOTAL EXPENDITURES		418,054		466,654		90,268		376,386	
EXCESS (DEFICIENCY) OF REVENUES OVER EXPENDITURES		(375,804)		(375,804)		8,543		384,347	
FUND BALANCES, October 1, 2018		375,804		375,804		391,683		15,879	
FUND BALANCES, September 30, 2019	\$		\$	-	\$	400,226	\$	400,226	

## Putnam County, Florida Schedule of Revenues, Expenditures and Changes in Fund Balances – Budget and Actual – Fire Taxing Unit Fund For the Year Ended September 30, 2019

	Budge	eted Amounts	Actual	Variance With Final
	Original	<u>Final</u>	<u>Amounts</u>	<u>Budget</u>
<u>REVENUES</u>				
Taxes	\$ 3,460,91	7 \$ 3,460,917	\$ 3,506,444	\$ 45,527
Intergovernmental Revenue	188,50	00 188,500	204,819	16,319
Miscellaneous Revenue	3,00	3,000	36,423	33,423
TOTAL REVENUES	3,652,41	3,652,417	3,747,686	95,269
EXPENDITURES				
Current:				
Public Safety	3,737,61	7 3,737,617	3,104,406	633,211
Reserve for Contingencies	83,55	83,553	<u> </u>	83,553
TOTAL EVERNETURES				
TOTAL EXPENDITURES	3,821,17	70 3,821,170	3,104,406	716,764
EXCESS (DEFICIENCY) OF REVENUES				
OVER EXPENDITURES	(168,75	53) (168,753)	643,280	812,033
			<u> </u>	<u> </u>
OTHER FINANCING SOURCES (USES)				
Transfers In	2,30	2,300	11,744	9,444
Transfers Out	(83,54	(83,547)	(83,547)	
TOTAL OTHER FINANCING COURSES				
TOTAL OTHER FINANCING SOURCES	(04.04	(04.047)	(74,000)	0.444
(USES)	(81,24	(81,247)	(71,803)	9,444
NET CHANGE IN FUND BALANCES	(250,00	(250,000)	571,477	821,477
FUND DALAMOTO O LL LA COAC				
FUND BALANCES, October 1, 2018	250,00	250,000	491,260	241,260
FUND BALANCES, September 30, 2019	\$	<u>-</u> \$ -	\$ 1,062,737	\$ 1,062,737

### Putnam County, Florida Schedule of Revenues, Expenditures and Changes in Fund Balances – Budget and Actual – Law Enforcement Trust Fund For the Year Ended September 30, 2019

	Budgeted Amounts					Actual	Variance With Final		
		Original	<u>Final</u>		<u>Amounts</u>		<u>Budget</u>		
REVENUES	_								
Fines and Forfeitures	\$	20,000	\$	20,000	\$	19,337	\$	(663)	
Miscellaneous Revenue		150		150		602		452	
TOTAL REVENUES		20,150		20,150		19,939		(211)	
EXPENDITURES Current:									
Public Safety		63,432		63,432		64,319		(887)	
Reserve for Contingencies		6,718		6,718		<u>-</u>		6,718	
TOTAL EXPENDITURES		70,150		70,150		64,319		5,831	
EXCESS (DEFICIENCY) OF REVENUES OVER EXPENDITURES		(50,000)		(50,000)		(44,380)		5,620	
FUND BALANCES, October 1, 2018		50,000		50,000		76,071		26,071	
FUND BALANCES, September 30, 2019	\$		\$		\$	31,691	\$	31,691	

## Putnam County, Florida Schedule of Revenues, Expenditures and Changes in Fund Balances – Budget and Actual – Law Enforcement Education Fund For the Year Ended September 30, 2019

		Budgeted	Amo	unts	A	Actual		riance h Final
	0	riginal	<u>Final</u>		<u>Amounts</u>		<u>Budget</u>	
REVENUES								
Fines and Forfeitures	\$	13,000	\$	13,000	\$	13,101	\$	101
Miscellaneous Revenue		200		200		49		(151)
TOTAL REVENUES		13,200		13,200		13,150		(50)
EXPENDITURES Current:								
Public Safety		14,389		14,389		12,688		1,701
EXCESS (DEFICIENCY) OF REVENUES		(, ,==)		(( ( ( ( ( ( ( ( ( ( ( ( ( ( ( ( ( ( ( (				
OVER EXPENDITURES		(1,189)		(1,189)		462		1,651
FUND BALANCES, October 1, 2018		1,189		1,189		2,366		1,177
FUND BALANCES, September 30, 2019	\$		\$		\$	2,828	\$	2,828

## Putnam County, Florida Schedule of Revenues, Expenditures and Changes in Fund Balances – Budget and Actual – Court Improvement Fund For the Year Ended September 30, 2019

		Budgeted	Amo	unts		Actual	Variance With Final		
	0	riginal	Final		<b>Amounts</b>		<b>Budget</b>		
REVENUES					-				
Charges for Services	\$	95,000	\$	95,000	\$	94,055	\$	(945)	
Miscellaneous Revenue		5,000		5,000		25,865		20,865	
TOTAL REVENUES		100,000		100,000		119,920		19,920	
EXPENDITURES Current:									
Court Related		241,000		302,123		99,477		202,646	
Reserve for Contingencies		1,209,000		1,147,877				1,147,877	
TOTAL EXPENDITURES		1,450,000		1,450,000		99,477		1,350,523	
EXCESS (DEFICIENCY) OF REVENUES OVER EXPENDITURES	(	1,350,000)		(1,350,000)		20,443		1,370,443	
FUND BALANCES, October 1, 2018		1,350,000		1,350,000		1,390,143		40,143	
FUND BALANCES, September 30, 2019	\$		\$		\$	1,410,586	\$	1,410,586	

## Putnam County, Florida Schedule of Revenues, Expenditures and Changes in Fund Balances – Budget and Actual – Drivers Education Fund For the Year Ended September 30, 2019

		Budgeted	Amo	unts		Actual		ariance ith Final
		Original Control		Final	_	mounts	E	Budget
REVENUES	_						_	
Fines and Forfeitures	\$	16,000	\$	16,000	\$	15,319	\$	(681)
Miscellaneous Revenue		1,000		1,000	-	3,632		2,632
TOTAL REVENUES		17,000		17,000		18,951		1,951
EXPENDITURES Current:								
Public Safety		25,000		25,000		20,000		5,000
Reserve for Contingencies		242,000		242,000				242,000
TOTAL EXPENDITURES		267,000		267,000		20,000		247,000
EXCESS (DEFICIENCY) OF REVENUES OVER EXPENDITURES		(250,000)		(250,000)		(1,049)		248,951
FUND BALANCES, October 1, 2018		250,000		250,000		251,235		1,235
FUND BALANCES, September 30, 2019	\$	_	\$	-	\$	250,186	\$	250,186

## Putnam County, Florida Schedule of Revenues, Expenditures and Changes in Fund Balances – Budget and Actual – Article V Fund For the Year Ended September 30, 2019

		Budgeted	Amo	unts	,	Actual	Variance With Final	
	<u>C</u>	<u> Priginal</u>	<u>Final</u>		<u>Amounts</u>		<u>Budget</u>	
<u>REVENUES</u>								
Charges for Services	\$	42,000	\$	49,868	\$	49,869	\$	1
Miscellaneous Revenue		100		100		67		(33)
TOTAL REVENUES		42,100		49,968		49,936		(32)
EXPENDITURES								
Current:		70.000		00.000		00.457		C 444
Court Related		79,000		86,868		80,457	-	6,411
EXCESS (DEFICIENCY) OF REVENUES OVER EXPENDITURES		(36,900)		(36,900)		(30,521)		6,379
OTHER FINANCING USES								
Transfers In		36,900		36,900		36,900		
NET CHANGE IN FUND BALANCES		-		-		6,379		6,379
FUND BALANCES, October 1, 2018						152		152
FUND BALANCES, September 30, 2019	\$		\$		\$	6,531	\$	6,531

## Putnam County, Florida Schedule of Revenues, Expenditures and Changes in Fund Balances – Budget and Actual – Court Technology Fund For the Year Ended September 30, 2019

		Budgeted	Amo	unts		Actual	Variance With Final	
	9	<u>Original</u>	<u>Final</u>		<u>Amounts</u>		<b>Budget</b>	
REVENUES								
Charges for Services	\$	85,000	\$	85,000	\$	98,486	\$	13,486
Miscellaneous Revenue		2,500		2,500		3,565		1,065
TOTAL REVENUES		87,500		87,500		102,051		14,551
EXPENDITURES Current:								
Court Related		301,161		301,161		97,315		203,846
EXCESS (DEFICIENCY) OF REVENUES OVER EXPENDITURES		(213,661)		(213,661)		4,736		218,397
FUND BALANCES, October 1, 2018		213,661		213,661		256,647		42,986
FUND BALANCES, September 30, 2019	\$		\$		\$	261,383	\$	261,383

## Putnam County, Florida Schedule of Revenues, Expenditures and Changes in Fund Balances – Budget and Actual – Crime Prevention Fund For the Year Ended September 30, 2019

		Budgeted	Amo	unts	A	Actual		riance th Final
	0	riginal		Final	ıA	mounts	Budget	
REVENUES								
Fines and Forfeitures	\$	17,000	\$	17,000	\$	20,241	\$	3,241
Miscellaneous Revenue		100		100		651		551
TOTAL REVENUES		17,100		17,100		20,892		3,792
EXPENDITURES Current:								
Public Safety		50,000		50,000		23,939		26,061
Reserve for Contingencies		2,830		2,830				2,830
TOTAL EXPENDITURES		52,830		52,830		23,939		28,891
EXCESS (DEFICIENCY) OF REVENUES OVER EXPENDITURES		(35,730)		(35,730)		(3,047)		32,683
FUND BALANCES, October 1, 2018		35,730		35,730		47,903		12,173
FUND BALANCES, September 30, 2019	\$		\$	_	\$	44,856	\$	44,856

# Putnam County, Florida Schedule of Revenues, Expenditures and Changes in Fund Balances – Budget and Actual – E911 System Fund For the Year Ended September 30, 2019

	 Budgeted	Amo			Actual	Variance With Final		
REVENUES	 <u> Driginal</u>	<u>Final</u>		A	<u>mounts</u>	<u>Budget</u>		
Intergovernmental Revenue Miscellaneous Revenue	\$ 264,600	\$	332,338	\$	359,749 9,907	\$	27,411 9,907	
TOTAL REVENUES	 264,600		332,338		369,656		37,318	
EXPENDITURES Current:								
Public Safety	745,606		330,151		281,747		48,404	
Reserve for Contingencies	 3,281		3,281				3,281	
TOTAL EXPENDITURES	748,887		333,432		281,747		51,685	
EXCESS (DEFICIENCY) OF REVENUES OVER EXPENDITURES	(484,287)		(1,094)		87,909		89,003	
OTHER FINANCING USES Transfers Out	 (100,000)		(766,362)		(766,362)			
NET CHANGE IN FUND BALANCES	(584,287)		(767,456)		(678,453)		89,003	
FUND BALANCES, October 1, 2018	584,287		767,456		767,457		1	
FUND BALANCES, September 30, 2019	\$ _	\$	-	\$	89,004	\$	89,004	

## Putnam County, Florida Schedule of Revenues, Expenditures and Changes in Fund Balances – Budget and Actual – Tourist Development Fund For the Year Ended September 30, 2019

		Budgeted	Amo	unts		Actual	Variance With Final		
	0	riginal	Final			<u>Amounts</u>		Budget	
REVENUES					_				
Taxes	\$	448,404	\$	448,404	\$	584,272	\$	135,868	
Miscellaneous Revenue		5,000		5,000		20,545		15,545	
TOTAL REVENUES		453,404		453,404		604,817		151,413	
EXPENDITURES Current:									
Economic Environment		448,904		648,904		408,250		240,654	
Reserve for Contingencies		984,139		784,139				784,139	
TOTAL EXPENDITURES		1,433,043		1,433,043		408,250		1,024,793	
EXCESS (DEFICIENCY) OF REVENUES OVER EXPENDITURES		(979,639)		(979,639)		196,567		1,176,206	
FUND BALANCES, October 1, 2018		979,639		979,639		1,076,373		96,734	
FUND BALANCES, September 30, 2019	\$		\$		\$	1,272,940	\$	1,272,940	

## Putnam County, Florida Schedule of Revenues, Expenditures and Changes in Fund Balances – Budget and Actual – Communication Improvement Fund For the Year Ended September 30, 2019

	Budgeted		Actual	Variance With Final		
DEVENUE O	<u>Original</u>	<u>Final</u>	<u>Amounts</u>	<u>Budget</u>		
REVENUES						
Charges for Services	\$ 28,814	\$ 28,814	\$ 31,216	\$ 2,402		
Fines and Forfeitures	22,000	22,000	26,557	4,557		
Miscellaneous Revenue	100	100	11,137	11,037		
TOTAL REVENUES	50,914	50,914	68,910	17,996		
EXPENDITURES Current:						
Public Safety	116,489	116,489	92,544	23,945		
Debt Service:	444.000	444.000	444.000			
Principal	114,236	114,236	114,236	(054)		
Interest and Fiscal Charges	6,330	6,330	7,184	(854)		
TOTAL EXPENDITURES	237,055	237,055	213,964	23,091		
EXCESS (DEFICIENCY) OF REVENUES OVER EXPENDITURES	(186,141)	(186,141)	(145,054)	41,087		
OTHER FINANCING SOURCES Transfers In	186,141	186,141	186,141			
NET CHANGE IN FUND BALANCES	-	-	41,087	41,087		
FUND BALANCES, October 1, 2018			4,354	4,354		
FUND BALANCES, September 30, 2019	\$ -	\$ -	\$ 45,441	\$ 45,441		

## Putnam County, Florida Schedule of Revenues, Expenditures and Changes in Fund Balances – Budget and Actual – Economic Development Fund For the Year Ended September 30, 2019

	Bu	dgeted	Amou	ınts	A	Actual	Variance With Final	
	Origi	<u>inal</u>	<u>F</u>	inal	<u>Amounts</u>		<b>Budget</b>	
REVENUES	Φ.	000	Φ.	000	Φ.	4.550	Φ.	750
Miscellaneous Revenue	\$	800	\$	800	\$	1,553	\$	753
EXPENDITURES Current:								
Economic Environment	198	,754	19	98,754		179,500		19,254
EXCESS (DEFICIENCY) OF REVENUES OVER EXPENDITURES	(197	7,954)	(19	97,954)	('	177,947)		20,007
OTHER FINANCING SOURCES Transfers In	107	,954_	1(	07,954		107,954		
NET CHANGE IN FUND BALANCES	(90	,000)	(9	90,000)		(69,993)		20,007
FUND BALANCES, October 1, 2018	90	,000		90,000		95,364		5,364
FUND BALANCES, September 30, 2019	\$		\$		\$	25,371	\$	25,371

## Putnam County, Florida Schedule of Revenues, Expenditures and Changes in Fund Balances – Budget and Actual – Miscellaneous Grants Fund For the Year Ended September 30, 2019

		Budgeted	l Amo	unts		Actual	Variance With Final		
		<u>Original</u>		Final	A	mounts	<u>Budget</u>		
REVENUES	-				_		•		
Intergovernmental Revenue Miscellaneous Revenue	\$	497,943 <u>-</u>	\$	497,943 <u>-</u>	\$	367,260 141	\$	(130,683) 141	
TOTAL REVENUES		497,943		497,943		367,401		(130,542)	
EXPENDITURES Current:									
Public Safety		280,143		280,143		202,305		77,838	
Culture/Recreation		217,800		217,800		165,096		52,704	
TOTAL EXPENDITURES		497,943		497,943		367,401	-	130,542	
EXCESS (DEFICIENCY) OF REVENUES OVER EXPENDITURES		-		-		-		-	
FUND BALANCES, October 1, 2018									
FUND BALANCES, September 30, 2019	\$		\$		\$	_	\$		

## Putnam County, Florida Schedule of Revenues, Expenditures and Changes in Fund Balances – Budget and Actual – Interlachen Lakes Estates Fund For the Year Ended September 30, 2019

	Budgeted	Amo	ounts		Actual	Variance With Final		
	Original	<u>Final</u>		<u>Amounts</u>		<u> </u>	Budget	
REVENUES								
Special Assessments	\$ 205,000	\$	205,000	\$	244,056	\$	39,056	
Miscellaneous Revenue	 650		650		2,957		2,307	
TOTAL REVENUES	 205,650		205,650		247,013		41,363	
EXPENDITURES Current:								
Transportation	314,656		314,656		267,122		47,534	
EXCESS (DEFICIENCY) OF REVENUES								
OVER EXPENDITURES	(109,006)		(109,006)		(20,109)		88,897	
FUND BALANCES, October 1, 2018	 109,006		109,006		176,960		67,954	
FUND BALANCES, September 30, 2019	\$ 	\$	-	\$	156,851	\$	156,851	

## Putnam County, Florida Schedule of Revenues, Expenditures and Changes in Fund Balances – Budget and Actual – West Putnam Municipal Services Benefit Unit Fund For the Year Ended September 30, 2019

	Budgeted	Amo	unts		Actual	Variance With Final		
	<u>Original</u>		<u>Final</u>	<u>A</u>	mounts	<u> </u>	<u>Budget</u>	
REVENUES								
Special Assessments	\$ 130,000	\$	130,000	\$	136,469	\$	6,469	
Miscellaneous Revenue	 480		480		2,088		1,608	
TOTAL REVENUES	130,480		130,480		138,557		8,077	
EXPENDITURES Current:								
Transportation	 201,596		201,596		138,450		63,146	
EXCESS (DEFICIENCY) OF REVENUES OVER EXPENDITURES	(71,116)		(71,116)		107		(55,069)	
			( , -,		-		(,,	
FUND BALANCES, October 1, 2018	 71,116	-	71,116		121,887		50,771	
FUND BALANCES, September 30, 2019	\$ 	\$		\$	121,994	\$	121,994	

## Putnam County, Florida Schedule of Revenues, Expenditures and Changes in Fund Balances – Budget and Actual – Local Housing Assistance Fund For the Year Ended September 30, 2019

	Budgeted	Amounts	Actual	Variance With Final		
	Original	<u>Final</u>	<u>Amounts</u>	<u>Budget</u>		
REVENUES Intergovernmental Revenue Miscellaneous Revenue	\$ - -	\$ - -	\$ 356,593 82,061	\$ 356,593 82,061		
TOTAL REVENUES			438,654	438,654		
EXPENDITURES  Current:  Economic Environment	1,000,000	1,000,000	273,361	726,639		
EXCESS (DEFICIENCY) OF REVENUES OVER EXPENDITURES	(1,000,000)	(1,000,000)	165,293	1,165,293		
FUND BALANCES, October 1, 2018	1,000,000	1,000,000	1,175,438	175,438		
FUND BALANCES, September 30, 2019	\$ -	\$ -	\$ 1,340,731	\$ 1,340,731		

## Putnam County, Florida Schedule of Revenues, Expenditures and Changes in Fund Balances – Budget and Actual – MSBU Fund For the Year Ended September 30, 2019

		Budgeted	Amo	unts		Actual	_	ariance ith Final
		<u> Driginal</u>		Final	Α	mounts	E	<u>Budget</u>
REVENUES	_						_	
Special Assessments	\$	105,000	\$	105,000	\$	101,862	\$	(3,138)
Miscellaneous Revenue		500		500		7,415		6,915
TOTAL REVENUES		105,500		105,500		109,277		3,777
EXPENDITURES Current:								
Transportation		221,290		221,290		101,360		119,930
Reserve for Contingencies		351,216		351,216		-		351,216
TOTAL EXPENDITURES		572,506		572,506		101,360		471,146
EXCESS (DEFICIENCY) OF REVENUES OVER EXPENDITURES		(467,006)		(467,006)		7,917		474,923
FUND BALANCES, October 1, 2018		467,006		467,006		490,326		23,320
,		407,000		407,000		<u> </u>		<u> </u>
FUND BALANCES, September 30, 2019	\$		\$		\$	498,243	\$	498,243

## Putnam County, Florida Schedule of Revenues, Expenditures and Changes in Fund Balances – Budget and Actual – Sewage Utilities Fund For the Year Ended September 30, 2019

		Budgeted	l Amoı	unts	,	Actual	Variance With Final		
	0	riginal		Final	<u>A</u> ı	<u>mounts</u>	Bud	<u>lget</u>	
REVENUES									
Charges for Services	\$	43,750	\$	44,267	\$	44,267	\$	-	
Miscellaneous Revenue		100		348		347		(1)	
TOTAL REVENUES		43,850		44,615		44,614		(1)	
EXPENDITURES Current:									
Physical Environment		26,459		25,239		25,239		_	
Reserve for Contingencies		34,533		-					
TOTAL EXPENDITURES		60,992		25,239		25,239			
EXCESS (DEFICIENCY) OF REVENUES OVER EXPENDITURES		(17,142)		19,376		19,375		(1)	
OTHER FINANCING SOURCES Transfers out		<u>-</u> ,		(37,810)		(37,810)			
FUND BALANCES, October 1, 2018		17,142		18,434		18,435		1_	
FUND BALANCES, September 30, 2019	\$	-	\$		\$		\$		

## Putnam County, Florida Schedule of Revenues, Expenditures and Changes in Fund Balances – Budget and Actual – Water Utilities Fund For the Year Ended September 30, 2019

		Budgeted	Amo	unts		Actual		ariance ith Final
	0	riginal		Final	Α	mounts	E	Budget
REVENUES							_	
Charges for Services	\$	32,500	\$	32,500	\$	34,837	\$	2,337
Miscellaneous Revenue		500		500		3,674		3,174
TOTAL REVENUES		33,000		33,000		38,511		5,511
EXPENDITURES Current:								
Physical Environment		31,200		31,200		19,808		11,392
Reserve for Contingencies		247,795		247,795				247,795
TOTAL EXPENDITURES		278,995		278,995		19,808		259,187
EXCESS (DEFICIENCY) OF REVENUES OVER EXPENDITURES		(245,995)		(245,995)		18,703		264,698
FUND BALANCES, October 1, 2018		245,995		245,995		252,775		6,780
FUND BALANCES, September 30, 2019	\$		\$		\$	271,478	\$	271,478

# Putnam County, Florida Schedule of Revenues, Expenditures and Changes in Fund Balances – Budget and Actual – Commissary Fund For the Year Ended September 30, 2019

	Budgeted Amounts					Actual	Variance With Final	
		<u>Original</u>	<u>Final</u>		<u>Amounts</u>		<u>Budget</u>	
REVENUES								
Miscellaneous Revenue	\$	558,574	\$	740,930	\$	740,927	\$	(3)
EXPENDITURES Current: Public Safety		558,574		740,930		579,982		160,948
EXCESS (DEFICIENCY) OF REVENUES OVER EXPENDITURES		-		-		160,945		160,945
FUND BALANCES, October 1, 2018						384,243		384,243
FUND BALANCES, September 30, 2019	\$	-	\$	_	\$	545,188	\$	545,188

## Putnam County, Florida Schedule of Revenues, Expenditures and Changes in Fund Balances – Budget and Actual – Federal Forfeiture Fund For the Year Ended September 30, 2019

		Budgeted	Amo	unts		Actual	Variance With Final		
	<u>C</u>	)riginal	<u>Final</u>		<u>A</u>	mounts	<u>Budget</u>		
REVENUES Fines and Forfeitures	\$	11,000	\$	344,625	\$	171,842	\$	(172,783)	
EXPENDITURES Current:									
Public Safety		11,000		344,625		2,388		342,237	
EXCESS (DEFICIENCY) OF REVENUES OVER EXPENDITURES		-		-		169,454		169,454	
FUND BALANCES, October 1, 2018						141,500		141,500	
FUND BALANCES, September 30, 2019	\$	<u>-</u>	\$		\$	310,954	\$	310,954	

## Putnam County, Florida Schedule of Revenues, Expenditures and Changes in Fund Balances – Budget and Actual – Records Modernization Fund For the Year Ended September 30, 2019

		Budgeted	Amou	ınts	Actual			ariance /ith Final
	<u>C</u>	<u> Priginal</u>	<u>Final</u>		<u>A</u>	mounts	<u> </u>	<u>Budget</u>
REVENUES								
Charges for Services	\$	30,000	\$	30,000	\$	32,806	\$	2,806
Miscellaneous Revenue		1,840		1,840		3,507		1,667
TOTAL REVENUES		31,840		31,840		36,313		4,473
EXPENDITURES Current:								
General Government Services		90,000		90,000		12,197		77,803
EXCESS (DEFICIENCY) OF REVENUES OVER EXPENDITURES		(58,160)		(58,160)		24,116		82,276
FUND BALANCES, October 1, 2018		58,160		58,160		286,351		228,191
FUND BALANCES, September 30, 2019	\$	-	\$	-	\$	310,467	\$	310,467

## Putnam County, Florida Schedule of Revenues, Expenditures and Changes in Fund Balances – Budget and Actual – Article V Records Modernization Fund For the Year Ended September 30, 2019

	Budgeted	Amo	ounts		Actual	Variance With Final		
	 <u>Original</u>		<u>Final</u>	<u>/</u>	<u>Amounts</u>		<u>Budget</u>	
REVENUES								
Charges for Services	\$ 90,000	\$	90,000	\$	93,562	\$	3,562	
Miscellaneous Revenue	5,700		5,700		15,221		9,521	
TOTAL REVENUES	95,700		95,700		108,783		13,083	
EXPENDITURES Current:								
Court Related	272,205		272,205		18,295		253,910	
EXCESS (DEFICIENCY) OF REVENUES	(470 505)		(470 505)		00.400		000 000	
OVER EXPENDITURES	(176,505)		(176,505)		90,488		266,993	
FUND BALANCES, October 1, 2018	 176,505		176,505		1,115,945		939,440	
FUND BALANCES, September 30, 2019	\$ 	\$		\$	1,206,433	\$	1,206,433	

## Putnam County, Florida Schedule of Revenues, Expenditures and Changes in Fund Balances – Budget and Actual – Court Fund For the Year Ended September 30, 2019

	Budgeted Amounts			Actual		Variance With Final		
		Original Final		<u>Amounts</u>		Budget		
REVENUES							•	
Intergovernmental Revenue	\$	1,015,230	\$	1,015,230	\$	855,370	\$	(159,860)
Charges for Services		694,315		694,315		779,072		84,757
Fines and Forfeitures		149,400		149,400		192,944		43,544
Miscellaneous Revenue		3,780		3,780		7,336		3,556
TOTAL REVENUES		1,862,725		1,862,725		1,834,722		(28,003)
EXPENDITURES								
Current:								
Court Related		1,862,725		1,862,725		1,834,722		28,003
EXCESS (DEFICIENCY) OF REVENUES								
OVER EXPENDITURES		-		-		-		-
FUND BALANCES, October 1, 2018		_		_		_		_
1 3.13 2, 2, 1, 323, 30, 35, 1, 2010								
FUND BALANCES, September 30, 2019	\$		\$		\$		\$	

## Putnam County, Florida Schedule of Revenues, Expenditures and Changes in Fund Balances – Budget and Actual – Supervisor of Elections - Grant Fund For the Year Ended September 30, 2019

	Budgeted Amounts			Actual		Variance With Final		
	0	riginal	<u>Final</u>		<b>Amounts</b>		<b>Budget</b>	
REVENUES Intergovernmental Revenue Miscellaneous Revenues	\$	64,795 <u>-</u>	\$	64,795 <u>-</u>	\$	24,310 12	\$	(40,485) 12
TOTAL REVENUES		64,795		64,795		24,322		(40,473)
EXPENDITURES  Current:  General Government Services  Capital Outlay - General Government		64,795 <u>-</u>		64,795 <u>-</u>		37,413 8,660		27,382 (8,660)
TOTAL EXPENDITURES		64,795		64,795		46,073		18,722
EXCESS (DEFICIENCY) OF REVENUES OVER EXPENDITURES		-		-		(21,751)		(21,751)
FUND BALANCES, October 1, 2018						66,498		66,498
FUND BALANCES, September 30, 2019	\$		\$		\$	44,747	\$	44,747

## Putnam County, Florida Schedule of Revenues, Expenditures and Changes in Fund Balances – Budget and Actual-County Jail Fund For the Year Ended September 30, 2019

		Amounts	Actual	Variance With Final
	<u>Original</u>	<u>Final</u>	<u>Amounts</u>	<u>Budget</u>
REVENUES				
Miscellaneous Revenue	\$ 1,250	\$ 1,250	\$ 11,430	\$ 10,180
EXPENDITURES Current:				
Reserve for Contingencies Debt Service:	677,346	677,346	-	677,346
Principal Retirement	246,300	246,300	246,300	-
Interest and Fiscal Charges	546,713	546,713	546,713	
TOTAL EXPENDITURES	1,470,359	1,470,359	793,013	677,346
EXCESS (DEFICIENCY) OF REVENUES OVER EXPENDITURES	(1,469,109)	(1,469,109)	(781,583)	687,526
OTHER FINANCING SOURCES Transfers In	872,520	872,520	872,520	
NET CHANGE IN FUND BALANCES	(596,589)	(596,589)	90,937	687,526
FUND BALANCES, October 1, 2018	596,589	596,589	597,604	1,015
FUND BALANCES, September 30, 2019	\$ -	\$ -	\$ 688,541	\$ 688,541

## Putnam County, Florida Schedule of Revenues, Expenditures and Changes in Fund Balances – Budget and Actual – MSBU Loan Fund For the Year Ended September 30, 2019

	Budgeted Original	Amounts Final	Actual	Variance With Final Budget
REVENUES	<u> </u>	<u></u>	<u> </u>	<u> </u>
Special Assessments	\$ -	\$ 29,781	\$ 29,781	\$ -
Miscellaneous Revenue		1,126	1,126	
TOTAL REVENUES		30,907	30,907	
EXPENDITURES				
Debt Service:				
Principal Retirement	-	-	-	-
Interest and Fiscal Charges	71,035	420	420	
TOTAL EXPENDITURES	71,035	420	420	
EXCESS (DEFICIENCY) OF REVENUES OVER EXPENDITURES	(71,035)	30,487	30,487	-
OTHER FINANCING USES Transfers Out		(102,761)	(102,761)	
FUND BALANCES, October 1, 2018	71,035	72,274	72,274	
FUND BALANCES, September 30, 2019	\$ -	\$ -	\$ -	\$ -

## Putnam County, Florida Schedule of Revenues, Expenditures and Changes in Fund Balances – Budget and Actual – Capital Projects Fund For the Year Ended September 30, 2019

	Budgeted Amounts			Actual		Variance With Final		
	 Original Fir		<u>Final</u>	<u>Amounts</u>		<u>Budget</u>		
REVENUES								
Intergovernmental Revenue	\$ 1,713,631	\$	1,713,631	\$	1,692,467	\$	(21,164)	
EXPENDITURES								
Capital Outlay-Public Safety	 1,713,631		2,013,631		1,972,681		40,950	
EXCESS (DEFICIENCY) OF REVENUES								
OVER EXPENDITURES	-		(300,000)		(280,214)		19,786	
OTHER FINANCING USES								
Transfers In	 		300,000		280,214		(19,786)	
FUND BALANCES, October 1, 2018	-				-		_	
FUND BALANCES, September 30, 2019	\$ 	\$		\$		\$		

## Putnam County, Florida Schedule of Revenues, Expenditures and Changes in Fund Balances – Budget and Actual – Road Projects Fund For the Year Ended September 30, 2019

	Budgeted	d Amounts	Actual	Variance With Final	
	Original	Final	<b>Amounts</b>	<u>Budget</u>	
REVENUES		<del></del>			
Taxes	\$ 1,159,905	\$ 1,159,905	\$ 1,234,678	\$ 74,773	
Intergovernmental Revenue	7,623,612	8,559,633	4,760,975	(3,798,658)	
Miscellaneous Revenue	187,000	187,000	408,789	221,789	
TOTAL REVENUES	8,970,517	9,906,538	6,404,442	(3,502,096)	
EXPENDITURES					
Capital Outlay-Transportation	11,056,317	11,992,338	8,459,512	3,532,826	
Reserve for Contingencies	800,000	800,000	-	800,000	
TOTAL EXPENDITURES	11,856,317	12,792,338	8,459,512	4,332,826	
EXCESS (DEFICIENCY) OF REVENUES OVER EXPENDITURES	(2,885,800)	(2,885,800)	(2,055,070)	830,730	
OTHER FINANCING SOURCES (USES) Transfers In Transfer Out	85,800 	85,800 	303,999 (120,434)	218,199 (120,434)	
TOTAL OTHER FINANCING SOURCES (USES)	85,800	85,800	183,565	97,765	
NET CHANGE IN FUND BALANCES	(2,800,000)	(2,800,000)	(1,871,505)	1,048,929	
FUND BALANCES, October 1, 2018	2,800,000	2,800,000	2,964,795	164,795	
FUND BALANCES, September 30, 2019	\$ -	\$ -	\$ 1,093,290	\$ 1,093,290	

## Putnam County, Florida Schedule of Revenues, Expenditures and Changes in Fund Balances Budget and Actual – Better Place Plan Fund For the Year Ended September 30, 2019

	Pudasts d	Amounto		Variance With Final	
	Budgeted		Actual		
REVENUES	<u>Original</u>	<u>Final</u>	Actual	<u>Budget</u>	
Taxes	\$ 6,113,591	\$ 6,113,591	\$ 6,100,849	\$ (12,742)	
Miscellaneous Revenue	50,000	50,000	131,196	81,196	
Wildocharicous revenue		00,000	101,100	01,100	
TOTAL REVENUES	6,163,591	6,163,591	6,232,045	68,454	
<u>EXPENDITURES</u>					
Capital Outlay:					
General Government	50,000	50,000	-	50,000	
Public Safety	2,853,573	2,853,573	776,643	2,076,930	
Physical Environment	-	51,443	40,300	11,143	
Transportation	5,375,082	5,375,082	3,298,833	2,076,249	
Culture & Recreation	275,000	275,000	32,564	242,436	
Reserve for Contingencies	1,645,991	1,196,985		1,196,985	
TOTAL EXPENDITURES	10,199,646	9,802,083	4,148,340	5,653,743	
EXCESS (DEFICIENCY) OF REVENUES					
OVER EXPENDITURES	(4,036,055)	(3,638,492)	2,083,705	5,722,197	
OTHER FINANCING SOURCES (USES)					
Transfers In	-	-	120,434	120,434	
Transfers Out	(2,063,945)	(2,461,508)	(2,209,731)	251,777	
NET CHANGE IN FUND BALANCES	(6,100,000)	(6,100,000)	(5,592)	6,094,408	
FUND BALANCES, October 1, 2018	6,100,000	6,100,000	6,311,437	211,437	
FUND BALANCES, September 30, 2019	\$ -	\$ -	\$ 6,305,845	\$ 6,305,845	

#### **Business-type Activities – Enterprise Funds**

#### **Enterprise Funds**

The County uses Enterprise funds to account for the activity in its Water and Wastewater Utility System, Port Authority, and its Waste Management System.

<u>East Putnam Water Fund</u> – This fund accounts for the operations of the water and wastewater utility systems. Customers are charged for services provided. The following Schedule of Net Position by Department and Schedule of Revenues, Expenses and Changes in Fund Net Position by Department provides more in-depth information between the water and wastewater services accounted for in the fund.

### Putnam County, Florida Schedule of Net Position by Department East Putnam Water Fund September 30, 2019

	Water Services Department	Waste-Water Services Department	Total
ASSETS CURRENT ASSETS:		•	
Cash and Equivalents Receivables, Net	\$ 597,378 119,476	\$ - 37,322	\$ 597,378 156,798
Due From Other Governments TOTAL CURRENT ASSETS	9,937	235,850 273,172	<u>245,787</u> 999,963
	120,191	213,112	999,903
NONCURRENT ASSETS: Restricted Cash and Equivalents Capital Assets, Net	776,475 24,791,536	115,165 16,394,947	891,640 41,186,483
TOTAL NONCURRENT ASSETS	25,568,011	16,510,112	42,078,123
TOTAL ASSETS	26,294,802	16,783,284	43,078,086
DEFERRED OUTFLOWS OF RESOURCES			
OPEB	2,354	-	2,354
Pensions TOTAL DEFERRED OUTFLOWS	42,053		42,053 44,407
TOTAL DEFERRED OUTFLOWS	44,407	-	44,407
<u>LIABILITIES</u> CURRENT LIABILITIES:			
Accounts Payable & Accrued Liabilities	154,442	22,036	176,478
Retainage & Capital Related Liabilities Deposits	44,941 71,150	376,874 1,890	421,815 73,040
Current Portion of Compensated Absences	12,960	1,090	12,960
Current Portion of Net Pension Liability	418	_	418
Current Portion of Long-Term Debt	600,950	112,209	713,159
TOTAL CURRENT LIABILITIES	884,861	513,009	1,397,870
NONCURRENT LIABILITIES			
Compensated Absences	11,040	-	11,040
Notes Payable	5,182,179	770,861	5,953,040
Revenue Bonds	5,490,000	3,075,000	8,565,000
OPEB Net Pension Liability	20,018	-	20,018
TOTAL NONCURRENT LIABILITIES	131,696 10,834,933	3,845,861	131,696 14,680,794
TOTAL LIABILITIES	11,719,794	4,358,870	16,078,664
DEFERRED INFLOWS OF RESOURCES			
OPEB	2,973	-	2,973
Pensions	14,965		14,965
TOTAL DEFERRED INFLOWS	17,938	-	17,938
NET POSITION  Not Investment in Capital Assets	12 /72 /66	12 060 002	25 522 460
Net Investment in Capital Assets Unrestricted	13,473,466 1,128,011	12,060,003 364,411	25,533,469 1,492,422
TOTAL NET POSITION	\$ 14,601,477	\$ 12,424,414	\$ 27,025,891
	+,551,111	,	7 2. ,520,001

#### Putnam County, Florida Schedule of Revenues, Expenses and Changes in Fund Net Position by Department East Putnam Water Fund For the Year Ended September 30, 2019

	Water Services	Waste-Water Services	
	Department	Department	Total
OPERATING REVENUES	Ф C15 001	ф 940 <del>7</del> 44	Φ 024.725
User Fees and Assessments Miscellaneous	\$ 615,991 21,048	\$ 318,744	\$ 934,735 21,048
iviiscellarieous	21,040	<del></del>	21,040
TOTAL OPERATING REVENUES	637,039	318,744	955,783
OPERATING EXPENSES			
Personal Services	199,474	-	199,474
Contractual Services	2,854	2,932	5,786
Repairs and Maintenance	96,958	7,182	104,140
Other Operating Expenses	196,655	65,288	261,943
Depreciation	816,441	405,032	1,221,473
TOTAL OPERATING EXPENSES	1,312,382	480,434	1,792,816
OPERATING INCOME (LOSS)	(675,343)	(161,690)	(837,033)
NON OPERATING REVENUES (EXPENSES)			
Interest Revenue	13,233	1,004	14,237
Interest Revenue	(406,421)	(100,637)	(507,058)
interest Expense	(400,421)	(100,001)	(007,000)
TOTAL NONOPERATING REVENUES			
(EXPENSES)	(393,188)	(99,633)	(492,821)
INCOME (LOSS) BEFORE CAPITAL CONTRIBUTIONS AND TRANSFERS	(1,068,531)	(261,323)	(1,329,854)
Capital Contributions - Grants	844,541	425,850	1,270,391
Transfers In	847,962	283,060	1,131,022
Transfers in			
CHANGE IN NET POSITION	\$ 623,972	\$ 447,587	\$ 1,071,559
NET POSITION, Beginning of Year			\$ 25,954,332
NET POSITION, End of Year			\$ 27,025,891

#### **Internal Service Funds**

Internal Service Funds are used to account for the financing of goods or services provided by one department to other departments on a cost-reimbursement basis.

The County administers the following Internal Service Funds:

<u>Fleet Maintenance Fund</u> - to account for the costs of providing a maintenance facility for automotive equipment used by other departments.

<u>Group Insurance Reserve Fund</u> - to accumulate funds for the payment of premiums for employees' health and accident insurance.

<u>Risk Management Fund</u> - to account for the costs and the allocation of costs relating to various insurance carried by the County except health and life insurance benefits for County employees.

# Putnam County, Florida Combining Statement of Net Position Internal Service Funds September 30, 2019

	Mai	Fleet ntenance	In	Group surance Reserve	Risk Management Fund		<u>Totals</u>
CURRENT ASSETS Cash and Equivalents Receivables Due from Other Governments	\$	147,587 - 1,209	\$	293,532 695 118,481	\$ 1,777,312 24,842	\$	2,218,431 25,537 119,690
Inventory		193,775					193,775
TOTAL CURRENT ASSETS		342,571		412,708	1,802,154		2,557,433
NONCURRENT ASSETS Capital Assets, Net		14,326					14,326
TOTAL ASSETS		356,897		412,708	1,802,154		2,571,759
DEFERRED OUTFLOWS OF RESOURCES OPEB Pensions TOTAL DEFERRED OUTFLOWS		2,895 79,746 82,641		404 11,579 11,983	538 13,442 13,980		3,837 104,767 108,604
CURRENT LIABILITIES  Accounts Payable and Accrued Liabilities Estimated Liability for Self-Insured Losses Compensated Absences Net Pension Liability		116,397 - 18,360 792		28,336 - 8,100 115	1,284,688 383,026 6,480 134		1,429,421 383,026 32,940 1,041
TOTAL CURRENT LIABILITIES		135,549		36,551	1,674,328		1,846,428
NONCURRENT LIABILITIES  Compensated Absences Estimated Liability for		15,640		6,900	5,520		28,060
Self Insured Losses OPEB Liability		- 24,622		3,439	500,000 4,579		500,000 32,640
Net Pension Liability		249,737		36,260	42,096		328,093
TOTAL NONCURRENT LIABILITIES		289,999		46,599	552,195	_	888,793
TOTAL LIABILITIES		425,548		83,150	2,226,523		2,735,221
DEFERRED INFLOWS OF RESOURCES OPEB Pensions		3,656 28,378		511 4,120	680 4,784		4,847 37,282
TOTAL DEFERRED INFLOWS		32,034		4,631	5,464		42,129
NET POSITION  Net Investment in Capital Assets Unrestricted		14,326 (32,370)		336,910	- (415,853)		14,326 (111,313)
TOTAL NET POSITION	\$	(18,044)	\$	336,910	\$ (415,853)	\$	(96,987)

# Putnam County, Florida Combining Statement of Revenues, Expenses and Changes in Fund Net Position Internal Service Funds For the Year Ended September 30, 2019

	Fleet Maintenance	Group Insurance <u>Reserve</u>	Risk Management Fund	<u>Totals</u>
OPERATING REVENUES				
User Charges	\$ 1,338,597	\$ 5,879,238	\$ 1,527,706	\$ 8,745,541
Miscellaneous	2,919	1,206	103,264	107,389
TOTAL OPERATING REVENUES	1,341,516	5,880,444	1,630,970	8,852,930
OPERATING EXPENSES				
Personal Services	382,850	51,507	67,163	501,520
Insurance	14,427	5,834,258	773,608	6,622,293
Claims Expense	-	-	1,529,967	1,529,967
Contractual Services	476,543	16,193	-	492,736
Repairs and Maintenance	25,148	-	-	25,148
Other Operating Expenses	427,506	453	250	428,209
Depreciation Expense	11,696			11,696
TOTAL OPERATING EXPENSES	1,338,170	5,902,411	2,370,988	9,611,569
OPERATING INCOME (LOSS)	3,346	(21,967)	(740,018)	(758,639)
Transfers In	-	54,608	192,090	246,698
Transfers Out	(1,886)		<u>-</u>	(1,886)
CHANGE IN NET POSITION	1,460	32,641	(547,928)	(513,827)
NET POSITION, Beginning of Year	(19,504)	304,269	132,075	416,840
NET POSITION, End of Year	\$ (18,044)	\$ 336,910	\$ (415,853)	\$ (96,987)

## Putnam County, Florida Combining Statement of Cash Flows – Internal Service Funds For the Year Ended September 30, 2019

	<u>Mai</u>	Fleet intenance	In	Group surance Reserve	Ма	Risk nagement <u>Fund</u>		<u>Totals</u>
CASH FLOWS FROM OPERATING ACTIVITIES	_				_			
Receipts from Customers	\$	1,341,126		5,915,407		1,608,760		3,865,293
Payments to Suppliers		(839,932)	(5	5,824,056)	(	1,589,609)	(8	3,253,597)
Payments to Employees		(359,312)		(51,438)		(60,760)		(471,510)
NET CASH PROVIDED (USED) BY OPERATING ACTIVITIES		141,882		39,913		(41,609)		140,186
CASH FLOWS FROM NONCAPITAL								
FINANCING ACTIVITIES Transfers In				54,608		192,090		246,698
Transfers Out		- (1,886)		34,000		192,090		(1,886)
		(1,000)	_			<del></del>		(1,000)
NET CASH PROVIDED (USED) BY		(4.000)		54.000		400.000		044.040
NONCAPITAL FINANCING ACTIVITIES		(1,886)		54,608		192,090		244,812
NET INCREASE (DECREASE) IN CASH								
AND EQUIVALENTS		139,996		94,521		150,481		384,998
CASH AND EQUIVALENTS, October 1, 2018		7,591		199,011		1,626,831	1	,833,433
CASH AND FOLINAL ENTS: Sentember 20, 2010	ф.	147 507	Φ.	202 522	Φ.	1 777 010		
CASH AND EQUIVALENTS, September 30, 2019	\$	147,587	\$	293,532	<u> </u>	1,777,312	<b>\$</b> 2	2,218,431
RECONCILIATION OF OPERATING INCOME (LOSS) TO NET CASH PROVIDED (USED) BY OPERATING ACTIVITIES:								
Operating Income (Loss) Adjustments to Reconcile Operating Income (Loss) to Net Cash Provided (Used) by Operating Activities:		3,346		(21,967)		(740,018)		(758,639)
Depreciation		11,696		-		-		11,696
Changes in:								
Accounts Receivable		-		(695)		(24,842)		(25,537)
Due From Other Governments		(390)		35,658		-		35,268
Inventory		25,088		<u>-</u>		<b>-</b>		25,088
Deferred Outflows		14,295		3,651		1,913		19,859
Other Assets		-		-		2,632		2,632
Accounts Payable & Accrued Liabilities		80,098		27,113		604,164		711,375
Estimated Liability for Self Insured Losses		-		-		110,279		110,279
Compensated Absences		4,000		- (4.040)		1,000		5,000
OPEB Liability		(7,944)		(1,213)		(73)		(9,230)
Net Pension Liability		10,974		(2,260)		2,954		11,668
Deferred Inflows		719		(374)		382		727
NET CASH PROVIDED (USED) BY OPERATING ACTIVITIES	\$	141,882	\$	39,913	\$	(41,609)	\$	140,186

#### **Fiduciary Funds**

#### **Agency Funds**

Agency funds are used to report resources held in a purely custodial capacity.

The County maintains the following Agency Funds:

<u>Clerk of the Circuit Court Agency Fund</u> – to account for assets held by the Office as an agent for individuals, private organizations, and/or other governments.

<u>Sheriff Agency Fund</u> – to account for assets held by the Office as an agent for individuals, private organizations, and/or other governments.

<u>Tax Collector Agency Fund</u> – to account for assets held by the Office as an agent for individuals, private organizations, and/or other governments.

## Putnam County, Florida Combining Statement of Fiduciary Net Position – Agency Funds September 30, 2019

	Clerk of the Circuit <u>Court</u>	<u>Sheriff</u>	Tax <u>Collector</u>	<u>Totals</u>
ASSETS  Cash and Equivalents  Receivables	\$ 1,042,982 	\$ 78,379 103	\$ 1,887,708 211,112	\$3,009,069 211,215
TOTAL ASSETS	\$ 1,042,982	\$ 78,482	\$ 2,098,820	\$3,220,284
LIABILITIES Assets Held for Others	\$ 1,042,982	\$ 78,482	\$ 2,098,820	\$ 3,220,284

## Putnam County, Florida Combining Statement of Changes in Assets and Liabilities Agency Funds

### For the Year Ended September 30, 2019

Receivables       4,728       -       4,728         Total Assets       1,371,403       5,631,994       5,960,415       1         Liabilities:       Assets Held for Others       \$ 1,371,403       \$ 11,390,859       \$ 11,719,280       \$ 1         SHERIFF Assets:	alance ember 30, 2019
Cash and Equivalents       \$ 1,366,675       \$ 5,631,994       \$ 5,955,687       \$ 1         Receivables       4,728       -       4,728         Total Assets       1,371,403       5,631,994       5,960,415       1         Liabilities:       Assets Held for Others       \$ 1,371,403       \$ 11,390,859       \$ 11,719,280       \$ 1         SHERIFF       Assets:	
Receivables       4,728       -       4,728         Total Assets       1,371,403       5,631,994       5,960,415       1         Liabilities:       Assets Held for Others       \$ 1,371,403       \$ 11,390,859       \$ 11,719,280       \$ 1         SHERIFF Assets:	
Total Assets 1,371,403 5,631,994 5,960,415 1  Liabilities:     Assets Held for Others \$ 1,371,403 \$ 11,390,859 \$ 11,719,280 \$ 1  SHERIFF Assets:	,042,982
Liabilities:     Assets Held for Others \$ 1,371,403 \$ 11,390,859 \$ 11,719,280 \$ 1  SHERIFF Assets:	-
Assets Held for Others \$ 1,371,403 \$ 11,390,859 \$ 11,719,280 \$ 1  SHERIFF Assets:	,042,982
SHERIFF Assets:	
Assets:	,042,982
Assets:	
Cash and Equivalents \$ 132,265 \$ 1,208,904 \$ 1,262,790 \$	78,379
Receivables - 103 -	103
Total Assets 132,265 1,209,007 1,262,790	78,482
Liabilities:	
Assets Held for Others \$ 132,265 \$ 1,257,873 \$ 1,311,656 \$	78,482
TAX COLLECTOR	
Assets:	
	,887,708
Receivables 222,380 19,135,054 19,146,322	211,112
	,098,820
Liabilities:	
	,098,820
TOTALS - ALL AGENCY FUNDS	
Assets:	
	,009,069
Receivables 227,108 19,135,157 19,151,050	211,215
	,220,284
Liabilities:	<u></u>
Assets Held for Others \$ 3,395,628 \$ 101,322,740 \$ 101,498,084 \$ 3	,220,284

## **Discretely Presented Component Unit**

<u>The Putnam County Development Authority</u> – promotes economic growth and development in all areas of the county.

# Putnam County Development Authority Statement of Net Position September 30, 2019

ASSETS:	
CURRENT ASSETS	
Cash and Equivalents	\$ 192,033
Investments in Certificates of Deposits	114,898
TOTAL CURRENT ASSETS	306,931
NONCURRENT ASSETS	470.070
Non Depreciable Capital Assets	473,853
Depreciable Capital Assets, Net	73,516
TOTAL NONCURRENT ASSETS	547,369
TOTAL ASSETS	854,300
LIABILITIES:	
CURRENT LIABILITIES	
Accounts Payable and Accrued Liabilities	184
NET POSITION	
Net Investment in Capital Assets	547,369
Unrestricted	306,931
TOTAL NET POSITION	\$ 854,116

## Putnam County Development Authority Statement of Revenues, Expenses and Changes in Fund Net Position For the Year Ended September 30, 2019

OPERATING REVENUES Rent Bond Fees	\$ 10,505 19,600
TOTAL OPERATING REVENUES	 30,105
OPERATING EXPENSES	
Contractual Services	21,050
Other Operating Expenses	1,630
Depreciation Expense	3,956
TOTAL OPERATING EXPENSES	26,636
OPERATING INCOME (LOSS)	3,469
NON OPERATING REVENUES	
Interest Revenue	1,490
CHANGE IN NET POSITION	4,959
NET POSITION, October 1, 2018	 849,157
NET POSITION, September 30, 2019	\$ 854,116

### Putnam County Development Authority Statement of Cash Flows For the Year Ended September 30, 2019

CASH FLOWS FROM OPERATING ACTIVITIES		
Receipts from Customers	\$	30,105
Payments to Suppliers	·	(22,680)
Taymone to suppliers		(22,000)
NET CASH PROVIDED BY OPERATING ACTIVITIES		7,425
NET CASH FROVIDED BY OF EIVATING ACTIVITIES		7,425
CASH FLOWS FROM INVESTING ACTIVITIES		
		204
Interest on Cash & Equivalents		301
CHANGE IN CACH AND FOLINALENTO		7 700
CHANGE IN CASH AND EQUIVALENTS		7,726
0.4011 4NID FOLUN (AL ENITO O. 1. 1. 4. 0040		101007
CASH AND EQUIVALENTS, October 1, 2018		184,307
0.4011 AND FOUR ALENTS OF A 1 1 00 0040	•	100.000
CASH AND EQUIVALENTS, September 30, 2019	\$	192,033
RECONCILIATION OF OPERATING INCOME TO NET CASH		
PROVIDED BY OPERATING ACTIVITIES:		
	Φ	2.460
Operating Income	\$	3,469
Depreciation		3,956
	_	
NET CASH PROVIDED BY OPERATING ACTIVITIES	\$	7,425
NONCASH INVESTING ACTIVITIES:		
Change in fair value of investments	\$	1,189

## Putnam County, Florida Schedule of Expenditures of Federal Awards and State Financial Assistance For the Year Ended September 30, 2019

	Federal CFDA	Contract			Program	Expenditures to
Federal Agency	Number	<u>Number</u>	Ехр	<u>enditures</u>	<u>Total</u>	<u>Subrecipients</u>
DEPARTMENT OF AGRICULTURE						
Emergency Watershed Protection Program	10.923	NR184209XXXXC025	\$	594,220		
DEPARTMENT OF JUSTICE						-
Direct Assistance:						
State Criminal Alien Assistance Program	16.606	2019-AP-BX-0077		4,499		
Asset Forfeiture Program-Equitable Sharing	16.922			2,388		
Passed Through Office of Attorney General:						
Crime Victim Assistance	16.575	VOCA-2018-PCSO 0-00230		107,494		
Passed Through Florida Coalition Against Domestic Violence:						
Violence Against Women Formula Grant	16.588	19-8023-LE-ENH		51,861		
Violence Against Women Formula Grant	16.588	19-8023-LE-Equipment		15,986		
Violence Against Women Formula Grant	16.588	20-8023-LE-ENH		13,160	81,007	
Passed Through Bureau of Justice Assistance						
Bulletproof Vest Partnership	16.607			2,154		-
Passed Through Florida Depart. of Law Enforcement:						
Byrne Justice Assistance Grant Program	16.738	2017-MU-BX-0187		12,677		
Byrne Justice Assistance Grant Program	16.738	2017-DJ-BX-0683		23,925		
Byrne Justice Assistance Grant Program	16.738	2018-DJ-BX-0152		21,971	58,573	
DEPARTMENT OF TRANSPORTATION						
Passed Through Florida Department of Transportation:						
Highway Planning and Construction Cluster:						
- Sport Compelx	20.205	433996-1-38-01		47,192		
Highway Planning and Construction Cluster:		430512-1-58-01 and				
- Crescent City Bike Trail	20.205	430512-1-68-40		12,956		-
Highway Planning and Construction Cluster:						
- Recreational Trails Program (Tanglewylde Park)	20.219	T15035		182,658		
Total Highway Planning and Construction Cluster					242,806	

The accompanying notes are an integral part of this schedule. (continued)

## Putnam County, Florida Schedule of Expenditures of Federal Awards and State Financial Assistance For the Year Ended September 30, 2019

Federal Agency	Federal CFDA <u>Number</u>	Contract <u>Number</u>	Expenditures	Program <u>Total</u>	Expenditures to <u>Subrecipients</u>
GENERAL SERVICES ADMINISTRATION					
Passed Through State Department of Management Services: Federal Surplus Property	39.003		5,760		-
ELECTIONS ASSISTANCE COMMISSION					
Passed Through Department of State, Division of Elections					
HAVA Title II Voting Systems Assistance	90.401	MOA 2012-2013-001-PUT	5,228		
HAVA Title II Voting Systems Assistance	90.401	MOA 2015-2016-0006-PUT	25,555		
HAVA Title II Voting Systems Assistance	90.401	MOA 2016-2017-001-PUT	6,632		
HAVA Title II Voting Systems Assistance	90.401	MOA 2018-2019-001-PUT	8,660	47.040	-
HAVA Title II Voting Systems Assistance	90.401	MOA 2018-2019-004-PUT	1,243	47,318	
DEPARTMENT OF HEALTH AND HUMAN SERVICES					
Passed Through State Department of Revenue:					
Child Support Enforcement - Title IV-D Reimbursements	93.563	CSS90/1901 FLCSES	277,592		-
EXECUTIVE OFFICE OF THE PRESIDENT					
Office of National Drug Control and Policy					
Passed Through St. Johns County, Florida:					
HIDTA - DEA Task Force Overtime	95.001	DEAOTF	18,378	18,378	-
DEPARTMENT OF HOMELAND SECURITY					
Passed Through State Division of Emergency Management:					
Disaster Grants - Public Assist Hurricane Irma	97.036	PA-00-04-64-02-042	2,869,770		
Disaster Grants - Public Assist Hurricane Irma	97.036	8402F/Z0005	9,472	2,879,242	-
Hazard Mitigation - Paradise Pt WW Treatment Facility	97.039	DR-4283-061-R/H0073	34,500		
Hazard Mitigation - Pt Buena Vista WW Treatment Facility	97.039	DR-4283-071-R/H0088	101,250	135,750	
Emergency Management Performance Grants	97.042	19-FG-AF-04-64-01-120	45,836		-
Emergency Management Performance Grants	97.042	G0032	24,679	70,515	
TOTAL EXPENDITURES OF FEDERAL AWARDS			\$ 4,527,696	i	\$ -

## Putnam County, Florida Schedule of Expenditures of Federal Awards and State Financial Assistance For the Year Ended September 30, 2019

	0054	O a waters at		Dunin of	Expenditures
State Agency	CSFA <u>Number</u>	Contract <u>Number</u>	Expenditures	Project <u>Total</u>	to <u>Subrecipients</u>
EXECUTIVE OFFICE OF THE GOVERNOR					
Division of Emergency Management					
Emergency Management Program	31.063	19-BG-21-04-64-01-047			\$ -
Emergency Management Program Hurricane Shelter Retrofit Project	31.063 31.068	A0031 18SR-3B-04-64-01-392	15,119 9,480	118,260	-
Figure Sheller Retrollt Floject	31.000	10311-36-04-04-01-392	9,400		
DEPARTMENT OF ENVIRONMENTAL PROTECTION					
Small County Consolidated Grants	37.012	SC927	90,909		-
Statewide Surface Water Restoration & Wastewater					
Projects: Dog Branch Creek	37.039	LP54061	98,522		-
Water line to East Palatka Fire Station	37.039	LP54063	844,541	943,063	-
FLORIDA HOUSING FINANCE CORPORATION					
State Housing Initiatives Program	40.901	2014 - 2015	231,970		_
State Housing Initiatives Program	40.901	2015 - 2016	41,390	273,360	_
0					
DEPARTMENT OF AGRICULTURE AND CONSUMER SERVICE	CES				
Mosquito Control - State Aid	42.003	25506	34,481		-
ELODIDA DEDADTMENT DE EINANCIAL SEDVICES					
FLORIDA DEPARTMENT OF FINANCIAL SERVICES  Direct Assistance - Local Gov't Fire Service Grant	43.007	2372A/FM390	903,180		_
Billoct, Bolotanoo Ecoan Cov (1 iio Col vice Grant	10.007	201211111000	000,100		
DEPARTMENT OF STATE AND SECRETARY OF STATE					
State Aid to Libraries	45.030	19-ST-53	164,955		-
Historic Preservation Grant - Old Jail Restoration	45.031	19.h.sm.100.007/9H007	50,000		-
DEPARTMENT OF EDUCATION					
Coach Aaron Feis Guardian Program	48.14	96U-90210-9D001	150,527		-
DEPARTMENT OF TRANSPORTATION	55.000	400000 4 50 04	4 047 700		
Small County Outreach Program - Ft. Gates Ferry Rd Small County Outreach Program - Ashley Lake Blvd	55.009 55.009	433032-1-58-01 436460-1-54-01	1,017,706 1,344,202		-
Small County Outreach Program - Ashley Lake Blvd Small County Outreach Program - Lake Susan Rd	55.009	435331-2-54-01	1,094,767		-
Small County Outreach Program - East Towles Rd	55.009	442645-1-54-01	112,510		<u>-</u>
Small County Outreach Program - St. Johns Ave.	55.009	440003-1-54-01	404,449	3,973,634	-
Transportation Regional Incentive Program:					
- Resurface CR216	55.026	434551-1-54-01	34,451		-
DEPARTMENT OF HEALTH  Florida EMS County Grant Program	64.005	C7054	4 101		
Florida Elvis County Grant Flogram	04.000	C7054	4,121		-
DEPARTMENT OF MANAGEMENT SERVICES					
E911 State Grant Program	72.001	18-11-12	63,187		-
E911 State Grant Program	72.001	18-11-13	4,550	67,737	-
Putnam County Public Safety Communications					
- Equipment Upgrade	72.005	DMS 18/19-002	789,286		-
FISH AND WILDLIFE CONSERVATION COMMISSION					
Derelict Vessel Removal Grant	77.005	18265	48,600		-
TOTAL EVDENDITLIBES OF STATE FINANCIAL ASSISTANCE	=		¢ 7,656,044		<u>¢</u>
TOTAL EXPENDITURES OF STATE FINANCIAL ASSISTANCE	=	:	\$ 7,656,044		<u> </u>

The accompanying notes are an integral part of this schedule. (concluded)

#### **Putnam County, Florida**

### Notes to Schedule of Expenditures of Federal Awards and State Financial Assistance For the Year Ended September 30, 2019

#### NOTE 1 – BASIS OF PRESENTATION

The accompanying Schedule of Expenditures of Federal Awards and State Financial Assistance includes the federal and state award activity of the County under programs of the federal and state government for the year ended September 30, 2019. The information in this Schedule is presented in accordance with the requirements of Title 2 U.S. Code of Federal Regulations Part 200, Uniform Administrative Requirements, Cost Principles, and Audit Requirements for Federal Awards (Uniform Guidance) and Chapter 10.550, Rules of the Auditor General.

Because this schedule presents only a selected portion of the operations of the County, it is not intended to and does not present the financial position, changes in net position or cash flows of the County.

#### NOTE 2 – SUMMARY OF SIGNIFICANT ACCOUNTING POLICIES

Expenditures reported on this schedule are reported on the modified accrual basis of accounting. Such expenditures are recognized when they become a demand on current available financial resources. Expenditures on contracts dated before or on December 26, 2014 are recognized following the cost principles in OMB Circular A-133, and expenditures on all subsequent contracts are recognized following the cost principles contained in the Uniform Guidance, wherein certain types of expenditures are not allowable or are limited as to reimbursement. Negative amounts shown on the schedules represent adjustments or credits made in the normal course of business to amounts reported as expenditures in prior years.

#### NOTE 3 - INDIRECT COST RATE

The County has elected not to use the 10% de minimis indirect cost rate as outlined in the Uniform Guidance.

#### NOTE 4 – SUBRECIPIENTS

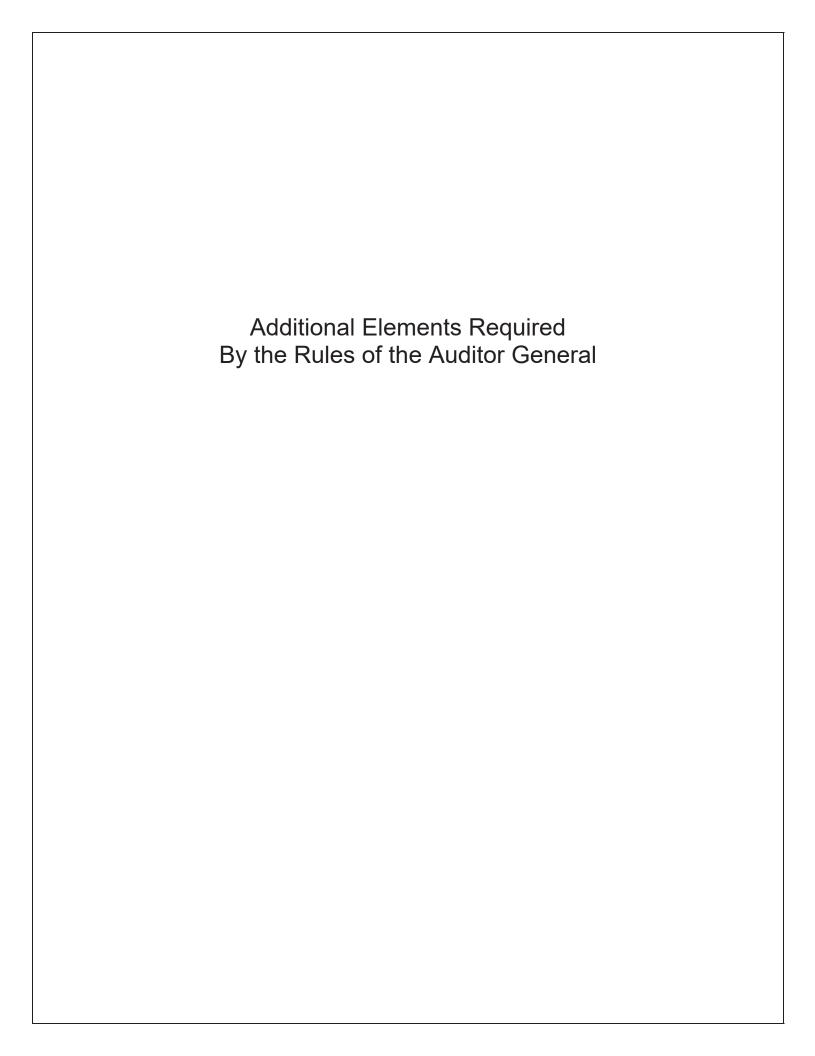
The County did not provide federal or state awards to sub-recipients.

#### NOTE 5 – PRIOR YEAR EXPENDITURES

Expenditures of \$2,879,242 for Hurricane Irma were incurred in a prior year and expenditures of \$79,522 for Coach Aaron Feis Guardian Program were incurred in a prior year.

#### NOTE 6 - OTHER

The County does not participate in any loan or loan guarantee programs, nor did the County receive any non-cash federal or state assistance in fiscal year 2019.





Carr, Riggs & Ingram, LLC 906 South State Road 19 Palatka, Florida 32177

(386) 325-4561 (386) 328-1014 (fax) www.cricpa.com

#### MANAGEMENT LETTER

The Honorable County Commissioners Putnam County, Florida

We have audited the financial statements of Putnam County, Florida (the "County"), as of and for the fiscal year ended September 30, 2019, and have issued our report thereon dated March 25, 2020. That report should be considered in conjunction with this management letter.

We conducted our audit in accordance with auditing standards generally accepted in the United States of America, the standards applicable to financial audits contained in *Government Auditing Standards*, issued by the Comptroller General of the United States, and the audit requirements of Title 2 U.S. *Code of Federal Regulations* Part 200, *Uniform Administrative Requirements, Cost Principles, and Audit Requirements of Federal Awards* (Uniform Guidance). Additionally, our audit was conducted in accordance with the provisions of Chapter 10.550, Rules of the Auditor General, which govern the conduct of local governmental entity audits performed in the State of Florida and require that certain items be addressed in this letter.

#### **Prior Audit Findings**

The Rules of the Auditor General require that we comment as to whether or not corrective actions have been taken to address findings and recommendations made in the preceding audit. If the audit findings in the preceding audit report are uncorrected, we are required to identify those findings that were also included in the second preceding audit report. These requirements of the Rules of the Auditor General are addressed in the schedule of findings and questioned costs that accompanies this letter. Prior year findings 2018-001 is repeated as 2019-001. The County corrected prior year findings 2018-002 and 2018-003.

#### **Financial Condition**

As required by the Rules of the Auditor General, the scope of our audit included a review of the provisions of Section 218.503, Florida Statutes, "Determination of Financial Emergency." In connection with our audit, we determined that the County has not met one or more of the conditions described in Section 218.503(1), Florida Statutes.

Also, as required by the Rules of the Auditor General, we applied financial condition assessment procedures, as of the end of the fiscal year, pursuant to Rule 10.556(8). It is management's responsibility to monitor financial condition, and our financial condition assessment was based in part on representations made by management and the review of financial information provided by management. The application of such procedures did not reveal evidence of "deteriorating financial condition" as that term is defined in Rule 10.554.

#### **Other Matters**

As required by the Rules of the Auditor General, we performed separate audits of each of the County's constitutional officers. The comments included in those separately-issued reports should be considered in conjunction with this management letter.

The purpose of this management letter is solely to comply with the requirements of Chapter 10.550, Rules of the Auditor General. Accordingly, this communication is not suitable for any other purpose.

We wish to take this opportunity to thank you and your staff for the cooperation and courtesies extended to us during the course of the audit. Please let us know if you have any questions or comments concerning this letter, our accompanying reports, or other matters.

Palatka, Florida March 25, 2020

Can Rigge & Ingram, L.L.C.



(386) 325-4561 (386) 328-1014 (fax) www.cricpa.com

#### INDEPENDENT ACCOUNTANTS' REPORT ON COMPLIANCE WITH SECTION 218.415. FLORIDA STATUTES

The Honorable County Commissioners Putnam County, Florida

We have examined the Putnam County, Florida's (the "County") compliance with the requirements of Section 218.415, Florida Statutes, Local Government Investment Policies, during the year ended September 30, 2019. Management is responsible for the County's compliance with the specified requirements. Our responsibility is to express an opinion on the County's compliance with the specified requirements based on our examination.

Our examination was conducted in accordance with attestation standards established by the American Institute of Certified Public Accountants. Those standards require that we plan and perform the examination to obtain reasonable assurance about whether the County complied, in all material respects, with the specified requirements referenced above. An examination involves performing procedures to obtain evidence about whether the County complied with the specified requirements. The nature, timing, and extent of the procedures selected depend on our judgement, including an assessment of the risks of material noncompliance, whether due to fraud or error. We believe that the evidence we obtained is sufficient and appropriate to provide a reasonable basis for our opinion.

Our examination does not provide a legal determination on the County's compliance with specified requirements.

In our opinion, the County complied, in all material respects, with the aforementioned requirements for the year ended September 30, 2019.

This report is intended solely for the information and use of management and the State of Florida Auditor General, and is not intended to be and should not be used by anyone other than these specified parties.

Palatka, Florida March 25, 2020

Can Rigge & Ingram, L.L.C.

- 138 -



Carr, Riggs & Ingram, LLC 906 South State Road 19 Palatka, Florida 32177

(386) 325-4561 (386) 328-1014 (fax) www.cricpa.com

## INDEPENDENT ACCOUNTANTS' REPORT ON COMPLIANCE WITH SECTIONS 365.172(10) AND 365.173(2)(d), FLORIDA STATUTES

The Honorable County Commissioners Putnam County, Florida

We have examined Putnam County, Florida's (the "County") compliance with the requirements of Section 365.172(10), Florida Statutes, *Authorized Expenditures of E911 Fee*, and Section 365.173(2)(d), Florida Statutes, *Distribution and Use of (E911) Funds*, during the year ended September 30, 2019. Management is responsible for the County's compliance with the specified requirements. Our responsibility is to express an opinion on the County's compliance with the specified requirements based on our examination.

Our examination was conducted in accordance with attestation standards established by the American Institute of Certified Public Accountants. Those standards require that we plan and perform the examination to obtain reasonable assurance about whether the County complied, in all material respects, with the specified requirements referenced above. An examination involves performing procedures to obtain evidence about whether the County complied with the specified requirements. The nature, timing, and extent of the procedures selected depend on our judgement, including an assessment of the risks of material noncompliance, whether due to fraud or error. We believe that the evidence we obtained is sufficient and appropriate to provide a reasonable basis for our opinion.

Our examination does not provide a legal determination on the County's compliance with specified requirements.

In our opinion, the County complied, in all material respects, with the aforementioned requirements for the year ended September 30, 2019.

This report is intended solely for the information and use of management and the State of Florida Auditor General, and is not intended to be and should not be used by anyone other than these specified parties.

Palatka, Florida March 25, 2020

Can, Rigge & Ingram, L.L.C.





(386) 325-4561 (386) 328-1014 (fax) www.cricpa.com

INDEPENDENT AUDITORS' REPORT ON INTERNAL CONTROL OVER FINANCIAL REPORTING AND ON COMPLIANCE AND OTHER MATTERS BASED ON AN AUDIT OF FINANCIAL STATEMENTS PERFORMED IN ACCORDANCE WITH GOVERNMENT AUDITING STANDARDS

The Honorable County Commissioners Putnam County, Florida

We have audited, in accordance with the auditing standards generally accepted in the United States of America and the standards applicable to financial audits contained in *Government Auditing Standards* issued by the Comptroller General of the United States, the financial statements of the governmental activities, the business-type activities, each major fund, and the aggregate discretely presented component unit and remaining fund information of Putnam County, Florida (the "County"), as of and for the year ended September 30, 2019, and the related notes to the financial statements, which collectively comprise the County's basic financial statements, and have issued our report thereon dated March 25, 2020.

#### **Internal Control Over Financial Reporting**

In planning and performing our audit of the financial statements, we considered the County's internal control over financial reporting (internal control) to determine the audit procedures that are appropriate in the circumstances for the purpose of expressing our opinions on the financial statements, but not for the purpose of expressing an opinion on the effectiveness of the County's internal control. Accordingly, we do not express an opinion on the effectiveness of the County's internal control.

A deficiency in internal control exists when the design or operation of a control does not allow management or employees, in the normal course of performing their assigned functions, to prevent, or detect and correct, misstatements on a timely basis. A material weakness is a deficiency, or a combination of deficiencies, in internal control, such that there is a reasonable possibility that a material misstatement of the entity's financial statements will not be prevented, or detected and corrected on a timely basis. A significant deficiency is a deficiency, or a combination of deficiencies, in internal control that is less severe than a material weakness, yet important enough to merit attention by those charged with governance.

Our consideration of internal control was for the limited purpose described in the first paragraph of this section and was not designed to identify all deficiencies in internal control that might be material weaknesses or significant deficiencies and therefore, material weaknesses or significant deficiencies may exist that were not identified. Given these limitations, during our audit we did not identify any deficiencies in internal control that we consider to be material weaknesses. We did identify certain deficiencies in internal control, described in the accompanying schedule of findings and questioned costs as items 2019-001 and 2019-002, which we consider to be significant deficiencies.

#### **Compliance and Other Matters**

As part of obtaining reasonable assurance about whether the County's financial statements are free of material misstatement, we performed tests of its compliance with certain provisions of laws, regulations, contracts, and grant agreements, noncompliance with which could have a direct and material effect on the determination of financial statement amounts. However, providing an opinion on compliance with those provisions was not an objective of our audit and, accordingly, we do not express such an opinion. The results of our tests disclosed no instances of noncompliance or other matters that are required to be reported under *Government Auditing Standards*.

However, we did note a matter that is reported in the accompanying schedule of findings and questioned costs as item 2019-003.

We also noted certain matters that we have reported in separately-issued reports for the County's constitutional officers.

#### The County's Response to Finding

Can Rigge & Ingram, L.L.C.

The County's response to the findings identified in our audit is described in its accompanying letter of response. The County's response was not subjected to the auditing procedures applied in the audit of the financial statements and, accordingly, we express no opinion on it.

#### **Purpose of this Report**

The purpose of this report is solely to describe the scope of our testing of internal control and compliance and the results of that testing, and not to provide an opinion on the effectiveness of the entity's internal control or on compliance. This report is an integral part of an audit performed in accordance with *Government Auditing Standards* in considering the entity's internal control and compliance. Accordingly, this communication is not suitable for any other purpose.

Palatka, Florida March 25, 2020





(386) 325-4561 (386) 328-1014 (fax) www.cricpa.com

INDEPENDENT AUDITORS' REPORT ON COMPLIANCE FOR EACH MAJOR FEDERAL PROGRAM AND STATE PROJECT AND REPORT ON INTERNAL CONTROL OVER COMPLIANCE REQUIRED BY THE UNIFORM GUIDANCE AND CHAPTER 10.550, RULES OF THE AUDITOR GENERAL

The Honorable County Commissioners Putnam County, Florida

#### Report on Compliance for Each Major Federal Program and State Project

We have audited Putnam County, Florida's (the "County") compliance with the types of compliance requirements described in the *OMB Compliance Supplement* and the requirements described in the Department of Financial Services' State Projects Compliance Supplement that could have a direct and material effect on each of its major federal programs and state projects for the year ended September 30, 2019. The County's major federal program and state projects are identified in the summary of auditors' results section of the accompanying schedule of findings and questioned costs.

#### Management's Responsibility

Management is responsible for compliance with federal and state statutes, regulations, and the terms and conditions of its federal and state awards applicable to its federal programs and state projects.

#### **Auditors' Responsibility**

Our responsibility is to express an opinion on compliance for each of the County's major federal programs and state projects based on our audit of the types of compliance requirements referred to above. We conducted our audit of compliance in accordance with auditing standards generally accepted in the United States of America; the standards applicable to financial audits contained in *Government Auditing Standards*, issued by the Comptroller General of the United States; the audit requirements of Title 2 U.S. *Code of Federal Regulations* Part 200, *Uniform Administrative Requirements, Cost Principles, and Audit Requirements for Federal Awards* (Uniform Guidance), and Chapter 10.550, Rules of the Auditor General. Those standards, the Uniform Guidance, and Chapter 10.550, Rules of the Auditor General, require that we plan and perform the audit to obtain reasonable assurance about whether noncompliance with the types of compliance requirements referred to above that could have a direct and material effect on a major federal program or state project occurred. An audit includes examining, on a test basis, evidence about the County's compliance with those requirements and performing such other procedures as we considered necessary in the circumstances.

We believe that our audit provides a reasonable basis for our opinion on compliance for each major federal program and state project. However, our audit does not provide a legal determination of the County's compliance.

#### Opinion on Each Major Federal Program and State Project

In our opinion, the County complied, in all material respects, with the types of compliance requirements referred to above that could have a direct and material effect on each of its major federal programs and state projects for the year ended September 30, 2019.

#### Report on Internal Control Over Compliance

Management of the County is responsible for establishing and maintaining effective internal control over compliance with the types of compliance requirements referred to above. In planning and performing our audit of compliance, we considered the County's internal control over compliance with the types of requirements that could have a direct and material effect on each major federal program and state project to determine the auditing procedures that are appropriate in the circumstances for the purpose of expressing an opinion on compliance for each major federal program and state project and to test and report on internal control over compliance in accordance with the Uniform Guidance and Chapter 10.550, Rules of the Auditor General, but not for the purpose of expressing an opinion on the effectiveness of internal control over compliance. Accordingly, we do not express an opinion on the effectiveness of Putnam County, Florida's internal control over compliance.

A deficiency in internal control over compliance exists when the design or operation of a control over compliance does not allow management or employees, in the normal course of performing their assigned functions, to prevent, or detect and correct, noncompliance with a type of compliance requirement of a federal program or state project on a timely basis. A material weakness in internal control over compliance is a deficiency, or combination of deficiencies, in internal control over compliance, such that there is a reasonable possibility that material noncompliance with a type of compliance requirement of a federal program or state project will not be prevented, or detected and corrected, on a timely basis. A significant deficiency in internal control over compliance is a deficiency, or a combination of deficiencies, in internal control over compliance with a type of compliance requirement of a federal program or state project that is less severe than a material weakness in internal control over compliance, yet important enough to merit attention by those charged with governance.

Our consideration of internal control over compliance was for the limited purpose described in the first paragraph of this section and was not designed to identify all deficiencies in internal control over compliance that might be material weaknesses or significant deficiencies. We did not identify any deficiencies in internal control over compliance that we consider to be material weaknesses. However, material weaknesses may exist that were not identified.

The purpose of this report on internal control over compliance is solely to describe the scope of our testing of internal control over compliance and the results of that testing based on the requirements of the Uniform Guidance and Chapter 10.550, Rules of the Auditor General. Accordingly, this report is not suitable for any other purpose.

Cau, Rigge & Ingram, L.L.C.
Palatka, Florida

Yes

## Schedule of Findings and Questioned Costs

#### **SECTION I – SUMMARY OF AUDITORS' RESULTS**

SECTIO	N I – SUMMARY OF AUDITORS' RESULTS	
	al Statements: Type of auditors' report issued	Unmodified
2.	Internal control over financial reporting: a. Material weaknesses identified?	No
	b. Significant deficiencies identified not considered to be material wea	knesses? Yes
	c. Noncompliance material to the financial statements noted?	No
	and State Awards: Type of auditors' report issued on compliance for major programs/proje	ects Unmodified
2.	Internal control over major programs/projects: a. Material weaknesses identified?	No
	b. Significant deficiencies identified not considered to be material wea	knesses? None noted
3.	Any audit findings disclosed that are required to be reported in accordance with 2CFR section 200.516(a) and Chapter 10.557, Rules of the Auditor General?	
4.	Identification of major programs/projects:	
	Federal Program	Federal <a href="#">CFDA Number</a>
	Disaster Grants-Public Assistance	97.036
	State Projects	State CFSA Number
	Statewide Surface Water Restoration and Wastewater Projects	37.039
	Local Government Fire Service Grants Small County Outreach Program	43.007 55.009
	Putnam County Public Safety Communications Equipment Upgrade Project	72.005
5.	Dollar threshold used to distinguish between type A and type B federal and state projects:	programs \$750,000

6. Auditee qualified as low-risk auditee under 2 CFR 200.520?

#### Schedule of Findings and Questioned Costs

#### **SECTION II – FINANCIAL STATEMENT FINDINGS**

(Similar item reported in previous audit report as item 2018-001 and 2017-002)

**2019-001 Criteria:** The County is responsible for designing and implementing controls, including information technology (IT) controls that provide reasonable assurance that a risk of material misstatement would not occur as a result of a control.

**Condition:** The County's IT controls relative to financial reporting systems do currently provide reasonable assurance that a risk of material misstatement would not occur as a result of an IT control. However, certain additional IT controls should be strengthened. During the year ending September 30, 2019, an IT strategic plan was not in place and policies and procedures for backups had not been documented. As of March 1, 2020, the County is working on developing a data backup and recovery policy.

Cause: The County has not performed an IT risk assessment.

**Effect:** Inconsistent processes or unnecessary vulnerability of systems could occur without approved plans, policies & procedures.

**Recommendation:** a) Create and implement an IT strategic plan and perform an IT risk assessment addressing both internal and external risks to IT systems. b) Develop formalized data back-up policies & procedures to ensure the availability of financial data back-ups.

**Views of responsible officials:** See accompanying corrective action plan.

**2019-002 Criteria:** Ambulance billings should be processed and bills should be mailed out for collections on a timely basis to ensure the County is maximizing the collectability of the receivables for ambulance services provided by the County.

**Condition:** Ambulance billings were not being input into the billing system and bills were not being mailed out on a timely basis. During the fiscal year ending September 30, 2019, ambulance billings were approximately 6 months behind.

**Cause:** Unavailable staff in place to keep up with the billings on a timely basis.

**Effect:** The collectability of the ambulance receivables will decrease when the bills are not processed timely.

**Recommendation:** Ambulance billings should be processed and bills should mailed out on a monthly basis.

**Views of responsible officials:** See accompanying corrective action plan.

### Schedule of Findings and Questioned Costs

**2019-003 Criteria:** The County's "Payments to the Contractor" form requires certification by the construction engineer in charge and approval of payment by the department director.

**Condition:** For one vendor there were several instances where the certification by the construction engineer in charge was not obtained.

**Cause:** Department director was approving payment without the certification by the construction engineer in charge.

**Effect:** Without the certification of the construction engineer in charge, invoices from the one vendor could have been paid prior to work being completed.

**Recommendation:** Both the certification signature by the construction engineer in charge and approval of payment by the department director should be obtained on the "Payments to the Contractor" form prior to payment being made to vendors.

Views of responsible officials: See accompanying corrective action plan.

SECTION III – FINDINGS AND QUESTIONED COSTS - FEDERAL PROGRAMS

-None -

SECTION IV – FINDINGS AND QUESTIONED COSTS - STATE PROJECTS

-None -

### Putnam County, Florida

Summary Schedule of Prior Audit Findings (Relative to Federal Programs and State Projects)

There were no prior audit findings relative to federal programs and state projects.



#### **BOARD OF COUNTY COMMISSIONERS**

BILL PICKENS
District 1

JEFF RAWLS
District 2

TERRY TURNER
District 3

LARRY HARVEY District 4 BUDDY GODDARD District 5

March 25, 2020

The Honorable Sherill F. Norman Florida Auditor General P. O. Box 1735 Tallahassee, FL 32302

Dear Ms. Norman:

In accordance with Section 218.39, Florida Statutes, the following statements are submitted in response to the Putnam County Board of County Commissioners Audit Report for the fiscal year ending September 30, 2019. The responses are keyed to the numbering of the Schedule of Findings:

2019-001 County administration is currently evaluating IT procedures, risks, and back up policies to ensure the availability and stability of financial data. At this time, the data backup and recovery policy is almost complete.

2019-002 The County implemented new billing software and hired another billing clerk at the ambulance department. The new software is more efficient because it has built in programming to verify patient demographic information. It also has a feature to verify insurance coverages which reduces billing time. Previously, the billing department had to search various websites for insurance coverage for each patient. Management is continuing to monitor the billing progress of the department to ensure that billings become current during fiscal year 2020.

2019-003 The County has directed that an engineer/project manager will be assigned to each project and must approve contractor pay requests – the "payments to the Contractor" form. In addition, the Finance department will not process payment for contractor pay requests without a separate signature from the engineer/project manager.

Sincerely,

Terry Suggs

County Administrator

## Putnam County Clerk of the Circuit Court

**Audit Report** 

**September 30, 2019** 



### Putnam County Clerk of the Circuit Court September 30, 2019

### **Table of Contents**

	<u>Page</u>
Independent Auditors' Report	1
Financial Statements	
Governmental Funds:	
Balance Sheet	4
Statement of Revenues, Expenditures and Changes in Fund Balances	5
Fiduciary Funds:	
Statement of Fiduciary Net Position	6
Notes to Financial Statements	7
Required Supplementary Information	
Schedule of Revenues, Expenditures and Changes in Fund Balances – Budget and Actual – General Fund	12
Schedule of Revenues, Expenditures and Changes in Fund Balances – Budget and Actual – Court Fund	13
Schedule of Revenues, Expenditures and Changes in Fund Balances – Budget and Actual – Records Modernization Fund	14
Schedule of Revenues, Expenditures and Changes in Fund Balances – Budget and Actual – Article V Records Modernization Fund	15
Supplementary Information	
Combining Statement of Fiduciary Net Position – Agency Funds	16
Additional Elements Required by the Rules of the Auditor General	
Management Letter	17
Independent Auditors' Report on Internal Control Over Financial Reporting and on Compliance and Other Matters Based on an Audit of Financial Statements Performed in Accordance with <i>Government Auditing</i> Standards	18

### **Table of Contents**

Independent Accountants' Report on Compliance with Section 218.415, Florida Statutes.	20
Independent Accountants' Report on Compliance with Sections 28.35 and 28.36, Florida Statutes.	21
Independent Accountants' Report on Compliance with Section 61.181, Florida Statutes.	22
Schedule of Findings	23
Elected Official's Response to Auditors' Comments	





(386) 325-4561 (386) 328-1014 (fax) www.cricpa.com

#### INDEPENDENT AUDITORS' REPORT

The Honorable Tim Smith Clerk of the Circuit Court Putnam County, Florida

#### **Report on the Financial Statements**

We have audited the accompanying financial statements of each major fund and the aggregate remaining fund information of the Putnam County Clerk of the Circuit Court (the "Office") as of and for the year ended September 30, 2019, and the related notes to the financial statements, which collectively comprise the Office's financial statements as listed in the table of contents.

#### Management's Responsibility for the Financial Statements

Management is responsible for the preparation and fair presentation of these financial statements in accordance with accounting principles generally accepted in the United States of America; this includes the design, implementation, and maintenance of internal control relevant to the preparation and fair presentation of financial statements that are free from material misstatement, whether due to fraud or error.

#### Auditors' Responsibility

Our responsibility is to express opinions on these financial statements based on our audit. We conducted our audit in accordance with auditing standards generally accepted in the United States of America and the standards applicable to financial audits contained in *Government Auditing Standards*, issued by the Comptroller General of the United States. Those standards require that we plan and perform the audit to obtain reasonable assurance about whether the financial statements are free from material misstatement.

An audit involves performing procedures to obtain audit evidence about the amounts and disclosures in the financial statements. The procedures selected depend on the auditors' judgment, including the assessment of the risks of material misstatement of the financial statements, whether due to fraud or error. In making those risk assessments, the auditor considers internal control relevant to the entity's preparation and fair presentation of the financial statements in order to design audit procedures that are appropriate in the circumstances, but not for the purpose of expressing an opinion on the effectiveness of the entity's internal control. Accordingly, we express no such opinion. An audit also includes evaluating the appropriateness of accounting policies used and the reasonableness of significant accounting estimates made by management, as well as evaluating the overall presentation of the financial statements.

We believe that the audit evidence we have obtained is sufficient and appropriate to provide a basis for our audit opinions.

#### **Opinions**

In our opinion, the financial statements referred to above present fairly, in all material respects, the financial position of each major fund and the aggregate remaining fund information of the Office as of September 30, 2019, and the changes in financial position, where applicable, thereof for the year then ended in accordance with accounting principles generally accepted in the United States of America.

#### **Emphasis of Matter**

As discussed in Note 1 to the financial statements, the financial statements referred to above were prepared solely for the purpose of complying with the Rules of the Auditor General of the State of Florida. In conformity with the Rules, the accompanying financial statements are intended to present the financial position and changes in financial position of the major funds, and the aggregate remaining fund information, only for that portion of the major funds, and the aggregate remaining fund information, of Putnam County, Florida, that is attributable to the Office. They do not purport to, and do not, present fairly the financial position of Putnam County, Florida, as of September 30, 2019, and the changes in its financial position for the fiscal year then ended in accordance with accounting principles generally accepted in the United States of America. Our opinions are not modified with respect to these matters.

#### **Other Matters**

#### Required Supplementary Information

Accounting principles generally accepted in the United States of America require that the budgetary comparison information, as listed in the table of contents, be presented to supplement the financial statements. Such information, although not a required part of the financial statements, is required by the Governmental Accounting Standards Board, who considers it to be an essential part of financial reporting for placing the financial statements in an appropriate operational, economic, or historical context. We have applied certain limited procedures to the required supplementary information in accordance with auditing standards generally accepted in the United States of America, which consisted of inquiries of management about the methods of preparing the information and comparing the information for consistency with management's responses to our inquiries, the financial statements, and other knowledge we obtained during our audit of the financial statements. We do not express an opinion or provide any assurance on the information because the limited procedures do not provide us with sufficient evidence to express an opinion or provide any assurance.

#### Supplementary Information

Our audit was conducted for the purpose of forming opinions on the financial statements that collectively comprise the Office's financial statements. The combining statement of fiduciary net position is presented for purposes of additional analysis and is not a required part of the financial statements. The supplementary information is the responsibility of management and was derived from and relates directly to the underlying accounting and other records used to prepare the financial statements. Such information has been subjected to the auditing procedures applied in the audit of the financial statements and certain additional procedures, including comparing and reconciling such information directly to the underlying accounting and other records used to prepare the financial statements or to the financial statements themselves, and other additional procedures in accordance with auditing standards generally accepted in the United States of America. In our opinion, the information is fairly stated in all material respects in relation to the financial statements as a whole.

#### Other Reporting Required by Government Auditing Standards

Can, Rigge & Ingram, L.L.C.

In accordance with *Government Auditing Standards*, we have also issued our report dated January 30, 2020 on our consideration of the Office's internal control over financial reporting and on our tests of its compliance with certain provisions of laws, regulations, contracts, and grant agreements and other matters. The purpose of that report is solely to describe the scope of our testing of internal control over financial reporting and compliance and the results of that testing, and not to provide an opinion on the effectiveness of the Office's internal control over financial reporting or on compliance. That report is an integral part of an audit performed in accordance with *Government Auditing Standards* in considering the Office's internal control over financial reporting and compliance.

Palatka, Florida January 30, 2020

## **Putnam County Clerk of the Circuit Court**

### Balance Sheet - Governmental Funds As of September 30, 2019

	•	General Fund		Court Fund		Records dernization Fund	Article V Records Modernization Fund	Total Governmental Funds
Assets								
Equity in pooled cash and equivalents	\$	890,236	\$	736,931	\$	310,467	\$ 1,206,433	\$ 3,144,067
Accounts receivable	•	2,549	,	969	,	-	-	3,518
Due from other governments		50,195		1,829		_	-	52,024
Other assets		8,221				-	-	8,221
Total assets	\$	951,201	\$	739,729	\$	310,467	\$ 1,206,433	\$ 3,207,830
Liabilities and fund balances Liabilities: Accounts payable and accrued								
liabilities	\$	219,828	\$	42,546	\$	-	\$ -	\$ 262,374
Due to other county agencies		60,035		17,918		-	-	77,953
Due to other governments		484,472		445,382		-	-	929,854
Customer deposits		186,866		233,883		-	-	420,749
Total liabilities		951,201		739,729		_		1,690,930
Fund Balances: Restricted:								
Restricted for records modernization Restricted for court-related technology	,	-		-		310,467	-	310,467
and program enhancements		-		-		-	1,206,433	1,206,433
Total fund balances						310,467	1,206,433	1,516,900
Total liabilities								
and fund balances	\$	951,201	\$	739,729	\$	310,467	\$ 1,206,433	\$ 3,207,830

See accompanying notes.

Putnam County Clerk of the Circuit Court

Statement of Revenues, Expenditures and Changes in Fund Balances

Year ended September 30, 2019

	General Fund	Court Fund	Records Modernization Fund	Article V Records Modernization Fund	Total Governmental Funds
Revenues					
Intergovernmental	\$ 256,776	\$ 985,778	\$ -	\$ -	\$1,242,554
Charges for services	441,573	779,072	32,806	93,562	1,347,013
Fines and forfeitures	_	192,944	_	-	192,944
Interest	23,461	7,043	3,507	15,221	49,232
Other miscellaneous revenue	2,485	293	-	-	2,778
Total revenues	724,295	1,965,130	36,313	108,783	2,834,521
Expenditures Current:					
General government services	1,984,084	-	12,197	-	1,996,281
Court related	375,971	1,834,722	-	18,295	2,228,988
Total expenditures	2,360,055	1,834,722	12,197	18,295	4,225,269
Excess of revenues over (under) expenditures	(1,635,760)	130,408	24,116	90,488	(1,390,748)
Other financing sources (uses)  Appropriation from board of county commissioners  Budget appropriation reverted to	1,695,795	-	-	-	1,695,795
board of county commissioners  Reversion to the clerks of court	(60,035)	-	-	-	(60,035)
operations corporation		(130,408)			(130,408)
Total other financing sources (uses)	1,635,760	(130,408)	-	-	1,505,352
Net change in fund balances	-	-	24,116	90,488	114,604
Fund balances - October 1, 2018			286,351	1,115,945	1,402,296
Fund balances - September 30, 2019	\$ -	\$ -	\$ 310,467	\$1,206,433	\$1,516,900

See accompanying notes.

## **Putnam County Clerk of the Circuit Court**

## Statement of Fiduciary Net Position As of September 30, 2019

	Agency Funds
Assets Equity in pooled cash and equivalents	\$ 1,042,982
Liabilities Assets held for others	1,042,982
Net position	\$ -

See accompanying notes.

## NOTE 1 - SUMMARY OF SIGNIFICANT ACCOUNTING POLICIES

The accounting policies of the office of the Putnam County Clerk of the Circuit Court (the "Office") conform to generally accepted accounting principles as applicable to governments. The following is a summary of the more significant policies.

# Reporting Entity

The Clerk of the Circuit Court is an elected constitutional officer, whose office is established by Article VIII of the Constitution of the State of Florida and is governed by various provisions of state law.

The Office is an integral part of Putnam County, which is the primary government for financial reporting purposes.

#### Basis of Presentation

The Office's financial statements have been prepared solely for the purpose of complying with the Rules of the Auditor General of the State of Florida (the "Rules"). These financial statements are the fund financial statements required by generally accepted accounting principles. However, these fund financial statements do not constitute a complete presentation because, in conformity with the Rules, the Office has not presented the government-wide financial statements, the reconciliations to those government-wide financial statements, management's discussion and analysis, or the pension or other post-employment benefit related required supplementary information. Also, certain notes to the financial statements may supplement rather than duplicate the notes included in the County's countywide financial statements. In conformity with the Rules, the accompanying financial statements are intended to present the financial position and changes in financial position, where applicable, of each major fund, and the aggregate remaining fund information, only for that portion of each major fund, and the aggregate remaining fund information, of Putnam County, Florida, that is attributable to the Office. They do not purport to, and do not, present fairly the financial position of Putnam County, Florida, as of September 30, 2019, and the changes in its financial position, where applicable, for the fiscal year then ended in accordance with accounting principles generally accepted in the United States of America.

# **Fund Accounting**

Accounts are organized on the basis of funds, each of which is considered a separate accounting entity. The operations of each fund are accounted for with a separate set of self-balancing accounts that comprise its assets, liabilities, deferred outflows, deferred inflows, fund equity, revenues, and expenditures. Government resources are allocated to, and accounted for in, individual funds based upon the purposes for which they are to be spent and the means by which spending activities are controlled. The focus of fund financial statements is on major funds, each displayed in a separate column. All nonmajor funds are aggregated and displayed in a single column.

# NOTE 1 – SUMMARY OF SIGNIFICANT ACCOUNTING POLICIES (CONTINUED)

The Office reports the following major governmental funds:

<u>General Fund</u> - The General Fund is the primary operating fund. It is used to account for and report all financial resources not accounted for and reported in another fund.

<u>Court Fund</u> – The Court Fund is used to account for all court-related activities funded by appropriations from the state and certain fees retained by the office.

<u>Records Modernization Fund</u> – The Records Modernization Fund is used to account for fees charges pursuant to Section 28.24(12)(d), Florida Statutes, and related expenditures to modernize the public records storage and retrieval system of the County.

<u>Article V Records Modernization Fund</u> – The Article V Records Modernization Fund is used to account for fees and fines charged pursuant to Sections 28.24(12)(e)(1) and 28.37, Florida Statutes, and related expenditures to fund court-related technology as defined in Section 29.008, Florida Statutes, and court-related program enhancements.

The Office also reports the following fiduciary fund:

<u>Agency Funds</u> – Agency Funds are used to account for assets held in a custodial capacity.

## Fund Balance

The Office follows the provisions of GASB Statement No. 54, Fund Balance Reporting and Governmental Fund Type Definitions, to classify fund balances for governmental funds into specifically defined classifications. The classifications comprise a hierarchy based primarily on the extent to which the Office is bound to honor constraints on the specific purposes for which amounts in the funds can be spent.

Fund balance classifications are described below:

Non-spendable Fund Balance – Non-spendable fund balances are amounts that cannot be spent because they are either: (a) not in spendable form or (b) legally or contractually required to be maintained intact.

Restricted Fund Balance – Restricted fund balances are restricted when constraints placed on the use of resources are either: (a) externally imposed by creditors, grantors, contributors, or laws or regulations of other governments; or (b) imposed by law through constitutional provisions or enabling legislation.

# NOTE 1 – SUMMARY OF SIGNIFICANT ACCOUNTING POLICIES (CONTINUED)

Committed Fund Balance – Committed fund balances are amounts that can only be used for specific purposes as a result of constraints imposed by formal action of the Office's highest level of decision-making authority, which is a policy of the Office. Committed amounts cannot be used for any other purpose unless the Office removes those constraints by taking the same type of action.

Assigned Fund Balance – Assigned fund balances are amounts that are constrained by the Office's intent to be used for specific purposes, but are neither restricted nor committed. Intent is expressed by (a) the constitutional officer or (b) a body or official to which the constitutional officer has delegated the authority to assign amounts used for specific purposes.

*Unassigned Fund Balance* – Unassigned fund balance is the residual classification for the General Fund.

The Office's policy is to expend resources in the following order: restricted, committed, assigned, and unassigned.

# **Measurement Focus/Basis of Accounting**

All governmental funds are accounted for on a current financial resources measurement focus. This means that only current assets and current liabilities are generally included on their balance sheets. Their reported fund balance (net current assets) is considered a measure of "available spendable resources." Their operating statements present increases (revenues and other financing sources) and decreases (expenditures and other financing uses) in net current assets and, accordingly, are said to present a summary of sources and uses of "available spendable resources" during a period.

Basis of accounting refers to when revenues and expenditures are recognized in the accounts and reported in the financial statements. Basis of accounting relates to the timing of the measurements made, regardless of the measurement focus applied.

All governmental funds are accounted for using the modified accrual basis of accounting. Their revenues are recognized when they become measurable and available as net current assets. Expenditures are generally recognized under the modified accrual basis of accounting when the related fund liability is incurred. However, principal and interest on long-term debt are recognized when due.

Agency fund assets and liabilities are accounted for on the accrual basis of accounting.

# **Capital Assets and Long-Term Liabilities**

Capital assets used by the Office are recorded and accounted for by the Putnam County Board of County Commissioners.

# NOTE 1 – SUMMARY OF SIGNIFICANT ACCOUNTING POLICIES (CONTINUED)

Because of their spending measurement focus, expenditure recognition for governmental fund types is limited to exclude amounts represented by noncurrent liabilities. Since they do not affect net current assets, such long-term amounts are not recognized as governmental fund type expenditures or fund liabilities. They are instead reported as liabilities in the financial statements of the County.

# **Equity in Pooled Cash and Equivalents**

The Office maintains a cash and equivalents pool that is available for use by all funds. Each fund's portion of this pool is displayed on the balance sheet as "Equity in Pooled Cash and Equivalents". If a fund overdraws its account in the pool, a liability and corresponding receivable (i.e., due to/from other funds) are reported on the balance sheet. Management has designated the General Fund as the fund to report a receivable.

#### Use of Estimates

The preparation of financial statements in conformity with accounting principles generally accepted in the United States of America requires management to make various estimates. Actual results could differ from those estimates.

#### **NOTE 2 - DEPOSITS AND INVESTMENTS**

#### **Deposits**

All deposits of the Office are placed in a bank that qualifies as a public depository pursuant to the provisions of the Florida Security or Public Deposits Act. Every qualified public depository is required by this law to deposit with the State Treasurer eligible collateral equal to, or in excess of, an amount to be determined by the State Treasurer. The State Treasurer is required to ensure that all funds are entirely collateralized throughout the fiscal year.

## **Investments**

The Office has adopted an investment policy pursuant to Section 218.415, Florida Statutes, which allows for surplus funds to be invested in the following:

- a. The Local Government Surplus Funds Trust fund (the "State Pool") or any intergovernmental investment pool authorized pursuant to the Florida Interlocal Cooperation Act as provided in Section 163.01, Florida Statutes,
- b. Securities and Exchange Commission registered money market funds with the highest credit quality rating from a nationally recognized rating agency.
- c. Interest bearing time deposits and savings accounts in state-certified qualified public depositories.
- d. Direct obligations of the U.S. Treasury.

# NOTE 2 – DEPOSITS AND INVESTMENTS (CONTINUED)

At September 30, 2019, surplus funds are invested in Florida Cooperative Liquid Assets Securities System (FLCLASS) which is an intergovernmental investment pool authorized per Section 218.415, Florida Statutes. FLCLASS is administered by Public Trust Advisors, LLC, who provides regulatory oversight.

FLCLASS follows FASB Accounting Standards Topic (ASC) 820 Fair Value Measurement and Disclosure for financial reporting purposes. FLCLASS does not meet all of the specific criteria outlined in GASB 79 Paragraph 4, therefore FLCLASS participants measure their investments in FLCLASS at fair value. FLCLASS reports the amortized cost of investments, which approximates fair value, to its participants.

## Investment in FLCLASS

The Office's investments in FLCLASS are included in Equity in Pooled Cash and Equivalents in the accompanying financial statements. At year-end the Office had \$324,544 invested in Florida Cooperative Liquid Assets Securities System (FLCLASS).

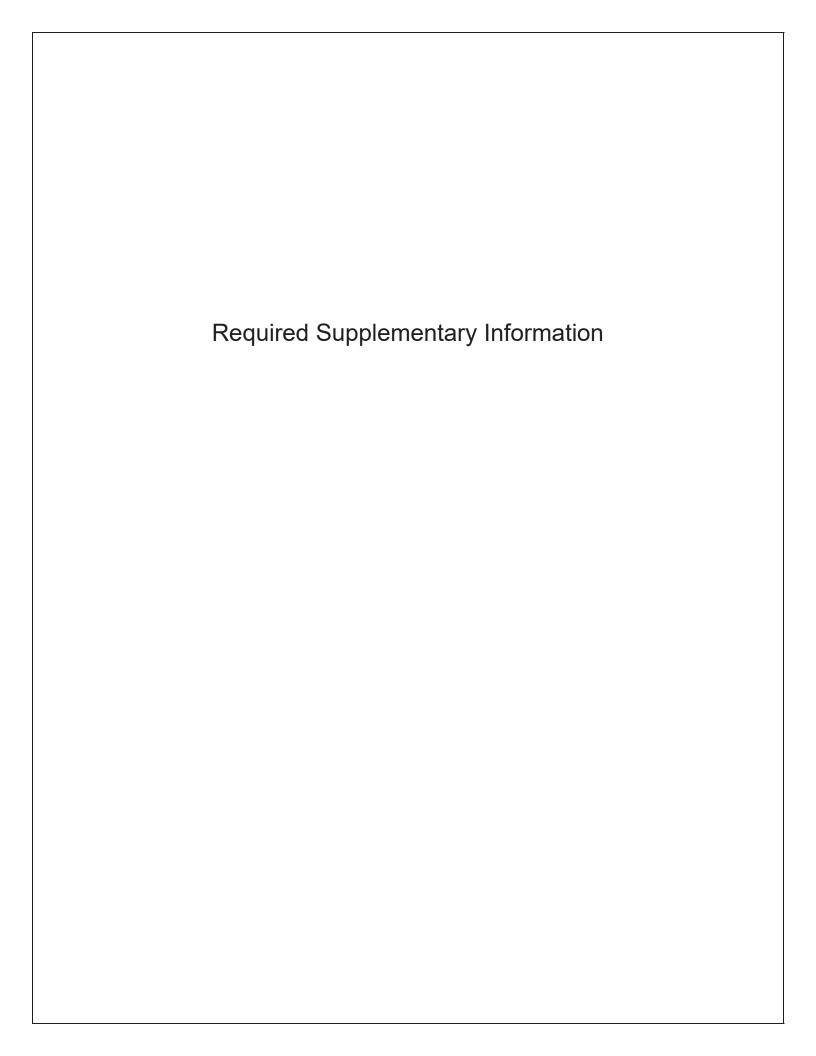
The Office's investment in FLCLASS exposes it to credit risk. The Office does not have a formal investment policy relating to this risk, which is hereafter described.

Credit Risk – The risk that an issuer or other counterparty to an investment will not fulfill its obligations. FLCLASS is rated by Standard and Poor's Global Ratings and has a rating at September 30, 2019 of AAAm.

Interest Rate Risk – The risk that changes in interest rates of debt investments will adversely affect the fair value of an investment. In accordance with its investment policy, the Office manages its exposure to declines in fair values by limiting the maturity of investments to less than five years. Additionally, the investment policy requires the portfolio to be diversified by type of investment, issuer, and dates of maturity in order to protect against fluctuations in the market economy. The weighted average days to maturity (WAM) of FLCLASS at September 30, 2019 is 54 days. Next interest rate reset dates for floating rate securities are used in the calculation of the WAM. The weighted average life (WAL) of FLCLASS at September 30, 2019 is 81 days.

#### **NOTE 3 – RISK MANAGEMENT**

For health insurance and worker's compensation, the Office participates in the risk management program established by the Board of County Commissioners to cover claims against the Board and Constitutional Officers. The risk management program is accounted for in the Board's financial statements as an Internal Service Fund, in accordance with requirements of GASB 10.



# Schedule of Revenues, Expenditures and Changes in Fund Balances Budget and Actual - General Fund Year ended September 30, 2019

				Variance
	Budgeted	Amounts		With Final
	Original	Final	Actual	Budget
Revenues				
Intergovernmental	\$ 302,142	\$ 302,142	\$ 256,776	\$ (45,366)
Charges for services	457,000	457,000	441,573	(15,427)
Interest	12,000	12,000	23,461	11,461
Other miscellaneous revenue	8,000	8,000	2,485	(5,515)
Total revenues	779,142	779,142	724,295	(54,847)
Expenditures				
Current:				
General government services	2,164,499	2,164,499	1,984,084	180,415
Court related	310,438	310,438	375,971	(65,533)
Total expenditures	2,474,937	2,474,937	2,360,055	114,882
Excess of revenues over				
(under) expenditures	(1,695,795)	(1,695,795)	(1,635,760)	60,035
Other financing sources (uses)				
Appropriation from board of county				
commissioners	1,695,795	1,695,795	1,695,795	-
Budget appropriation reverted to board of				
county commissioners	-		(60,035)	(60,035)
Total other financing sources (uses)	1,695,795	1,695,795	1,635,760	(60,035)
Net change in fund balances				
not onange in raina balances	-	-	-	-
Fund balances - October 1, 2018	-	-	-	-
Fund balances - September 30, 2019	\$ -	\$ -	\$ -	\$ -

## Notes to Schedule:

# Schedule of Revenues, Expenditures and Changes in Fund Balances Budget and Actual - Court Fund Year ended September 30, 2019

				Variance
	Budgeted	d Amounts		With Final
	Original	Final	Actual	Budget
Revenues				
Intergovernmental	\$ 1,015,230	\$ 1,015,230	\$ 985,778	\$ (29,452)
Charges for services	694,315	694,315	779,072	84,757
Fines and forfeitures	149,400	149,400	192,944	43,544
Interest	2,400	2,400	7,043	4,643
Other miscellaneous revenue	1,380	1,380	293	(1,087)
Total revenues	1,862,725	1,862,725	1,965,130	102,405
Expenditures				
Current:				
Court related	1,862,725	1,862,725	1,834,722	28,003
Excess of revenues over				
(under) expenditures	-	-	130,408	130,408
Other financing sources (uses)				
Reversion to the Clerks of court				
operations corporation	-	-	(130,408)	(130,408)
Net changes in fund balances	-	-	-	-
Fund balances - October 1, 2018				-
Fund balances - September 30, 2019	\$ -	\$ -	\$ -	\$ -

## Notes to Schedule:

Pursuant to Section 28.36, Florida Statutes, the budget is subject to the General Appropriations Act of the Florida Legislature. The State of Florida releases this appropriation on a monthly basis. The fund is the legal level of control.

# Schedule of Revenues, Expenditures and Changes in Fund Balances Budget and Actual - Records Modernization Fund Year ended September 30, 2019

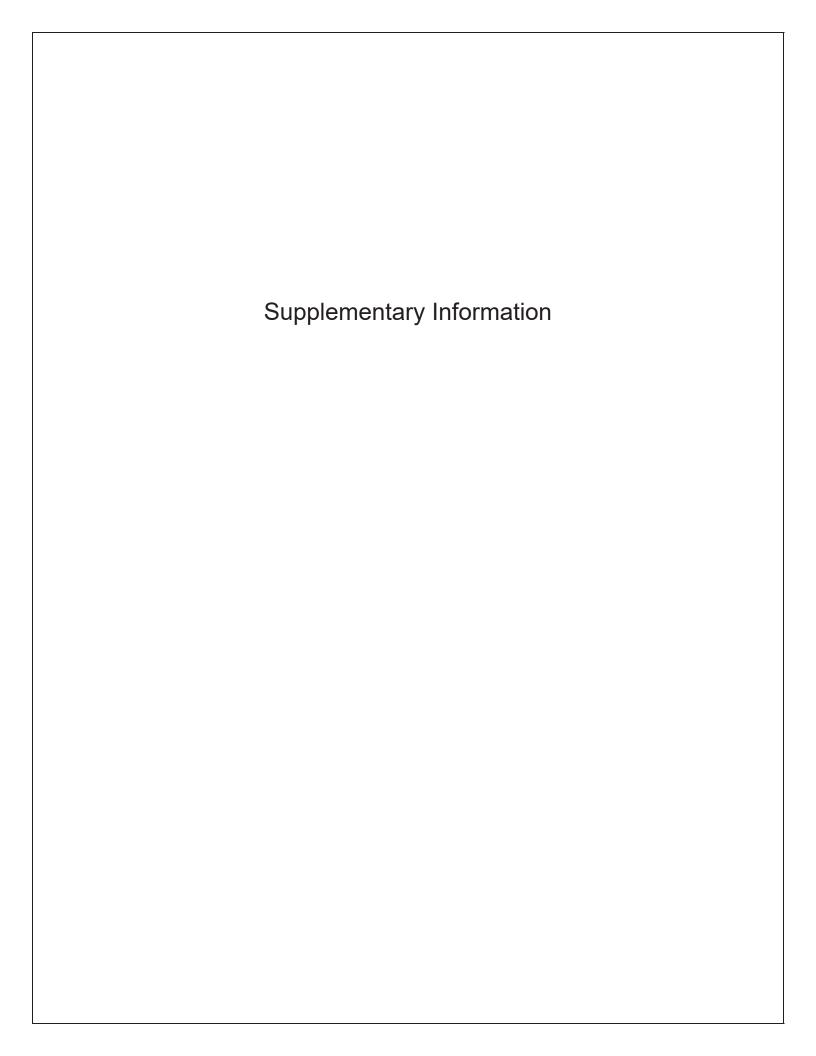
				Variance	
	Budgeted	Amounts		With Final	
	Original	Actual	Budget		
Revenues					
Charges for services	\$ 30,000	\$ 30,000	\$ 32,806	\$ 2,806	
Interest	1,840	1,840	3,507	1,667	
Total revenues	31,840	31,840	36,313	4,473	
Expenditures					
Current:					
General government services	90,000	90,000	12,197	77,803	
Excess of revenues over					
(under) expenditures	(58,160)	(58,160)	24,116	82,276	
Fund balances - October 1, 2018	58,160	58,160	286,351	228,191	
Fund balances - September 30, 2019	\$ -	\$ -	\$ 310,467	\$ 310,467	

# Notes to Schedule:

# Schedule of Revenues, Expenditures and Changes in Fund Balances Budget and Actual - Article V Records Modernization Fund Year ended September 30, 2019

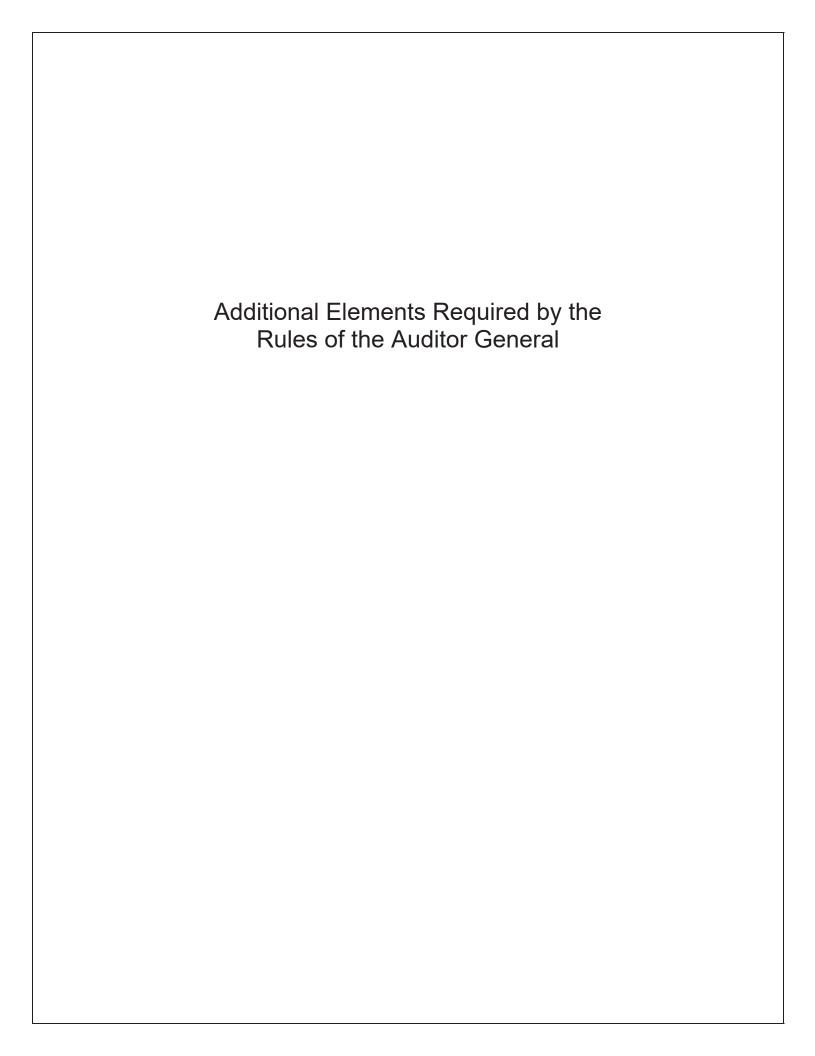
	Budgeted Amounts Original Final				Actual	W	ariance ith Final Budget	
Revenues								
Charges for services	\$	90,000	\$	90,000	\$	93,562	\$	3,562
Interest		5,700		5,700		15,221		9,521
Total revenues		95,700		95,700	108,783			13,083
Expenditures								
Current:								
Court related		272,205		272,205		18,295		253,910
Excess of revenues over (under) expenditures	(	(176,505)		(176,505)		90,488		266,993
Fund Balances - October 1, 2018		176,505		176,505	1,115,945			939,440
Fund Balances - September 30, 2019	\$	-	\$	·		\$1,206,433		,206,433

#### Notes to Schedule:



# Combining Statement of Fiduciary Net Position Agency Funds As of September 30, 2019

	Circ Co	urt	Ju ar	nd		Total
	Tru Fui		Witr Fu			agency Funds
<b>Assets</b> Equity in pooled cash and equivalents	\$ 1,02	2,147	\$ 20	,835	\$ 1	,042,982
Liabilities Assets held for others	1,02	2,147	20	,835	1	,042,982
Net position	\$	_	\$	-	\$	-





#### **MANAGEMENT LETTER**

The Honorable Tim Smith Clerk of the Circuit Court Putnam County, Florida

We have audited the financial statements of the office of the Putnam County Clerk of the Circuit Court (the "Office"), as of and for the year ended September 30, 2019, and have issued our report thereon dated January 30, 2020. That report should be considered in conjunction with this management letter.

We conducted our audit in accordance with auditing standards generally accepted in the United States of America and the standards applicable to financial audits contained in *Government Auditing Standards*, issued by the Comptroller General of the United States. Additionally, our audit was conducted in accordance with the provisions of Chapter 10.550, Rules of the Auditor General, which govern the conduct of local governmental entity audits performed in the State of Florida and require that certain items be addressed in this letter.

## **Prior Audit Findings**

The Rules of the Auditor General require that we comment as to whether or not corrective actions have been taken to address findings and recommendations made in the preceding audit. If the audit findings in the preceding audit are uncorrected, we are required to identify those findings that were also included in the second preceding audit report. These requirements of the Rules of the Auditor General are addressed in the accompanying Schedule of Findings. The Office corrected prior year finding 2018-002.

#### **Other Matters**

Our audit did not reveal any other matters that we are required to include in this management letter.

The purpose of this management letter is solely to comply with the requirements of Chapter 10.550, Rules of the Auditor General. Accordingly, this communication is not suitable for any other purpose.

We wish to take this opportunity to thank you and your staff for the cooperation and courtesies extended to us during the course of the audit. Please let us know if you have any questions or comments concerning this letter, our accompanying reports, or other matters.

Palatka, Florida

Can, Rigge & Ingram, L.L.C.





INDEPENDENT AUDITORS' REPORT ON INTERNAL CONTROL OVER FINANCIAL REPORTING AND ON COMPLIANCE AND OTHER MATTERS BASED ON AN AUDIT OF FINANCIAL STATEMENTS PERFORMED IN ACCORDANCE WITH GOVERNMENT AUDITING STANDARDS

The Honorable Tim Smith Clerk of the Circuit Court Putnam County, Florida

We have audited, in accordance with the auditing standards generally accepted in the United States of America and the standards applicable to financial audits contained in *Government Auditing Standards* issued by the Comptroller General of the United States, the financial statements of each major fund and the aggregate remaining fund information of the office of the Putnam County Clerk of the Circuit Court (the "Office"), as of and for the year ended September 30, 2019, and the related notes to the financial statements, which collectively comprise the Office's financial statements, and have issued our report thereon dated January 30, 2020.

#### **Internal Control Over Financial Reporting**

In planning and performing our audit of the financial statements, we considered the Office's internal control over financial reporting (internal control) to determine the audit procedures that are appropriate in the circumstances for the purpose of expressing our opinions on the financial statements, but not for the purpose of expressing an opinion on the effectiveness of the Office's internal control. Accordingly, we do not express an opinion on the effectiveness of the Office's internal control.

A deficiency in internal control exists when the design or operation of a control does not allow management or employees, in the normal course of performing their assigned functions, to prevent, or detect and correct, misstatements on a timely basis. A material weakness is a deficiency, or a combination of deficiencies, in internal control, such that there is a reasonable possibility that a material misstatement of the entity's financial statements will not be prevented, or detected and corrected on a timely basis. A significant deficiency is a deficiency, or a combination of deficiencies, in internal control that is less severe than a material weakness, yet important enough to merit attention by those charged with governance.

Our consideration of internal control was for the limited purpose described in the first paragraph of this section and was not designed to identify all deficiencies in internal control that might be material weaknesses or significant deficiencies. Given these limitations, during our audit we did not identify any deficiencies in internal control that we consider to be material weaknesses. However, material weaknesses may exist that have not been identified.

## **Compliance and Other Matters**

As part of obtaining reasonable assurance about whether the Office's financial statements are free from material misstatement, we performed tests of its compliance with certain provisions of laws, regulations, contracts, and grant agreements, noncompliance with which could have a direct and material effect on the determination of financial statement amounts. However, providing an opinion on compliance with those provisions was not an objective of our audit, and accordingly, we do not express such an opinion. The results of our tests disclosed no instances of noncompliance or other matters that are required to be reported under *Government Auditing Standards*.

## **Purpose of this Report**

Can Rigge & Ingram, L.L.C.

The purpose of this report is solely to describe the scope of our testing of internal control and compliance and the results of that testing, and not to provide an opinion on the effectiveness of the entity's internal control or on compliance. This report is an integral part of an audit performed in accordance with *Government Auditing Standards* in considering the entity's internal control and compliance. Accordingly, this communication is not suitable for any other purpose.

Palatka, Florida January 30, 2020



## INDEPENDENT ACCOUNTANTS' REPORT ON COMPLIANCE WITH SECTION 218.415, FLORIDA STATUTES

The Honorable Tim Smith Clerk of the Circuit Court Putnam County, Florida

We have examined the office of the Putnam County Clerk of Court's (the "Office") compliance with the requirements of Section 218.415, Florida Statutes, *Local Government Investment Policies*, during the year ended September 30, 2019. Management is responsible for the Office's compliance with those requirements. Our responsibility is to express an opinion on the Office's compliance with the specified requirements based on our examination.

Our examination was conducted in accordance with attestation standards established by the American Institute of Certified Public Accountants. Those standards require that we plan and perform the examination to obtain reasonable assurance about whether the Office complied, in all material respects, with the specified requirements referenced above. An examination involves performing procedures to obtain evidence about whether the Office complied with the specified requirements. The nature, timing, and extent of the procedures selected depend on our judgment, including an assessment of the risks of material noncompliance, whether due to fraud or error. We believe that the evidence obtained is sufficient and appropriate to provide a reasonable basis for our opinion.

Our examination does not provide a legal determination on the Office's compliance with specified requirements.

In our opinion, the Office complied, in all material respects, with the aforementioned requirements for the year ended September 30, 2019.

This report is intended solely for the information and use of management and the State of Florida Auditor General and is not intended to be and should not be used by anyone other than these specified parties.

Palatka, Florida January 30, 2020

Can, Rigge & Ingram, L.L.C.

, . . ,



#### INDEPENDENT ACCOUNTANTS' REPORT ON COMPLIANCE WITH SECTIONS 28.35 AND 28.36, FLORIDA STATUTES

The Honorable Tim Smith Clerk of the Circuit Court Putnam County, Florida

We have examined the office of the Putnam County Clerk of Court's (the "Office"), compliance with the requirements of Section 28.35, Florida Statutes, *Florida Clerks of Court Operations Corporation*, and Section 28.36, Florida Statutes, *Budget Procedure*, during the year ended September 30, 2019. Management is responsible for the Office's compliance with those requirements. Our responsibility is to express an opinion on the Office's compliance with the specified requirements based on our examination.

Our examination was conducted in accordance with attestation standards established by the American Institute of Certified Public Accountants. Those standards require that we plan and perform the examination to obtain reasonable assurance about whether the Office complied in all material respects, with the specified requirements referenced above. An examination involves performing procedures to obtain evidence about whether the Office complied with the specified requirements. The nature, timing, and extent of the procedures selected depend on our judgment, including an assessment of the risks of material noncompliance, whether due to fraud or error. We believe that the evidence obtained is sufficient and appropriate to provide a reasonable basis for our opinion.

Our examination does not provide a legal determination on the Office's compliance with specified requirements.

In our opinion, the Office complied, in all material respects, with the aforementioned requirements for the year ended September 30, 2019. However, we did note an immaterial instance of noncompliance as reported in the schedule of findings as item 2019-001.

The Office's response to item 2019-001 is described in its accompanying letter of response. The Office's response was not subjected to the examination procedures applied in the examination of compliance with Sections 28.35 and 28.36, Florida Statutes, and, accordingly, we express no opinion on it.

This report is intended solely for the information and use of management and the State of Florida Auditor General and is not intended to be and should not be used by anyone other than these specified parties.

Palatka, Florida January 30, 2020

Can, Rigge & Ingram, L.L.C.





#### INDEPENDENT ACCOUNTANTS' REPORT ON COMPLIANCE WITH SECTION 61.181, FLORIDA STATUTES

The Honorable Tim Smith Clerk of the Circuit Court Putnam County, Florida

We have examined the Office of the Putnam County Clerk of Court's compliance with the requirements of Section 61.181, Florida Statutes, *Depository for Alimony Transactions, Support, Maintenance, and Support Payments; Fees,* during the year ended September 30, 2019. Management is responsible for the Office's compliance with those requirements. Our responsibility is to express an opinion on the Office's compliance with the specified requirements based on our examination.

Our examination was conducted in accordance with attestation standards established by the American Institute of Certified Public Accountants. Those standards require that we plan and perform the examination to obtain reasonable assurance about whether the Office complied, in all material respects, with the specified requirements reference above. An examination involves performing procedures to obtain evidence about whether the Office complied with the specified requirements. The nature, timing, and extent of the procedures selected depend on our judgment, including an assessment of the risks of material noncompliance, whether due to fraud or error. We believe that the evidence obtained is sufficient and appropriate to provide a reasonable basis for our opinion.

Our examination does not provide a legal determination on the Office's compliance with specified requirements.

In our opinion, the Office complied, in all material respects, with the aforementioned requirements for the year ended September 30, 2019.

This report is intended solely for the information and use of management and the State of Florida Auditor General and is not intended to be and should not be used by anyone other than these specified parties.

Palatka, Florida

January 30, 2020

Can, Rigge & Ingram, L.L.C.

# **Schedule of Findings**

2019-001 (A similar finding was reported in previous audit reports as items 2018-001 and 2017-001.)

Criteria: Section 28.35(2)(d), Florida Statutes, establishes a uniform system of workload measures and performance standards, which the clerks are charged to meet.

Condition: The Office did not achieve the following performance measures:

- Collections performance standards for Circuit Criminal, County Criminal, Juvenile Delinquency and Civil Traffic.
- Timeliness standards for Circuit Civil, Probate, Circuit Criminal and Juvenile Delinquency.

Cause: External factors, including poor demographics.

Effect: Certain Florida Clerks of Court Operations Corporation objectives were not achieved.

Recommendation: The Office should continue to pursue the goal of meeting the performance standards for which it has the ability to control.



January 30, 2020

The Honorable Sherill F. Norman Florida Auditor General PO Box 1735 Tallahassee, FL 32302

SUBJECT:

CORRECTIVE ACTION PLAN FOR CURRENT AUDIT FINDINGS FOR THE FISCAL YEAR ENDED SEPTEMBER 30, 2019

Dear Mrs. Norman:

The following statements are submitted in response to the Putnam County Clerk of the Circuit Court Audit Report for the fiscal year ending September 30, 2019.

19-001 Collection standards were not met during fiscal year 2019 and may never be completely resolved due to limited resources and numerous demographic factors such as:

- Putnam County is a rural county with extremely low personal income levels.
- Putnam County has lagged behind other counties in recovering from the economic depression of ten years ago. The unemployment rates for the last three years were 7.6%, 6.0%, and 5.6%.
- Although Putnam's graduation rates have increased in the last year, they are still some of the lowest in Florida causing more poverty and higher crime.
- Putnam has no interstate highway system to provide the county with a high number of civil traffic
  infractions which have a high rate of collection.
- The Judiciary in Putnam County has issued orders converting fines to civil liens at the conclusion of many cases. Thus, the defendants are released with no fees collected.
- Fines assessed on criminal violations are typically not collected because the defendants are incarcerated for long sentences and have no ability to pay.

The Putnam County Clerk's Office has strived to improve collections with the following procedures:

- The Office began sending electronic notification of fines due in 2017. Notifications are sent by email and text, as well as by regular mail.
- The Clerk's Office contracts with a collection agency to pursue delinquent fines and court costs.
- Staff from the Office attend each court event to gather contact information from defendants such as address and phone numbers. Partial pay contracts are offered and explained to defendants.

Sincerely,

Tim Smith

Clerk of Circuit Court

**Audit Report** 

**September 30, 2019** 



# Table of Contents September 30, 2019

REPORT Independent Auditors' Report	1
FINANCIAL STATEMENTS Governmental Funds:	
Balance Sheet	4
Statement of Revenues, Expenditures and Changes in Fund Balances	5
Fiduciary Funds:	
Statement of Fiduciary Net Position	6
Notes to Financial Statements	7
REQUIRED SUPPLEMENTARY INFORMATION  Schedule of Revenues, Expenditures and Changes in Fund Balances — Budget and Actual — General Fund	10
Schedule of Revenues, Expenditures and Changes in Fund Balances – Budget and Actual – Commissary Fund	11
Schedule of Revenues, Expenditures and Changes in Fund Balance – Budget and Actual Forfeiture Fund	12
SUPPLEMENTARY INFORMATION  Combining Statement of Fiduciary Net Position – Agency Funds	13
ADDITIONAL ELEMENTS REQUIRED BY THE RULES OF THE AUDITOR  GENERAL  Management Letter	14
Independent Auditors' Report on Internal Control Over Financial Reporting and on Compliance and Other Matters Based on an Audit of Financial Statements Performed in Accordance with <i>Government Auditing Standards</i>	15
Independent Accountants' Report on Compliance with Section 218.415, Florida Statutes	17
Flected Official's Response to Auditors' Comments	_





#### INDEPENDENT AUDITORS' REPORT

The Honorable H.D. "Gator" DeLoach, III Sheriff Putnam County, Florida

### **Report on the Financial Statements**

We have audited the accompanying financial statements of each major fund and the aggregate remaining fund information of the office of the Putnam County Sheriff (the "Office") as of and for the year ended September 30, 2019, and the related notes to the financial statements, which collectively comprise the Office's financial statements as listed in the table of contents.

## Management's Responsibility for the Financial Statements

Management is responsible for the preparation and fair presentation of these financial statements in accordance with accounting principles generally accepted in the United States of America; this includes the design, implementation, and maintenance of internal control relevant to the preparation and fair presentation of financial statements that are free from material misstatement, whether due to fraud or error.

## Auditors' Responsibility

Our responsibility is to express opinions on these financial statements based on our audit. We conducted our audit in accordance with auditing standards generally accepted in the United States of America and the standards applicable to financial audits contained in *Government Auditing Standards*, issued by the Comptroller General of the United States. Those standards require that we plan and perform the audit to obtain reasonable assurance about whether the financial statements are free from material misstatement.

An audit involves performing procedures to obtain audit evidence about the amounts and disclosures in the financial statements. The procedures selected depend on the auditors' judgment, including the assessment of the risks of material misstatement of the financial statements, whether due to fraud or error. In making those risk assessments, the auditor considers internal control relevant to the entity's preparation and fair presentation of the financial statements in order to design audit procedures that are appropriate in the circumstances, but not for the purpose of expressing an opinion on the effectiveness of the entity's internal control. Accordingly, we express no such opinion. An audit also includes evaluating the appropriateness of accounting policies used and the reasonableness of significant accounting estimates made by management, as well as evaluating the overall presentation of the financial statements.

We believe that the audit evidence we have obtained is sufficient and appropriate to provide a basis for our audit opinions.

#### **Opinions**

In our opinion, the financial statements referred to above present fairly, in all material respects, the respective financial position of each major fund and the aggregate remaining fund information of the Office as of September 30, 2019, and the respective changes in financial position, where applicable, thereof for the year then ended in accordance with accounting principles generally accepted in the United States of America.

## **Emphasis of Matter**

As discussed in Note 1 to the financial statements, the financial statements referred to above were prepared solely for the purpose of complying with the Rules of the Auditor General of the State of Florida. In conformity with the Rules, the accompanying financial statements are intended to present the financial position and changes in financial position, where applicable, of each major fund, and the aggregate remaining fund information, only for that portion of each major fund, and the aggregate remaining fund information, of Putnam County, Florida, that is attributable to the Office. They do not purport to, and do not, present fairly the financial position of Putnam County, Florida, as of September 30, 2019, and the changes in its financial position, where applicable, for the fiscal year then ended in accordance with accounting principles generally accepted in the United States of America. Our opinions are not modified with respect to these matters.

#### **Other Matters**

## Required Supplementary Information

Accounting principles generally accepted in the United States of America require that the budgetary comparison information, as listed in the table of contents, be presented to supplement financial statements. Such information, although not a required part of the financial statements, is required by the Governmental Accounting Standards Board, who considers it to be an essential part of financial reporting for placing the financial statements in an appropriate operational, economic, or historical context. We have applied certain limited procedures to the required supplementary information in accordance with auditing standards generally accepted in the United States of America, which consisted of inquiries of management about the methods of preparing the information and comparing the information for consistency with management's responses to our inquiries, the financial statements, and other knowledge we obtained during our audit of the financial statements. We do not express an opinion or provide any assurance on the information because the limited procedures do not provide us with sufficient evidence to express an opinion or provide any assurance.

## Other Information

Our audit was conducted for the purpose of forming opinions on the financial statements that collectively comprise the Office's financial statements. The combining statement of fiduciary net position-agency funds is presented for purposes of additional analysis and is not a required part of the financial statements.

The supplementary information is the responsibility of management and was derived from and relates directly to the underlying accounting and other records used to prepare the financial statements. Such information has been subjected to the auditing procedures applied in the audit of the financial statements and certain additional procedures, including comparing and reconciling such information directly to the underlying accounting and other records used to prepare the financial statements or the financial statements themselves, and other additional procedures in accordance with auditing standards generally accepted in the United States of America. In our opinion, the supplementary information is fairly stated in all material respects in relation to the financial statements as a whole.

# Other Reporting Required by Government Auditing Standards

Can, Rigge & Ingram, L.L.C.

In accordance with *Government Auditing Standards*, we have also issued our report dated February 27, 2020 on our consideration of the Office's internal control over financial reporting and on our tests of its compliance with certain provisions of laws, regulations, contracts, and grant agreements and other matters. The purpose of that report is solely to describe the scope of our testing of internal control over financial reporting and compliance and the results of that testing, and not to provide an opinion on the effectiveness of the Office's internal control over financial reporting or on compliance. That report is an integral part of an audit performed in accordance with *Government Auditing Standards* in considering the Office's internal control over financial reporting and compliance.

Palatka, Florida

February 27, 2020

# Balance Sheet – Governmental Funds September 30, 2019

		General Fund	Со	mmissary Fund	F	orfeiture Fund	Total Governmental Funds
Assets							
Cash and equivalents	Ś	1,364,177	\$	551,034	Ś	240,706	\$ 2,155,917
Accounts receivable		1,784		28,354		-	30,138
Due from other funds		, -		, -		70,248	70,248
Other assets		1,825		-		-	1,825
Total assets	\$	1,367,786	\$	579,388	\$	310,954	\$ 2,258,128
Liabilities and fund balances Liabilities:							
Accounts payable and accrued							
liabilities	\$	250,397	\$	34,200	\$	-	\$ 284,597
Due to other funds		70,248		-		-	70,248
Due to other county agencies		1,015,552		-		-	1,015,552
Total liabilities		1,336,197		34,200		-	1,370,397
Fund balances:  Restricted for law enforcement		31,589		_		310,954	342,543
Committed for inmate benefits		-		545,188		-	545,188
committee for minute serients				2 13,200			3 .5,100
Total fund balances		31,589		545,188		310,954	887,731
Total liabilities and fund balances	\$	1,367,786	\$	579,388	\$	310,954	\$ 2,258,128

# Statement of Revenues, Expenditures and Changes in Fund Balances Governmental Funds Year ended September 30, 2019

		General Fund	Co	ommissary Fund		Forfeiture Fund	Go	Total overnmental Funds
Revenues								
Fines and forfeitures	\$	31.163	Ś	_	Ś	171.842	Ś	203,005
Miscellaneous revenue	Ψ.	127,698	Ψ.	740,927	Ψ.		Ψ.	868,625
Total revenues		158,861		740,927		171,842		1,071,630
Expenditures								
Current:								
Public safety		20,684,747		579,982		2,388		21,267,117
Court related		596,368		-		-		596,368
Total expenditures		21,281,115		579,982		2,388		21,863,485
Excess of revenues over (under) expenditures		(21,122,254)		160,945		169,454		(20,791,855)
Other financing sources (uses)								
Appropriation from board of county commissioners		22,150,592		-		-		22,150,592
Reversion to board of county commissioners		(1,015,552)		-		-		(1,015,552)
Total other financing sources (uses)		21,135,040		-		-		21,135,040
Net change in fund balances		12,786		160,945		169,454		343,185
Fund balances – October 1, 2018		18,803		384,243		141,500		544,546
Fund balances – September 30, 2019	\$	31,589	\$	545,188	\$	310,954	\$	887,731

# **Statement of Fiduciary Net Position As of September 30, 2019**

	Agency Funds
Assets	
Cash and equivalents	\$ 78,379
Accounts receivable	103
Total assets	78,482
Liabilities	
Assets held for others	78,482
Net position	\$ -

## **Notes to Financial Statements**

#### **NOTE 1 – SUMMARY OF SIGNIFICANT ACCOUNTING POLICIES**

The accounting policies of the office of the Putnam County Sheriff (the "Office") conform to generally accepted accounting principles as applicable to governments. The following is a summary of the more significant policies.

## **Reporting Entity**

The Sheriff is an elected constitutional officer, whose office is established by Article VIII of the Constitution of the State of Florida and is governed by various provisions of state law.

The Office is an integral part of Putnam County, which is the primary government for financial reporting purposes.

### **Basis of Presentation**

The Office's financial statements have been prepared solely for the purpose of complying with the Rules of the Auditor General of the State of Florida (the "Rules"). These financial statements are the fund financial statements required by generally accepted accounting principles. However, these fund statements do not constitute a complete presentation because, in conformity with the Rules, the Office has not presented reconciliations to the government-wide financial statements, the government-wide financial statements, management's discussion and analysis, or the pension or the other postemployment benefit related required supplementary information. Also, certain notes to the financial statements may supplement rather than duplicate the notes included in the County's countywide financial statements. In conformity with the Rules, the accompanying financial statements are intended to present the financial position and changes in financial position, where applicable, of each major fund, and the aggregate remaining fund information, only for that portion of each major fund, and the aggregate remaining fund information, of Putnam County, Florida, that is attributable to the Office. They do not purport to, and do not, present fairly the financial position of Putnam County, Florida, as of September 30, 2019, and the changes in its financial position, where applicable, for the fiscal year then ended in accordance with accounting principles generally accepted in the United States of America.

#### **Fund Accounting**

Accounts are organized on the basis of funds, each of which is considered a separate accounting entity. The operations of each fund are accounted for with a separate set of self-balancing accounts that comprise its assets, liabilities, fund equity, revenues, and expenditures. Government resources are allocated to, and accounted for in, individual funds based upon the purposes for which they are to be spent and the means by which spending activities are controlled. The focus of fund financial statements is on major funds, each displayed in a separate column.

The Office reports the following major governmental funds:

General Fund - the General Fund is the primary operating fund. It is used to account for and report all financial resources not accounted for and reported in another fund.

Commissary Fund – the Commissary Fund is used to account for the commissary operations of the County's Detention Facility. Revenues are provided by sales of products to inmates. The profits can only be spent for the benefit of the inmates.

Forfeiture Fund – the Forfeiture Fund is used to account for monies received from federal forfeitures. Expenditures can only be spent in accordance with the Federal Equitable Sharing Program.

## **Notes to Financial Statements**

## NOTE 1 – SUMMARY OF SIGNIFICANT ACCOUNTING POLICIES (CONTINUED)

The Office also reports the following fiduciary fund type:

Agency Funds – Agency Funds are used to account for resources held in a custodial capacity.

#### **Fund Balance**

The Office follows the provisions of GASB Statement No. 54, Fund Balance Reporting and Governmental Fund Type Definitions to classify fund balances for governmental funds into specifically defined classifications. The classifications comprise a hierarchy based primarily on the extent to which the Office is bound to honor constraints on the specific purposes for which amounts in the funds can be spent.

The fund balance classifications specified in GASB Statement No. 54 are as follows:

Nonspendable Fund Balance — Nonspendable fund balances are amounts that cannot be spent because they are either (a) not in spendable form or (b) legally or contractually required to be maintained intact.

Restricted Fund Balance – Restricted fund balances are restricted when constraints placed on the use of resources are either: (a) externally imposed by creditors, grantors, contributors, or laws or regulations of other governments; or (b) imposed by law through constitutional provisions or enabling legislation.

Committed Fund Balance — Committed fund balances are amounts that can only be used for specific purposes as a result of constraints imposed by formal action of the Office's highest level of decision-making authority, which is a policy of the Office. Committed amounts cannot be used for any other purpose unless the Office removes those constraints by taking the same type of action.

Assigned Fund Balance – Assigned fund balances are amounts that are constrained by the Office's intent to be used for specific purposes, but are neither restricted nor committed. Intent is expressed by (a) the constitutional officer or (b) a body or official to which the constitutional officer has delegated the authority to assign amounts to be used for specific purposes.

*Unassigned Fund Balance* – Unassigned fund balance is the residual classification for the General Fund.

The Office's policy is to expend resources in the following order: restricted, committed, assigned, and unassigned.

# Measurement Focus/Basis of Accounting

All governmental funds are accounted for on a current financial resources measurement focus. This means that only current assets and current liabilities are generally included on their balance sheets. Their reported fund balance (net current assets) is considered a measure of "available spendable resources." Their operating statements present increases (revenues and other financing sources) and decreases (expenditures and other financing uses) in net current assets and, accordingly, are said to present a summary of sources and uses of "available spendable resources" during a period.

Basis of accounting refers to when revenues and expenditures are recognized in the accounts and reported in the financial statements. Basis of accounting relates to the timing of the measurements made, regardless of the measurement focus applied.

# **Notes to Financial Statements**

### NOTE 1 – SUMMARY OF SIGNIFICANT ACCOUNTING POLICIES (CONTINUED)

All governmental funds are accounted for using the modified accrual basis of accounting. Their revenues are recognized when they become measurable and available as net current assets. For this purpose, the Office considers revenues available if they are collected within sixty days of the end of the current fiscal year. Expenditures are generally recognized under the modified accrual basis of accounting when the related fund liability is incurred. However, principal and interest on long-term debt are recognized when due.

Agency fund assets and liabilities are accounted for on the accrual basis of accounting.

### **Cash and Equivalents**

Cash and Equivalents consist of deposits placed in a bank that qualifies as a public depository pursuant to the provisions of the Florida Security for Public Deposits Act. Every qualified public depository is required by this law to deposit with the Chief Financial Officer eligible collateral equal to, or in excess of, an amount to be determined by the Chief Financial Officer. The Chief Financial Officer is required to ensure that all funds are entirely insured or collateralized throughout the fiscal year.

#### **Accounts Receivable**

The Office considers accounts receivable to be fully collectible and no allowance for doubtful accounts is provided.

#### Capital Assets and Long-Term Liabilities

Because of the current financial resources measurement focus, the accompanying fund financial statements do not report capital assets or long-term liabilities. Such amounts are instead reported in the government-wide financial statements of the County.

### **Use of Estimates**

The preparation of financial statements in conformity with accounting principles generally accepted in the United States of America requires management to make various estimates. Actual results could differ from those estimates.

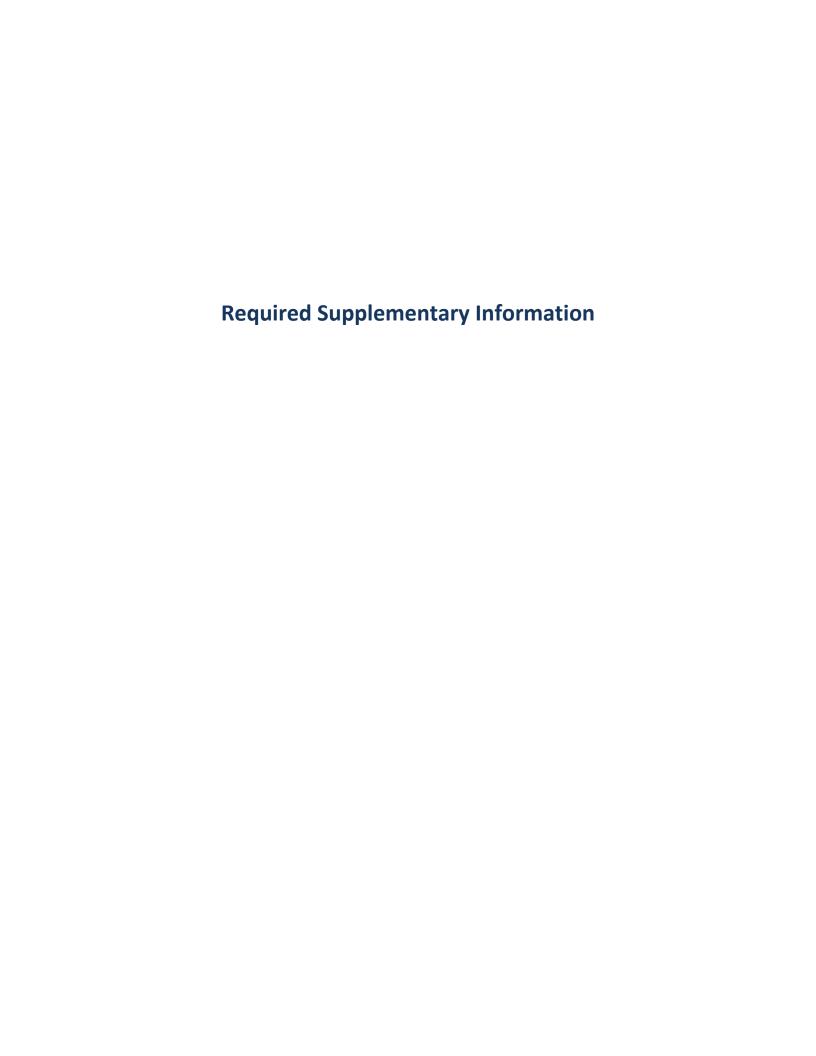
#### **NOTE 2 – RISK MANAGEMENT**

For health insurance and worker's compensation, the Office participates in the risk management program established by the Board of County Commissioners to cover claims against the Board and Constitutional Officers. The risk management program is accounted for in the Board's financial statements as an Internal Service Fund, in accordance with requirements of GASB 10.

The Office also participates in the Florida Sheriff's self-insurance fund for risk related to professional liability and certain tangible personal property. For the past three years, there have been no insurance settlements significantly in excess of insurance coverage.

# **NOTE 3 – CONTINGENCIES**

The Office is involved in claims in the normal course of operations. It is the opinion of management that any uninsured claims would not be material in relation to the Office's financial condition.



# Schedule of Revenues, Expenditures and Changes in Fund Balances Budget and Actual - General Fund Year ended September 30, 2019

		Budgeted	l An	aquato				/ariance /ith Final
	01	riginal	I AII	Final		Actual	-	Budget
Revenues			_		_		_	
Fines and forfeitures	\$	2,000	Ş	49,739	Ş	31,163	\$	(18,576)
Miscellaneous revenues		-		-		127,698		127,698
Total revenues		2,000		49,739		158,861		109,122
Expenditures								
Current:								
Public safety	21	,223,981		21,583,071	2	20,684,747		898,324
Court related		617,260		617,260		596,368		20,892
Total expenditures	21	.,841,241		22,200,331		21,281,115		919,216
Excess of revenues over (under)								
expenditures	(21	,839,241)		(22,150,592)	(2	21,122,254)		1,028,338
Other financing sources (uses)								
Appropriation from board of county commissioners	21	,839,241		22,150,592	2	22,150,592		-
Reversion to board of county						(4.045.553)		(4.045.552)
commissioners		-		-		(1,015,552)		(1,015,552)
Total other financing sources (uses)	21	,839,241		22,150,592	- 2	21,135,040		(1,015,552)
Net change in fund balances		-		-		12,786		12,786
Fund balances - October 1, 2018		-		-		18,803		17,992
Fund balances - September 30, 2019	\$	-	\$	-	\$	31,589	\$	31,589

Notes to Schedule:

# Schedule of Revenues, Expenditures and Changes in Fund Balances Budget and Actual - Commissary Fund Year ended September 30, 2019

				,	Variance	
	 Budgeted	l Amounts		٧	With Final Budget	
	Original	Final	Actual			
Revenues						
Miscellaneous revenue	\$ 558,574	\$ 740,93	0 \$ 740,927	\$	(3)	
Expenditures						
Current:						
Public safety	558,574	740,93	0 579,982		160,948	
Excess of revenues over						
expenditures	-		- 160,945		160,945	
Fund balances - October 1, 2018	-		- 384,243		384,243	
Fund balances - September 30, 2019	\$ -	\$	- \$ 545,188	\$	545,188	

## Notes to Schedule:

# Schedule of Revenues, Expenditures and Changes in Fund Balances Budget and Actual - Forfeiture Fund Year ended September 30, 2019

				Variance			
		Budgeted	d Am	ounts		١	With Final
	(	Original		Final	Actual		Budget
Revenues							
Fines and forfeitures	\$	11,000	\$	344,625	\$ 171,842	\$	(172,783)
Expenditures Current:							
Public safety		11,000		344,625	2,388		342,237
Excess of revenues over expenditures		-		-	169,454		169,454
Fund balances - October 1, 2018		-		-	141,500		141,500
Fund balances - September 30, 2019	\$	-	\$	-	\$ 310,954	\$	310,954

## Notes to Schedule:



## **Putnam County Sheriff**

# Combining Statement of Fiduciary Net Position Agency Funds As of September 30, 2019

	Inmate Bank Fund		Trust Fund		Total Agency Funds	
Assets						
Cash and equivalents	\$ 40,738	\$	37,641	\$	78,379	
Accounts receivable	-		103		103	
Total assets	40,738		37,744		78,482	
Liabilities						
Assets held for others	40,738		37,744		78,482	
Net position	\$ 	\$	-	\$		

## Additional Elements Required by the Rules of the Auditor General



(386) 325-4561 (386) 328-1014 (fax) www.cricpa.com

#### **MANAGEMENT LETTER**

The Honorable H.D. "Gator" DeLoach, III Sheriff Putnam County, Florida

We have audited the financial statements of the office of the Putnam County Sheriff (the "Office"), as of and for the year ended September 30, 2019, and have issued our report thereon dated February 27, 2020. That report should be considered in conjunction with this management letter.

We conducted our audit in accordance with auditing standards generally accepted in the United States of America and the standards applicable to financial audits contained in *Government Auditing Standards*, issued by the Comptroller General of the United States. Additionally, our audit was conducted in accordance with the provisions of Chapter 10.550, Rules of the Auditor General, which govern the conduct of local governmental entity audits performed in the State of Florida and require that certain items be addressed in this letter.

## **Prior Audit Findings**

The Rules of the Auditor General require that we comment as to whether or not corrective actions have been taken to address findings and recommendations made in the preceding audit. If the audit findings in the preceding audit are uncorrected, we are required to identify those findings that were also included in the second preceding audit report. The Office has no uncorrected prior audit findings that are required to be identified pursuant to the Rules of the Auditor General.

## **Other Matters**

Our audit did not reveal any other matters that we are required to include in this management letter.

The purpose of this management letter is solely to comply with the requirements of Chapter 10.550, Rules of the Auditor General. Accordingly, this communication is not suitable for any other purpose.

We wish to take this opportunity to thank you and your staff for the cooperation and courtesies extended to us during the course of the audit. Please let us know if you have any questions or comments concerning this letter, our accompanying reports, or other matters.

Palatka, Florida February 27, 2020

Can, Rigge & Ingram, L.L.C.





(386) 325-4561 (386) 328-1014 (fax) www.cricpa.com

INDEPENDENT AUDITORS' REPORT ON INTERNAL CONTROL OVER FINANCIAL REPORTING AND ON COMPLIANCE AND OTHER MATTERS BASED ON AN AUDIT OF FINANCIAL STATEMENTS PERFORMED IN ACCORDANCE WITH GOVERNMENT AUDITING STANDARDS

The Honorable H.D. "Gator" DeLoach, III Sheriff Putnam County, Florida

We have audited, in accordance with the auditing standards generally accepted in the United States of America and the standards applicable to financial audits contained in *Government Auditing Standards* issued by the Comptroller General of the United States, the financial statements of each major fund and the aggregate remaining fund information of the office of the Putnam County Sheriff (the "Office"), as of and for the year ended September 30, 2019, and the related notes to the financial statements, which collectively comprise the Office's financial statements, and have issued our report thereon dated February 27, 2020.

## **Internal Control Over Financial Reporting**

In planning and performing our audit of the financial statements, we considered the Office's internal control over financial reporting (internal control) to determine the audit procedures that are appropriate in the circumstances for the purpose of expressing our opinions on the financial statements, but not for the purpose of expressing an opinion on the effectiveness of the Office's internal control. Accordingly, we do not express an opinion on the effectiveness of the Office's internal control.

A deficiency in internal control exists when the design or operation of a control does not allow management or employees, in the normal course of performing their assigned functions, to prevent, or detect and correct, misstatements on a timely basis. A material weakness is a deficiency, or a combination of deficiencies, in internal control such that there is a reasonable possibility that a material misstatement of the entity's financial statements will not be prevented, or detected and corrected on a timely basis. A significant deficiency is a deficiency, or a combination of deficiencies, in internal control that is less severe than a material weakness yet important enough to merit attention by those charged with governance.

Our consideration of internal control was for the limited purpose described in the first paragraph of this section and was not designed to identify all deficiencies in internal control that might be material weaknesses or significant deficiencies. Given these limitations, during our audit we did not identify any deficiencies in internal control that we consider to be material weaknesses. However, material weaknesses may exist that have not been identified.

#### **Compliance and Other Matters**

As part of obtaining reasonable assurance about whether the Office's financial statements are free from material misstatement, we performed tests of its compliance with certain provisions of laws, regulations, contracts, and grant agreements, noncompliance with which could have a direct and material effect on the determination of financial statement amounts. However, providing an opinion on compliance with those provisions was not an objective of our audit, and accordingly, we do not express such an opinion. The results of our tests disclosed no instances of noncompliance or other matters that are required to be reported under *Government Auditing Standards*.

## **Purpose of this Report**

The purpose of this report is solely to describe the scope of our testing of internal control and compliance and the results of that testing, and not to provide an opinion on the effectiveness of the entity's internal control or on compliance. This report is an integral part of an audit performed in accordance with *Government Auditing Standards* in considering the entity's internal control and compliance. Accordingly, this communication is not suitable for any other purpose.

Palatka, Florida

February 27, 2020

Can, Rigge & Ingram, L.L.C.



(386) 325-4561 (386) 328-1014 (fax) www.cricpa.com

### INDEPENDENT ACCOUNTANTS' REPORT ON COMPLIANCE WITH SECTION 218.415, FLORIDA STATUTES

The Honorable H.D. "Gator" DeLoach, III Sheriff Putnam County, Florida

We have examined the Putnam County Sheriff's (the "Office") compliance with the requirements of Section 218.415, Florida Statutes, *Local Government Investment Policies*, during the year ended September 30, 2019. Management is responsible for the Office's compliance with the specified requirements. Our responsibility is to express an opinion on the Office's compliance with the specified requirements based on our examination.

Our examination was conducted in accordance with attestation standards established by the American Institute of Certified Public Accountants. Those standards require that we plan and perform the examination to obtain reasonable assurance about whether the Office complied, in all material respects, with the specified requirements referenced above. An examination involves performing procedures to obtain evidence about whether the Office complied with the specified requirements. The nature, timing, and extent of the procedures selected depend on our judgment, including an assessment of the risks of material noncompliance, whether due to fraud or error. We believe that the evidence we obtained is sufficient and appropriate to provide a reasonable basis for our opinion.

Our examination does not provide a legal determination on the Office's compliance with specified requirements.

In our opinion, the Office complied, in all material respects, with the aforementioned requirements for the year ended September 30, 2019.

This report is intended solely for the information and use of management and the State of Florida Auditor General and is not intended to be and should not be used by anyone other than these specified parties.

Palatka, Florida February 27, 2020

Can, Rigge & Ingram, L.L.C.





130 Orie Griffin Blvd. Palatka, FL 32177 (386) 329-0800 www.pcso.us

February 29, 2020

Sherill F. Norman, CPA State of Florida AUDITOR GENERAL 111 W. Madison Street Tallahassee, FL 32399-1450

Dear Ms. Norman:

I am proud to report there were no findings associated with the most recent financial audit of the Putnam County Sheriff's Office.

If you need further information or if I can be of assistance, please do not hesitate to contact me.

Respectfully,

H.V. "Gator" DeLoach, III

Sheriff



**Audit Report** 

**September 30, 2019** 



## Table of Contents September 30, 2019

REPORT Independent Auditors' Report	1
Independent Auditors' Report	1
FINANCIAL STATEMENTS Governmental Funds:	
Balance Sheet	3
Statement of Revenues, Expenditures and Changes in Fund Balance	4
Fiduciary Funds:	
Statement of Fiduciary Net Position	5
Notes to Financial Statements	6
REQUIRED SUPPLEMENTARY INFORMATION	
Schedule of Revenues, Expenditures and Changes in Fund Balances – Budget and Actual – General Fund	10
ADDITIONAL ELEMENTS REQUIRED BY THE RULES OF THE AUDITOR GENERAL	
Management Letter	11
Independent Auditors' Report on Internal Control Over Financial Reporting and	
on Compliance and Other Matters Based on an Audit of Financial Statements Performed in Accordance with Government Auditing Standards	12
Independent Accountants' Report on Compliance with Section 218.415, Florida	
Statutes	14
Elected Official's Response to Auditors' Comments	-



Carr, Riggs & Ingram, LLC 906 South State Road 19 Palatka, Florida 32177

(386) 325-4561 (386) 328-1014 (fax) www.cricpa.com

#### INDEPENDENT AUDITORS' REPORT

The Honorable Linda Myers Tax Collector Putnam County, Florida

#### **Report on the Financial Statements**

We have audited the accompanying financial statements of the major fund and the aggregate remaining fund information of the office of the Putnam County Tax Collector (the "Office") as of and for the year ended September 30, 2019, and the related notes to the financial statements, which collectively comprise the Office's financial statements as listed in the table of contents.

## Management's Responsibility for the Financial Statements

Management is responsible for the preparation and fair presentation of these financial statements in accordance with accounting principles generally accepted in the United States of America; this includes the design, implementation, and maintenance of internal control relevant to the preparation and fair presentation of financial statements that are free from material misstatement, whether due to fraud or error.

## Auditors' Responsibility

Our responsibility is to express opinions on these financial statements based on our audit. We conducted our audit in accordance with auditing standards generally accepted in the United States of America and the standards applicable to financial audits contained in *Government Auditing Standards*, issued by the Comptroller General of the United States. Those standards require that we plan and perform the audit to obtain reasonable assurance about whether the financial statements are free from material misstatement.

An audit involves performing procedures to obtain audit evidence about the amounts and disclosures in the financial statements. The procedures selected depend on the auditors' judgment, including the assessment of the risks of material misstatement of the financial statements, whether due to fraud or error. In making those risk assessments, the auditor considers internal control relevant to the entity's preparation and fair presentation of the financial statements in order to design audit procedures that are appropriate in the circumstances, but not for the purpose of expressing an opinion on the effectiveness of the entity's internal control. Accordingly, we express no such opinion. An audit also includes evaluating the appropriateness of accounting policies used and the reasonableness of significant accounting estimates made by management, as well as evaluating the overall presentation of the financial statements.

We believe that the audit evidence we have obtained is sufficient and appropriate to provide a basis for our audit opinions.

## **Opinions**

In our opinion, the financial statements referred to above present fairly, in all material respects, the respective financial position of the major fund and the aggregate remaining fund information of the Office as of September 30, 2019, and the respective changes in financial position, where applicable, thereof for the year then ended in accordance with accounting principles generally accepted in the United States of America.

## **Emphasis of Matter**

As discussed in Note 1 to the financial statements, the financial statements referred to above were prepared solely for the purpose of complying with the Rules of the Auditor General of the State of Florida. In conformity with the Rules, the accompanying financial statements are intended to present the financial position and changes in financial position, where applicable, of the major fund, and the aggregate remaining fund information, only for that portion of the major fund, and the aggregate remaining fund information, of Putnam County, Florida, that is attributable to the Office. They do not purport to, and do not, present fairly the financial position of Putnam County, Florida, as of September 30, 2019, and the changes in its financial position for the fiscal year then ended in accordance with accounting principles generally accepted in the United States of America. Our opinions are not modified with respect to these matters.

#### **Other Matters**

## Required Supplementary Information

Accounting principles generally accepted in the United States of America require that the budgetary comparison information, as listed in the table of contents, be presented to supplement the financial statements. Such information, although not a required part of the financial statements, is required by the Governmental Accounting Standards Board, who considers it to be an essential part of financial reporting for placing the financial statements in an appropriate operational, economic, or historical context. We have applied certain limited procedures to the required supplementary information in accordance with auditing standards generally accepted in the United States of America, which consisted of inquiries of management about the methods of preparing the information and comparing the information for consistency with management's responses to our inquiries, the financial statements, and other knowledge we obtained during our audit of the financial statements. We do not express an opinion or provide any assurance on the information because the limited procedures do not provide us with sufficient evidence to express an opinion or provide any assurance.

## Other Reporting Required by Government Auditing Standards

In accordance with *Government Auditing Standards*, we have also issued our report dated March 11, 2020, on our consideration of the Office's internal control over financial reporting and on our tests of its compliance with certain provisions of laws, regulations, contracts, and grant agreements and other matters. The purpose of that report is solely to describe the scope of our testing of internal control over financial reporting and compliance and the results of that testing, and not to provide an opinion on the effectiveness of the Office's internal control over financial reporting or on compliance. That report is an integral part of an audit performed in accordance with *Government Auditing Standards* in considering the Office's internal control over financial reporting and compliance.

Can Rigge & Ingram, L.L.C. Palatka, Florida

Palatka, Florida March 11, 2020

## Balance Sheet – Governmental Funds September 30, 2019

		General	
		Fund	
Assets			
Equity in pooled cash and cash equivalents	\$	510,777	
Accounts receivable		1,246	
Due from other governments		148	
Other assets		1,160	
Total assets	\$	513,331	
Liabilities			
Accounts payable and accrued liabilities	\$	50,989	
Due to other county agencies		402,127	
Due to other governments		32,801	
Total liabilities		485,917	
Deferred inflows of resources			
Collections made in advance		27,414	
Fund balance	_		
Total liabilities, deferred inflows of resources and fund balance	\$	513,331	

# Statement of Revenues, Expenditures and Changes in Fund Balance – Governmental Funds Year ended September 30, 2019

		General Fund	
Revenues			
	\$	2 500 017	
Charges for services Miscellaneous revenue	<b>,</b>	2,598,817 12,297	
Total revenues		2,611,114	
Expenditures			
Current:			
General government services		2,208,987	
Excess of revenues over expenditures		402,127	
Other financing uses			
Reversion to board of county commissioners		(402,127)	
Net change in fund balance		-	
Fund balance - October 1, 2018			
Fund balance - September 30, 2019	\$		

## **Statement of Fiduciary Net Position September 30, 2019**

	Agency Fund <del>s</del>
Assets	
Equity in pooled cash and cash equivalents	\$ 1,887,708
Accounts receivable	211,112
Total assets	2,098,820
Liabilities	
Assets held for others	2,098,820
Net position	\$ -

## **Notes to Financial Statements**

### **NOTE 1 – SUMMARY OF SIGNIFICANT ACCOUNTING POLICIES**

The accounting policies of the office of the Putnam County Tax Collector (the "Office") conform to generally accepted accounting principles as applicable to governments. The following is a summary of the more significant policies.

## Reporting Entity

The Tax Collector is an elected constitutional officer, whose office is established by Article VIII of the Constitution of the State of Florida and is governed by various provisions of state law.

The Office is an integral part of Putnam County, which is the primary government for financial reporting purposes.

## **Basis of Presentation**

The Office's financial statements have been prepared solely for the purpose of complying with the Rules of the Auditor General of the State of Florida (the "Rules"). These financial statements are the fund financial statements required by generally accepted accounting principles. However, these fund statements do not constitute a complete presentation because, in conformity with the Rules, the Office has not presented reconciliations to the government-wide financial statements, the government-wide financial statements, management's discussion and analysis, or the pension or the other post-employment benefit related required supplementary information. Also, certain notes to the financial statements may supplement rather than duplicate the notes included in the County's countywide financial statements. In conformity with the Rules, the accompanying financial statements are intended to present the financial position and changes in financial position, where applicable, of the major fund, and the aggregate remaining fund information, only for that portion of the major fund, and the aggregate remaining fund information, of Putnam County, Florida, that is attributable to the Office. They do not purport to, and do not, present fairly the financial position of Putnam County, Florida, as of September 30, 2019, and the changes in its financial position, where applicable, for the fiscal year then ended in accordance with accounting principles generally accepted in the United States of America.

## **Fund Accounting**

Accounts are organized on the basis of funds, each of which is considered a separate accounting entity. The operations of each fund are accounted for with a separate set of self-balancing accounts that comprise its assets, liabilities, deferred outflows/inflows, fund equity, revenues, and expenditures. Government resources are allocated to, and accounted for in, individual funds based upon the purposes for which they are to be spent and the means by which spending activities are controlled. The focus of fund financial statements is on major funds, each displayed in a separate column. All nonmajor funds are aggregated and displayed in a single column. The Office has no nonmajor governmental funds.

The Office reports the following major governmental fund:

General Fund – The General Fund is the primary operating fund. It is used to account for and report all financial resources not accounted for and reported in another fund.

The Office also reports the following fiduciary fund:

Agency Fund – The Agency Fund is used to account for assets held in a custodial capacity.

## **Notes to Financial Statements**

## NOTE 1 – SUMMARY OF SIGNIFICANT ACCOUNTING POLICIES (CONTINUED)

#### **Fund Balance**

The Office follows the provisions of GASB Statement No. 54, Fund Balance Reporting and Governmental Fund Type Definitions to classify fund balances for governmental funds into specifically defined classifications. The classifications comprise a hierarchy based primarily on the extent to which the Office is bound to honor constraints on the specific purposes for which amounts in the funds can be spent.

The fund balance classifications specified in GASB Statement No. 54 are as follows:

Nonspendable Fund Balance — Nonspendable fund balances are amounts that cannot be spent because they are either (a) not in spendable form or (b) legally or contractually required to be maintained intact.

Restricted Fund Balance – Restricted fund balances are restricted when constraints placed on the use of resources are either: (a) externally imposed by creditors, grantors, contributors, or laws or regulations of other governments; or (b) imposed by law through constitutional provisions or enabling legislation.

Committed Fund Balance – Committed fund balances are amounts that can only be used for specific purposes as a result of constraints imposed by formal action of the Office's highest level of decision-making authority, which is a policy of the Office. Committed amounts cannot be used for any other purpose unless the Office removes those constraints by taking the same type of action.

Assigned Fund Balance – Assigned fund balances are amounts that are constrained by the Office's intent to be used for specific purposes, but are neither restricted nor committed. Intent is expressed by (a) the constitutional officer or (b) a body or official to which the constitutional officer has delegated the authority to assign amounts to be used for specific purposes.

*Unassigned Fund Balance* – Unassigned fund balance is the residual classification for the General Fund.

The Office's policy is to expend resources in the following order: restricted, committed, assigned, and unassigned.

### Measurement Focus/Basis of Accounting

All governmental funds are accounted for on a current financial resources measurement focus. This means that only current assets and current liabilities are generally included on their balance sheets. Their reported fund balance (net current assets) is considered a measure of "available spendable resources." Their operating statements present increases (revenues and other financing sources) and decreases (expenditures and other financing uses) in net current assets and, accordingly, are said to present a summary of sources and uses of "available spendable resources" during a period.

Basis of accounting refers to when revenues and expenditures are recognized in the accounts and reported in the financial statements. Basis of accounting relates to the timing of the measurements made, regardless of the measurement focus applied.

## **Notes to Financial Statements**

## NOTE 1 – SUMMARY OF SIGNIFICANT ACCOUNTING POLICIES (CONTINUED)

All governmental funds are accounted for using the modified accrual basis of accounting. Their revenues are recognized when they become measurable and available as net current assets. Expenditures are generally recognized under the modified accrual basis of accounting when the related fund liability is incurred. However, principal and interest on long-term debt are recognized when due.

Agency fund assets and liabilities are accounted for on the accrual basis of accounting.

## **Equity in Pooled Cash**

The Office maintains a cash pool that is available for use by all funds. Each fund type's portion of this pool is displayed as "Equity in Pooled Cash." If a fund overdraws its account in the pool, a liability and corresponding receivable (i.e. due to/from other funds) are reported on the balance sheet. Management has designated the General Fund as the fund to report a receivable.

## Capital Assets and Long-Term Liabilities

Capital assets used by the Office are recorded and accounted for by the Putnam County Board of County Commissioners.

Because of their spending measurement focus, expenditure recognition for governmental fund types is limited to exclude amounts represented by noncurrent liabilities. Since they do not affect net current assets, such long-term amounts are not recognized as governmental fund type expenditures or fund liabilities. They are instead reported as liabilities in the financial statements of the County.

## **Deferred Inflow of Resources**

A deferred inflow of resources is an acquisition of net assets that is applicable to a future reporting period.

### **Use of Estimates**

The preparation of financial statements in conformity with accounting principles generally accepted in the United States of America requires management to make various estimates. Actual results could differ from those estimates.

### **NOTE 2 – DEPOSITS AND INVESTMENTS**

### **Deposits**

All deposits are placed in a bank that qualifies as a public depository pursuant to the provisions of the Florida Security For Public Deposits Act. Every qualified public depository is required by this law to deposit with the Chief Financial Officer eligible collateral equal to, or in excess of, an amount to be determined by the Chief Financial Officer. The Chief Financial Officer is required to ensure that all funds are entirely insured or collateralized throughout the fiscal year.

## **Notes to Financial Statements**

## NOTE 2 – DEPOSITS AND INVESTMENTS (CONTINUED)

#### Investments

Pursuant to Section 218.415, Florida Statutes, the Office adopted a policy that allows it to invest surplus funds in the following:

- (a) The Local Government Surplus Funds Trust Fund, or any governmental investment pool authorized pursuant to the Florida Interlocal Cooperation Act, as provided in Section 163.01, Florida Statutes.
- (b) Securities and Exchange Commission registered money market funds with highest credit quality rating from a nationally recognized rating agency.
- (c) Repurchase agreements fully collateralized by U.S. government obligations, as provided in Section 218.415(16)(g), Florida Statutes.
- (d) Interest bearing time deposits or savings accounts in qualified public depositories, as defined in Section 280.02, Florida Statutes.
- (e) Other investment accounts authorized by law or by ordinance for the County.


The Office holds a money market account with a financial institution in which it invests surplus funds during the year. The balance in the account was \$432,949 at September 30, 2019.

## **NOTE 3 – RISK MANAGEMENT**

For health insurance and worker's compensation, the Putnam County Tax Collector participates in the risk management program established by the Board of County Commissioners to cover claims against the Board and Constitutional Officers. The risk management program is accounted for in the Board's financial statements as an Internal Service Fund, in accordance with requirements of GASB 10.

## **NOTE 4 – CONTINGENCIES**

The Office is involved in claims in the normal course of operations. It is the opinion of management that any uninsured claims would not be material in relation to the Office's financial condition.



# Schedule of Revenues, Expenditures and Changes in Fund Balances Budget and Actual – General Fund Year ended September 30, 2019

					V	ariance
	Budgeted	Amo	ounts			ith Final
	Original		Final	Actual		Budget
Revenues						
Charges for services	\$ 2,610,669	\$	2,610,669	\$ 2,598,817	\$	(11,852)
Miscellaneous revenue	10,422		10,422	12,297		1,875
Total revenues	2,621,091		2,621,091	2,611,114		(9,977)
Expenditures						
Current:						
General government services	2,285,682		2,285,682	2,208,987		76,695
Excess of revenues over expenditures	335,409		335,409	402,127		66,718
Other financing uses						
Reversion to board of county						
commissioners	(335,409)		(335,409)	(402,127)		(66,718)
Net change in fund balances	-		-	-		-
Fund balances - October 1, 2017	-		-	-		_
Fund balances - September 30, 2018	\$ -	\$	-	\$ -	\$	

## Notes to Schedule:

The budget is prepared on a basis that does not differ materially from generally accepted accounting principles. Its preparation, adoption, and amendment is governed by Florida Statutes. The fund is the legal level of control.

## Additional Elements Required by the Rules of the Auditor General



Carr, Riggs & Ingram, LLC 906 South State Road 19 Palatka, Florida 32177

(386) 325-4561 (386) 328-1014 (fax) www.cricpa.com

#### MANAGEMENT LETTER

The Honorable Linda Myers Tax Collector Putnam County, Florida

We have audited the financial statements of the office of the Putnam County Tax Collector (the "Office"), as of and for the year ended September 30, 2019, and have issued our report thereon dated March 11, 2020. That report should be considered in conjunction with this management letter.

We conducted our audit in accordance with auditing standards generally accepted in the United States of America and the standards applicable to financial audits contained in Government Auditing Standards, issued by the Comptroller General of the United States. Additionally, our audit was conducted in accordance with the provisions of Chapter 10.550, Rules of the Auditor General, which govern the conduct of local governmental entity audits performed in the State of Florida and require that certain items be addressed in this letter.

## **Prior Audit Findings**

The Rules of the Auditor General require that we comment as to whether or not corrective actions have been taken to address findings and recommendations made in the preceding audit. If the audit findings in the preceding audit are uncorrected, we are required to identify those findings that were also included in the second preceding audit report. The Office has no uncorrected prior audit findings that are required to be identified pursuant to the Rules of the Auditor General.

## Other Matters

Our audit did not reveal any other matters that we are required to include in this management letter.

The purpose of this management letter is solely to comply with the requirements of Chapter 10.550, Rules of the Auditor General. Accordingly, this communication is not suitable for any other purpose.

We wish to take this opportunity to thank you and your staff for the cooperation and courtesies extended to us during the course of the audit. Please let us know if you have any questions or comments concerning this letter, our accompanying reports, or other matters.

Palatka, Florida

March 11, 2020

Caux Rigge & Ingram, L.L.C.





(386) 325-4561 (386) 328-1014 (fax) www.cricpa.com

INDEPENDENT AUDITORS' REPORT ON INTERNAL CONTROL OVER FINANCIAL REPORTING AND ON COMPLIANCE AND OTHER MATTERS BASED ON AN AUDIT OF FINANCIAL STATEMENTS PERFORMED IN ACCORDANCE WITH GOVERNMENT AUDITING STANDARDS

The Honorable Linda Myers Tax Collector Putnam County, Florida

We have audited, in accordance with the auditing standards generally accepted in the United States of America and the standards applicable to financial audits contained in *Government Auditing Standards* issued by the Comptroller General of the United States, the financial statements of the major fund and the aggregate remaining fund information of the office of the Putnam County Tax Collector (the "Office"), as of and for the year ended September 30, 2019, and the related notes to the financial statements, which collectively comprise the Office's financial statements, and have issued our report thereon dated March 11, 2020.

## **Internal Control Over Financial Reporting**

In planning and performing our audit of the financial statements, we considered the Office's internal control over financial reporting (internal control) to determine the audit procedures that are appropriate in the circumstances for the purpose of expressing our opinions on the financial statements, but not for the purpose of expressing an opinion on the effectiveness of the Office's internal control. Accordingly, we do not express an opinion on the effectiveness of the Office's internal control.

A deficiency in internal control exists when the design or operation of a control does not allow management or employees, in the normal course of performing their assigned functions, to prevent, or detect and correct, misstatements on a timely basis. A material weakness is a deficiency, or a combination of deficiencies, in internal control such that there is a reasonable possibility that a material misstatement of the entity's financial statements will not be prevented, or detected and corrected on a timely basis. A significant deficiency is a deficiency, or a combination of deficiencies, in internal control that is less severe than a material weakness, yet important enough to merit attention by those charged with governance.

Our consideration of internal control was for the limited purpose described in the first paragraph of this section and was not designed to identify all deficiencies in internal control that might be material weaknesses or significant deficiencies. Given these limitations, during our audit we did not identify any deficiencies in internal control that we consider to be material weaknesses. However, material weaknesses may exist that have not been identified.

## **Compliance and Other Matters**

As part of obtaining reasonable assurance about whether the Office's financial statements are free from material misstatement, we performed tests of its compliance with certain provisions of laws, regulations, contracts, and grant agreements, noncompliance with which could have a direct and material effect on the determination of financial statement amounts. However, providing an opinion on compliance with those provisions was not an objective of our audit, and accordingly, we do not express such an opinion. The results of our tests disclosed no instances of noncompliance or other matters that are required to be reported under Government Auditing Standards.

## **Purpose of this Report**

The purpose of this report is solely to describe the scope of our testing of internal control and compliance and the results of that testing, and not to provide an opinion on the effectiveness of the entity's internal control or on compliance. This report is an integral part of an audit performed in accordance with Government Auditing Standards in considering the entity's internal control and compliance. Accordingly, this communication is not suitable for any other purpose.

Palatka, Florida

Can Rigge & Ingram, L.L.C.

March 11, 2020





(386) 325-4561 (386) 328-1014 (fax) www.cricpa.com

## INDEPENDENT ACCOUNTANTS' REPORT ON COMPLIANCE WITH SECTION 218.415, FLORIDA STATUTES

The Honorable Linda Myers Tax Collector Putnam County, Florida

We have examined the Putnam County Tax Collector's (the "Office") compliance with the requirements of Section 218.415, Florida Statutes, *Local Government Investment Policies*, during the year ended September 30, 2019. Management is responsible for the Office's compliance with the specified requirements. Our responsibility is to express an opinion on the Office's compliance with the specified requirements based on our examination.

Our examination was conducted in accordance with attestation standards established by the American Institute of Certified Public Accountants. Those standards require that we plan and perform the examination to obtain reasonable assurance about whether the Office complied, in all material respects, with the specified requirements referenced above. An examination involves performing procedures to obtain evidence about whether the Office complied with the specified requirements. The nature, timing, and extent of the procedures selected depend on our judgement, including an assessment of the risks of material noncompliance, whether due to fraud or error. We believe that the evidence we obtained is sufficient and appropriate to provide a reasonable basis for our opinion.

Our examination does not provide a legal determination on the Office's compliance with specified requirements.

In our opinion, the Office complied, in all material respects, with the aforementioned requirements for the year ended September 30, 2019.

This report is intended solely for the information and use of management and the State of Florida Auditor General and is not intended to be and should not be used by anyone other than these specified parties.

Palatka, Florida

Can Rigge & Ingram, L.L.C.

March 11, 2020

## Linda Myers Putnam County Tax Collector



March 12, 2020

The Honorable Sherill F. Norman Florida Auditor General Claude Pepper Building, Ste. G74 111 W. Madison Street Tallahassee, FL 32399

Dear Ms. Norman:

Pursuant to the provisions of Section 218.39(6) Florida Statutes, the following is a statement in response to the audit of our office conducted by Carr, Riggs & Ingram, LLC for the period of October 1, 2018 to September 30, 2019.

We are pleased that the results of the auditor's tests disclosed no instances of noncompliance that are required to be reported under Government Auditing Standards. We are further pleased that the audit noted no matters involving the internal control over financial reporting and its operation that were considered to be reportable conditions or material weaknesses.

Sincere Regards,

Linda Myers, &FC, CPA

LM/EH

**Audit Report** 

**September 30, 2019** 



## **Table of Contents September 30, 2019**

Independent Auditors' Report	1
FINANCIAL STATEMENTS Governmental Funds:	
Balance Sheet	3
Statement of Revenues, Expenditures and Changes in Fund Balance	4
Notes to Financial Statements	5
REQUIRED SUPPLEMENTARY INFORMATION  Schedule of Revenues, Expenditures and Changes in Fund Balances — Budget and Actual — General Fund	8
ADDITIONAL ELEMENTS REQUIRED BY THE RULES OF THE AUDITOR GENERAL Management Letter	9
Independent Auditors' Report on Internal Control Over Financial Reporting and on Compliance and Other Matters Based on an Audit of Financial Statements Performed in Accordance with <i>Government Auditing Standards</i>	10
Independent Accountants' Report on Compliance with Section 218.415, Florida Statutes	12
Flacted Official's Pasnansa to Auditors' Comments	



(386) 325-4561 (386) 328-1014 (fax) www.cricpa.com

The Honorable Timothy E. Parker Property Appraiser Putnam County, Florida

## **Report on the Financial Statements**

We have audited the accompanying financial statements of the major fund of the Putnam County, Florida Property Appraiser (the "Office") as of and for the year ended September 30, 2019, and the related notes to the financial statements, which collectively comprise the Office's financial statements as listed in the table of contents.

## Management's Responsibility for the Financial Statements

Management is responsible for the preparation and fair presentation of these financial statements in accordance with accounting principles generally accepted in the United States of America; this includes the design, implementation, and maintenance of internal control relevant to the preparation and fair presentation of financial statements that are free from material misstatement, whether due to fraud or error.

## Auditors' Responsibility

Our responsibility is to express an opinion on these financial statements based on our audit. We conducted our audit in accordance with auditing standards generally accepted in the United States of America and the standards applicable to financial audits contained in *Government Auditing Standards*, issued by the Comptroller General of the United States. Those standards require that we plan and perform the audit to obtain reasonable assurance about whether the financial statements are free from material misstatement.

An audit involves performing procedures to obtain audit evidence about the amounts and disclosures in the financial statements. The procedures selected depend on the auditors' judgment, including the assessment of the risks of material misstatement of the financial statements, whether due to fraud or error. In making those risk assessments, the auditor considers internal control relevant to the entity's preparation and fair presentation of the financial statements in order to design audit procedures that are appropriate in the circumstances, but not for the purpose of expressing an opinion on the effectiveness of the entity's internal control. Accordingly, we express no such opinion. An audit also includes evaluating the appropriateness of accounting policies used and the reasonableness of significant accounting estimates made by management, as well as evaluating the overall presentation of the financial statements.

We believe that the audit evidence we have obtained is sufficient and appropriate to provide a basis for our audit opinion.

## **Opinion**

In our opinion, the financial statements referred to above present fairly, in all material respects, the financial position of the major fund of the Office as of September 30, 2019, and the changes in its financial position for the year then ended in accordance with accounting principles generally accepted in the United States of America.

## **Emphasis of Matter**

As discussed in Note 1 to the financial statements, the financial statements referred to above were prepared solely for the purpose of complying with the Rules of the Auditor General of the State of Florida. In conformity with the Rules, the accompanying financial statements are intended to present the financial position and changes in financial position of the major fund only for that portion of the major fund of Putnam County, Florida, that is attributable to the Office. They do not purport to, and do not, present fairly the financial position of Putnam County, Florida, as of September 30, 2019, and the changes in its financial position for the fiscal year then ended in accordance with accounting principles generally accepted in the United States of America. Our opinion is not modified with respect to these matters.

#### **Other Matters**

## Required Supplementary Information

Accounting principles generally accepted in the United States of America require that the budgetary comparison information, as listed in the table of contents, be presented to supplement the financial statements. Such information, although not a required part of the financial statements, is required by the Governmental Accounting Standards Board, who considers it to be an essential part of financial reporting for placing the financial statements in an appropriate operational, economic, or historical context. We have applied certain limited procedures to the required supplementary information in accordance with auditing standards generally accepted in the United States of America, which consisted of inquiries of management about the methods of preparing the information and comparing the information for consistency with management's responses to our inquiries, the financial statements, and other knowledge we obtained during our audit of the financial statements. We do not express an opinion or provide any assurance on the information because the limited procedures do not provide us with sufficient evidence to express an opinion or provide any assurance.

## Other Reporting Required by Government Auditing Standards

In accordance with *Government Auditing Standards*, we have also issued our report dated February 3, 2020 on our consideration of the Office's internal control over financial reporting and on our tests of its compliance with certain provisions of laws, regulations, contracts, and grant agreements and other matters. The purpose of that report is solely to describe the scope of our testing of internal control over financial reporting and compliance and the results of that testing, and not to provide an opinion on the effectiveness of the Office's internal control over financial reporting or on compliance. That report is an integral part of an audit performed in accordance with *Government Auditing Standards* in considering the Office's internal control over financial reporting and compliance.

Palatka, Florida

February 3, 2020

Can, Rigge & Ingram, L.L.C.

## Balance Sheet – Governmental Funds September 30, 2019

		General Fund	
Assets			
Cash and equivalents	\$	150,053	
Other assets	•	4,302	
Total assets	\$	154,355	
Liabilities and fund balance Liabilities: Accounts payable and accrued liabilities Due to other county agencies	\$	22,560 131,795	
Total liabilities		154,355	
Fund balance			
Total liabilities and fund balance	\$	154,355	

# Statement of Revenues, Expenditures and Changes in Fund Balance – Governmental Funds Year ended September, 30 2019

		General Fund	
Revenues			
Charges for services	\$	26,652	
Miscellaneous revenue		5,173	
Total revenues		31,825	
Expenditures			
Current:			
General government services		1,762,954	
Excess of revenues under expenditures		(1,731,129)	
Other financing sources (uses)			
Appropriation from board of county commissioners		1,862,924	
Reversion to board of county commissioners		(131,795)	
Total other financing sources (uses)		1,731,129	
Net change in fund balance		-	
Fund balance – October 1, 2018			
Fund balance – September 30, 2019	\$		

## **Notes to Financial Statements**

#### **NOTE 1 – SUMMARY OF SIGNIFICANT ACCOUNTING POLICIES**

The accounting policies of the office of the Putnam County Property Appraiser (the "Office") conform to generally accepted accounting principles as applicable to governments. The following is a summary of the more significant policies.

## **Reporting Entity**

The Property Appraiser is an elected constitutional officer, whose office is established by Article VIII of the Constitution of the State of Florida and is governed by various provisions of state law.

The Office is an integral part of Putnam County, which is the primary government for financial reporting purposes.

## **Basis of Presentation**

The Office's financial statements have been prepared solely for the purpose of complying with the Rules of the Auditor General of the State of Florida (the "Rules"). These financial statements are the fund financial statements required by generally accepted accounting principles. However, these fund statements do not constitute a complete presentation because, in conformity with the Rules, the Office has not presented reconciliations to the government-wide financial statements, the government-wide financial statements, management's discussion and analysis, or the pension or the other post-employment benefit related required supplementary information. Also, certain notes to the financial statements may supplement rather than duplicate the notes included in the County's countywide financial statements. In conformity with the Rules, the accompanying financial statements are intended to present the financial position and changes in financial position of the major fund, only for that portion of the major fund of Putnam County, Florida, that is attributable to the Office. They do not purport to, and do not, present fairly the financial position of Putnam County, Florida, as of September 30, 2019, and the changes in its financial position for the fiscal year then ended in accordance with accounting principles generally accepted in the United States of America.

## **Fund Accounting**

Accounts are organized on the basis of funds, each of which is considered a separate accounting entity. The operations of each fund are accounted for with a separate set of self-balancing accounts that comprise its assets, liabilities, fund equity, revenues, and expenditures. Government resources are allocated to, and accounted for in, individual funds based upon the purposes for which they are to be spent and the means by which spending activities are controlled. The focus of fund financial statements is on major funds, each displayed in a separate column. All nonmajor funds are aggregated and displayed in a single column.

The Office reports the following major governmental fund:

<u>General Fund</u> – the General Fund is the primary operating fund. It is used to account for and report all financial resources not accounted for and reported in another fund.

## **Notes to Financial Statements**

## NOTE 1 – SUMMARY OF SIGNIFICANT ACCOUNTING POLICIES (CONTINUED)

#### **Fund Balance**

The Office follows the provisions of GASB Statement No. 54, Fund Balance Reporting and Governmental Fund Type Definitions to classify fund balances for governmental funds into specifically defined classifications. The classifications comprise a hierarchy based primarily on the extent to which the Office is bound to honor constraints on the specific purposes for which amounts in the funds can be spent.

The fund balance classifications specified in GASB Statement No. 54 are as follows:

Nonspendable Fund Balance – Nonspendable fund balances are amounts that cannot be spent because they are either (a) not in spendable form or (b) legally or contractually required to be maintained intact.

Restricted Fund Balance – Restricted fund balances are restricted when constraints placed on the use of resources are either: (a) externally imposed by creditors, grantors, contributors, or laws or regulations of other governments; or (b) imposed by law through constitutional provisions or enabling legislation.

Committed Fund Balance – Committed fund balances are amounts that can only be used for specific purposes as a result of constraints imposed by formal action of the Office's highest level of decision-making authority, which is a policy of the Office. Committed amounts cannot be used for any other purpose unless the Office removes those constraints by taking the same type of action.

Assigned Fund Balance – Assigned fund balances are amounts that are constrained by the Office's intent to be used for specific purposes, but are neither restricted nor committed. Intent is expressed by (a) the constitutional officer or (b) a body or official to which the constitutional officer has delegated the authority to assign amounts to be used for specific purposes.

*Unassigned Fund Balance* – Unassigned fund balance is the residual classification for the General Fund.

The Office's policy is to expend resources in the following order: restricted, committed, assigned, and unassigned.

#### Measurement Focus/Basis of Accounting

All governmental funds are accounted for on a current financial resources measurement focus. This means that only current assets and current liabilities are generally included on their balance sheets. Their reported fund balance (net current assets) is considered a measure of "available spendable resources." Their operating statements present increases (revenues and other financing sources) and decreases (expenditures and other financing uses) in net current assets and, accordingly, are said to present a summary of sources and uses of "available spendable resources" during a period.

Basis of accounting refers to when revenues and expenditures are recognized in the accounts and reported in the financial statements. Basis of accounting relates to the timing of the measurements made, regardless of the measurement focus applied.

## **Notes to Financial Statements**

## NOTE 1 – SUMMARY OF SIGNIFICANT ACCOUNTING POLICIES (CONTINUED)

All governmental funds are accounted for using the modified accrual basis of accounting. Their revenues are recognized when they become measurable and available as net current assets. Expenditures are generally recognized under the modified accrual basis of accounting when the related fund liability is incurred. However, principal and interest on long-term debt are recognized when due.

### **Capital Assets and Long-Term Liabilities**

Capital assets used by the Office are recorded and accounted for by the Putnam County Board of County Commissioners.

Because of their spending measurement focus, expenditure recognition for governmental fund types is limited to exclude amounts represented by noncurrent liabilities. Since they do not affect net current assets, such long-term amounts are not recognized as governmental fund type expenditures or fund liabilities. They are instead reported as liabilities in the financial statements of the County.

## **Cash and Equivalents**

All cash and equivalents are placed in a bank that qualifies as a public depository pursuant to the provisions of the Florida Security For Public Deposits Act. Every qualified public depository is required by this law to deposit with the Chief Financial Officer eligible collateral equal to, or in excess of, an amount to be determined by the Chief Financial Officer. The Chief Financial Officer is required to ensure that all funds are entirely insured or collateralized throughout the fiscal year.

### **Use of Estimates**


The preparation of financial statements in conformity with accounting principles generally accepted in the United States of America requires management to make various estimates. Actual results could differ from those estimates.

#### **NOTE 2 – RISK MANAGEMENT**

For health insurance and worker's compensation, the Office participates in the risk management program established by the Board of County Commissioners to cover claims against the Board and Constitutional Officers. The risk management program is accounted for in the Board's financial statements as an Internal Service Fund, in accordance with requirements of GASB 10.

#### **NOTE 3 – CONTINGENCIES**

The Office is involved in various lawsuits regarding the assessments of real property. It is the opinion of legal counsel that the outcome of these lawsuits cannot be estimated at this time.



### **Putnam County Property Appraiser**

# Schedule of Revenues, Expenditures and Changes in Fund Balances Budget and Actual – General Fund Year ended September, 30 2019

				Variance				
		Budgeted Amounts Original Final			Actu	ıal		ith Final
	UI UI	igiriai	Final		ACIL	ldl		Budget
Revenues								
Charges for services	\$	29,303	\$ 27	,174	\$ 26	,652	\$	(522)
Miscellaneous revenue		-		-	5	,173		5,173
Total revenues		29,303	27	,174	31	.,825		4,651
Expenditures								
Current:								
General government services	1,	889,068	1,890	,099	1,762	,954		127,145
Excess of revenues over (under) expenditures	(1,	859,765)	(1,862	,925)	(1,731	.,129)		131,796
Other financing sources (uses) Appropriation from board of county								
commissioners	1,	859,765	1,862	,925	1,862	2,924		(1)
Reversion to board of county commissioners		-		-	(131	.,795)		(131,795)
Total other financing sources (uses)	1,	859,765	1,862	,925	1,731	,129		(131,796)
Net change in fund balances		-		-		-		-
Fund balances – October 1, 2018		-		-		-		
Fund balances – September 30, 2019	\$	-	\$	-	\$	-	\$	

#### Notes to Schedule:

The budget is prepared on a basis that does not differ materially from generally accepted accounting principles. Its preparation, adoption, and amendment is governed by Florida Statutes. The fund is the legal level of control.

## Additional Elements Required by the Rules of the Auditor General





#### MANAGEMENT LETTER

The Honorable Timothy E. Parker Property Appraiser Putnam County, Florida

We have audited the financial statements of the office of the Putnam County Property Appraiser (the "Office"), as of and for the year ended September 30, 2019, and have issued our report thereon dated February 3, 2020. That report should be considered in conjunction with this management letter.

We conducted our audit in accordance with auditing standards generally accepted in the United States of America and the standards applicable to financial audits contained in *Government Auditing Standards*, issued by the Comptroller General of the United States. Additionally, our audit was conducted in accordance with the provisions of Chapter 10.550, Rules of the Auditor General, which govern the conduct of local governmental entity audits performed in the State of Florida and require that certain items be addressed in this letter.

#### **Prior Audit Findings**

The Rules of the Auditor General require that we comment as to whether or not corrective actions have been taken to address findings and recommendations made in the preceding audit. If the audit findings in the preceding audit are uncorrected, we are required to identify those findings that were also included in the second preceding audit report. The Office has no uncorrected prior audit findings that are required to be identified pursuant to the Rules of the Auditor General.

#### **Other Matters**

Our audit did not reveal any other matters that we are required to include in this management letter.

The purpose of this management letter is solely to comply with the requirements of Chapter 10.550, Rules of the Auditor General. Accordingly, this communication is not suitable for any other purpose.

We wish to take this opportunity to thank you and your staff for the cooperation and courtesies extended to us during the course of the audit. Please let us know if you have any questions or comments concerning this letter, our accompanying reports, or other matters.

Palatka, Florida February 3, 2020

Can, Rigge & Ingram, L.L.C.





INDEPENDENT AUDITORS' REPORT ON INTERNAL CONTROL OVER FINANCIAL REPORTING AND ON COMPLIANCE AND OTHER MATTERS BASED ON AN AUDIT OF FINANCIAL STATEMENTS PERFORMED IN ACCORDANCE WITH GOVERNMENT AUDITING STANDARDS

The Honorable Timothy E. Parker Property Appraiser Putnam County, Florida

We have audited, in accordance with the auditing standards generally accepted in the United States of America and the standards applicable to financial audits contained in *Government Auditing Standards* issued by the Comptroller General of the United States, the financial statements of the office of the Putnam County Property Appraiser (the "Office"), as of and for the year ended September 30, 2019, and the related notes to the financial statements, which collectively comprise the Office's financial statements, and have issued our report thereon dated February 3, 2020.

#### **Internal Control Over Financial Reporting**

In planning and performing our audit of the financial statements, we considered the Office's internal control over financial reporting (internal control) to determine the audit procedures that are appropriate in the circumstances for the purpose of expressing our opinion on the financial statements, but not for the purpose of expressing an opinion on the effectiveness of the Office's internal control. Accordingly, we do not express an opinion on the effectiveness of the Office's internal control.

A deficiency in internal control exists when the design or operation of a control does not allow management or employees, in the normal course of performing their assigned functions, to prevent, or detect and correct, misstatements on a timely basis. A material weakness is a deficiency, or a combination of deficiencies, in internal control, such that there is a reasonable possibility that a material misstatement of the entity's financial statements will not be prevented, or detected and corrected on a timely basis. A significant deficiency is a deficiency, or a combination of deficiencies, in internal control that is less severe than a material weakness, yet important enough to merit attention by those charged with governance.

Our consideration of internal control was for the limited purpose described in the first paragraph of this section and was not designed to identify all deficiencies in internal control that might be material weaknesses or significant deficiencies. Given these limitations, during our audit we did not identify any deficiencies in internal control that we consider to be material weaknesses. However, material weaknesses may exist that have not been identified.

#### **Compliance and Other Matters**

As part of obtaining reasonable assurance about whether the Office's financial statements are free from material misstatement, we performed tests of its compliance with certain provisions of laws, regulations, contracts, and grant agreements, noncompliance with which could have a direct and material effect on the determination of financial statement amounts. However, providing an opinion on compliance with those provisions was not an objective of our audit, and accordingly, we do not express such an opinion. The results of our tests disclosed no instances of noncompliance or other matters that are required to be reported under *Government Auditing Standards*.

#### **Purpose of this Report**

The purpose of this report is solely to describe the scope of our testing of internal control and compliance and the results of that testing, and not to provide an opinion on the effectiveness of the entity's internal control or on compliance. This report is an integral part of an audit performed in accordance with *Government Auditing Standards* in considering the entity's internal control and compliance. Accordingly, this communication is not suitable for any other purpose.

Palatka, Florida

February 3, 2020

Can, Rigge & Ingram, L.L.C.



#### INDEPENDENT ACCOUNTANTS' REPORT ON COMPLIANCE WITH SECTION 218.415, FLORIDA STATUTES

The Honorable Timothy E. Parker Property Appraiser Putnam County, Florida

We have examined the Putnam County Property Appraiser's (the "Office") compliance with the requirements of Section 218.415, Florida Statutes, *Local Government Investment Policies*, during the year ended September 30, 2019. Management is responsible for the Office's compliance with the specified requirements. Our responsibility is to express an opinion on the Office's compliance with the specified requirements based on our examination.

Our examination was conducted in accordance with attestation standards established by the American Institute of Certified Public Accountants. Those standards require that we plan and perform the examination to obtain reasonable assurance about whether the Office complied, in all material respects, with the specified requirements referenced above. An examination involves performing procedures to obtain evidence about whether the Office complied with the specified requirements. The nature, timing, and extent of the procedures selected depend on our judgment, including an assessment of the risks of material noncompliance, whether due to fraud or error. We believe that the evidence we obtained is sufficient and appropriate to provide a reasonable basis for our opinion.

Our examination does not provide a legal determination on the Office's compliance with specified requirements.

In our opinion, the Office complied, in all material respects, with the aforementioned requirements for the year ended September 30, 2019.

This report is intended solely for the information and use of management and the State of Florida Auditor General and is not intended to be and should not be used by anyone other than these specified parties.

Palatka, Florida February 3, 2020

Can, Rigge & Ingram, L.L.C.



# Timothy E. Parker, C.F.A Putnam County Property Appraiser

386/329-0286 • Fax: 386/329-0447 www.putnam-fl.com/app • appraiser@putnam-fl.com

February 4, 2020

Honorable Sherrill F. Norman, Auditor General Claude Pepper Building 111 West Madison Street Tallahassee, FL 32399

Dear Ms. Norman:

Pursuant to the provisions of Section 218.39(6) Florida Statutes, the following is a statement in response to the audit of our office conducted by Carr, Riggs & Ingram, LLC for the period of October 1, 2018 to September 30, 2019.

We are pleased that the results of the auditor's tests disclosed no instances of noncompliance that are required to be reported under Government Auditing Standards. We are further pleased that the audit noted no matters involving the internal control over financial reporting and its operation that were considered to be reportable conditions or material weaknesses.

Yours very truly,

Timothy E. Parker, C. F. A.

State-Certified General Appraiser RZ2438

Property Appraiser

TEP/dhh

cc: Director of Finance, Putnam County

**Audit Report** 

**September 30, 2019** 



## Table of Contents September 30, 2019

REPORT Independent Auditors' Report	1
SPECIAL PURPOSE FINANCIAL STATEMENTS Governmental Funds:	
Balance Sheet	3
Statement of Revenues, Expenditures and Changes in Fund Balances	4
Notes to Financial Statements	5
REQUIRED SUPPLEMENTARY INFORMATION  Schedule of Revenues, Expenditures and Changes in Fund Balances — Budget and Actual — General Fund	8
Schedule of Revenues, Expenditures and Changes in Fund Balances – Budget and Actual – Grant Fund	9
ADDITIONAL ELEMENTS REQUIRED BY THE RULES OF THE AUDITOR GENERAL Management Letter	10
Independent Auditors' Report on Internal Control Over Financial Reporting and on Compliance and Other Matters Based on an Audit of Financial Statements Performed in Accordance with <i>Government Auditing Standards</i>	11
Independent Auditors' Report on Compliance with Section 218.415, Florida Statutes	13
Schedule of Findings	14
Elected Official's Response to Auditors' Comments	





#### INDEPENDENT AUDITORS' REPORT

The Honorable Charles Overturf Supervisor of Elections Putnam County, Florida

#### **Report on the Financial Statements**

We have audited the accompanying financial statements of each major fund of the office of the Putnam County Supervisor of Elections (the "Office") as of and for the year ended September 30, 2019, and the related notes to the financial statements, which collectively comprise the Office's financial statements as listed in the table of contents.

#### Management's Responsibility for the Financial Statements

Management is responsible for the preparation and fair presentation of these financial statements in accordance with accounting principles generally accepted in the United States of America; this includes the design, implementation, and maintenance of internal control relevant to the preparation and fair presentation of financial statements that are free from material misstatement, whether due to fraud or error.

#### Auditors' Responsibility

Our responsibility is to express opinions on these financial statements based on our audit. We conducted our audit in accordance with auditing standards generally accepted in the United States of America and the standards applicable to financial audits contained in *Government Auditing Standards*, issued by the Comptroller General of the United States. Those standards require that we plan and perform the audit to obtain reasonable assurance about whether the financial statements are free from material misstatement.

An audit involves performing procedures to obtain audit evidence about the amounts and disclosures in the financial statements. The procedures selected depend on the auditors' judgment, including the assessment of the risks of material misstatement of the financial statements, whether due to fraud or error. In making those risk assessments, the auditor considers internal control relevant to the entity's preparation and fair presentation of the financial statements in order to design audit procedures that are appropriate in the circumstances, but not for the purpose of expressing an opinion on the effectiveness of the entity's internal control. Accordingly, we express no such opinion. An audit also includes evaluating the appropriateness of accounting policies used and the reasonableness of significant accounting estimates made by management, as well as evaluating the overall presentation of the financial statements.

We believe that the audit evidence we have obtained is sufficient and appropriate to provide a basis for our audit opinions.

#### **Opinions**

In our opinion, the financial statements referred to above present fairly, in all material respects, the respective financial position of each major fund of the Office as of September 30, 2019, and the respective changes in financial position thereof for the year then ended in accordance with accounting principles generally accepted in the United States of America.

#### **Emphasis of Matter**

As discussed in Note 1 to the financial statements, the financial statement referred to above were prepared solely for the purpose of complying with the Rules of the Auditor General of the State of Florida. In conformity with the Rules, the accompanying financial statements are intended to present the financial position and changes in financial position of each major fund, only for that portion of each major fund, of Putnam County, Florida, that is attributable to the Supervisor of Elections. They do not purport to, and do not, present fairly the financial position of Putnam County, Florida, as of September 30, 2019, and the changes in its financial position for the fiscal year then ended in accordance with accounting principles generally accepted in the United States of America. Our opinions are not modified with respect to these matters

#### **Other Matters**

#### Required Supplementary Information

Accounting principles generally accepted in the United States of America require that the budgetary comparison information, as listed in the table of contents, be presented to supplement the financial statements. Such information, although not a required part of the financial statements, is required by the Governmental Accounting Standards Board, who considers it to be an essential part of the financial reporting for placing the financial statements in an appropriate operational, economic, or historical context. We have applied certain limited procedures to the required supplementary information in accordance with auditing standards generally accepted in the United States of America, which consisted of inquiries of management about the methods of preparing the information and comparing the information for consistency with management's responses to our inquiries, the financial statements, and other knowledge we obtained during our audit of the financial statements. We do not express an opinion or provide any assurance on the information because the limited procedures do not provide us with sufficient evidence to express an opinion or provide any assurance.

#### Other Reporting Required by Government Auditing Standards

In accordance with *Government Auditing Standards*, we have also issued our report dated March 2, 2020, on our consideration of the Office's internal control over financial reporting and on our tests of its compliance with certain provisions of laws, regulations, contracts, and grant agreements and other matters. The purpose of that report is solely to describe the scope of our testing of internal control over financial reporting and compliance and the results of that testing, and not to provide an opinion on the effectiveness of the Office's internal control over financial reporting or on compliance. That report is an integral part of an audit performed in accordance with *Government Auditing Standards* in considering the Office's internal control over financial reporting and compliance.

Palatka, Florida March 2, 2020

Can, Rigge & Ingram, L.L.C.

## Balance Sheet – Governmental Funds September 30, 2019

	ı	General Fund		Grant Fund	Gov	Total vernmental Funds
Assets						
Cash and equivalents	\$	\$ 107,775		19,192	\$	126,967
Due from other funds	τ	-		25,555	*	25,555
				·		
Total assets	\$	107,775	\$	44,747	\$	152,522
Liabilities and fund balances Liabilities:						
Accounts payable and accrued liabilities		31,982		-		31,982
Due to other funds		25,555		-		25,555
Due to other county agencies		50,238		-		50,238
Total liabilities		107,775		-		107,775
Fund balances						
Restricted for elections		-		44,747		44,747
Total liabilities and fund balances	\$	107,775		\$ 44,747		152,522

# Statement of Revenues, Expenditures and Changes in Fund Balances Governmental Funds Year ended September 30, 2019

	General Fund	Grant Fund	Total Governmental Funds
Revenues			_
Intergovernment revenue	1,243	25,555	26,798
Miscellaneous revenue	3,923	12	3,935
Total revenues	5,166	25,567	30,733
Expenditures			
Current:			
General government services	799,588	37,413	837,001
Capital outlay	50,340	8,660	59,000
Total expenditures	849,928	46,073	896,001
Excess of revenues under expenditures	(844,762)	(20,506)	(865,268)
Other financing sources (uses)			
Appropriation from board of county commissioners	895,000	-	895,000
Reversion to board of county commissioners	(50,238)	-	(50,238)
Reversion to State for unspent grant funds	-	(1,245)	(1,245)
Total other financing sources (uses)	844,762	(1,245)	843,517
Net change in fund balances	-	(21,751)	(21,751)
Fund balances - October 1	-	66,498	66,498
Fund balances - September 30	\$ -	\$ 44,747	\$ 44,747

#### **Notes to Financial Statements**

#### NOTE 1 – SUMMARY OF SIGNIFICANT ACCOUNTING POLICIES

The accounting policies of the office of the Putnam County Supervisor of Elections (the "Office") conform to generally accepted accounting principles as applicable to governments. The following is a summary of the more significant policies.

#### **Reporting Entity**

The Supervisor of Elections is an elected constitutional officer, whose office is established by Article VIII of the Constitution of the State of Florida and is governed by various provisions of state law.

The Office is an integral part of Putnam County, which is the primary government for financial reporting purposes.

#### **Basis of Presentation**

The Office's financial statements have been prepared solely for the purpose of complying with the Rules of the Auditor General of the State of Florida (the "Rules"). These financial statements are the fund financial statements required by generally accepted accounting principles. However, these fund statements do not constitute a complete presentation because, in conformity with the Rules, the Office has not presented reconciliations to the government-wide financial statements, the government-wide financial statements, management's discussion and analysis, or the pension or the other post-employment benefit related required supplementary information. Also, certain notes to the financial statements may supplement rather than duplicate the notes included in the County's countywide financial statements. In conformity with the Rules, the accompanying financial statements are intended to present the financial position and changes in financial position of each major fund, only for that portion of each major fund of Putnam County, Florida, that is attributable to the Office. They do not purport to, and do not, present fairly the financial position of Putnam County, Florida, as of September 30, 2019, and the changes in its financial position for the fiscal year then ended in accordance with accounting principles generally accepted in the United States of America.

#### **Fund Accounting**

Accounts are organized on the basis of funds, each of which is considered a separate accounting entity. The operations of each fund are accounted for with a separate set of self-balancing accounts that comprise its assets, liabilities, fund equity, revenues, and expenditures. Government resources are allocated to, and accounted for in, individual funds based upon the purposes for which they are to be spent and the means by which spending activities are controlled. The focus of fund financial statements is on major funds, each displayed in a separate column. All nonmajor funds are aggregated and displayed in a single column. The Office has no nonmajor governmental funds.

The Office reports the following major governmental funds:

General Fund – The General Fund is the primary operating fund. It is used to account for and report all financial resources not accounted for and reported in another fund.

Grant Fund – Used to account for and report grant resources that are restricted for voter education and voting equipment.

#### **Notes to Financial Statements**

#### NOTE 1 – SUMMARY OF SIGNIFICANT ACCOUNTING POLICIES (CONTINUED)

#### **Fund Balance**

The Office follows the provisions of GASB Statement No. 54, Fund Balance Reporting and Governmental Fund Type Definitions to classify fund balances for governmental funds into specifically defined classifications. The classifications comprise a hierarchy based primarily on the extent to which the Office is bound to honor constraints on the specific purposes for which amounts in the funds can be spent.

The fund balance classifications specified in GASB Statement No. 54 are as follows:

Nonspendable Fund Balance – Nonspendable fund balances are amounts that cannot be spent because they are either (a) not in spendable form or (b) legally or contractually required to be maintained intact.

Restricted Fund Balance – Restricted fund balances are restricted when constraints placed on the use of resources are either: (a) externally imposed by creditors, grantors, contributors, or laws or regulations of other governments; or (b) imposed by law through constitutional provisions or enabling legislation.

Committed Fund Balance – Committed fund balances are amounts that can only be used for specific purposes as a result of constraints imposed by formal action of the Office's highest level of decision-making authority, which is a policy of the Office. Committed amounts cannot be used for any other purpose unless the Office removes those constraints by taking the same type of action.

Assigned Fund Balance – Assigned fund balances are amounts that are constrained by the Office's intent to be used for specific purposes, but are neither restricted nor committed. Intent is expressed by (a) the constitutional officer or (b) a body or official to which the constitutional officer has delegated the authority to assign amounts to be used for specific purposes.

*Unassigned Fund Balance* – Unassigned fund balance is the residual classification for the General Fund.

The Office's policy is to expend resources in the following order: restricted, committed, assigned, and unassigned.

#### Measurement Focus/Basis of Accounting

All governmental funds are accounted for on a current financial resources measurement focus. This means that only current assets and current liabilities are generally included on their balance sheets. Their reported fund balance (net current assets) is considered a measure of "available spendable resources." Their operating statements present increases (revenues and other financing sources) and decreases (expenditures and other financing uses) in net current assets and, accordingly, are said to present a summary of sources and uses of "available spendable resources" during a period.

#### **Notes to Financial Statements**

#### NOTE 1 – SUMMARY OF SIGNIFICANT ACCOUNTING POLICIES (CONTINUED)

Basis of accounting refers to when revenues and expenditures are recognized in the accounts and reported in the financial statements. Basis of accounting relates to the timing of the measurements made, regardless of the measurement focus applied.

All governmental funds are accounted for using the modified accrual basis of accounting. Their revenues are recognized when they become measurable and available as net current assets. Expenditures are generally recognized under the modified accrual basis of accounting when the related fund liability is incurred. However, principal and interest on long-term debt are recognized when due.

#### **Capital Assets and Long-Term Liabilities**

Capital assets used by the Office are recorded and accounted by the Putnam County Board of County Commissioners.

Because of their spending measurement focus, expenditure recognition for governmental fund types is limited to exclude amounts represented by noncurrent liabilities. Since they do not affect net current assets, such long-term amounts are not recognized as governmental fund type expenditures or fund liabilities. They are instead reported as liabilities in the financial statements of the County.

#### **Cash and Equivalents**

All cash and equivalents are placed in a bank that qualifies as a public depository pursuant to the provisions of the Florida Security For Public Deposits Act. Every qualified public depository is required by this law to deposit with the Chief Financial Officer eligible collateral equal to, or in excess of, an amount to be determined by the Chief Financial Officer. The Chief Financial Officer is required to ensure that all funds are entirely insured or collateralized throughout the fiscal year.

#### **Use of Estimates**

The preparation of financial statements in conformity with accounting principles generally accepted in the United States of America requires management to make various estimates. Actual results could differ from those estimates.

#### **NOTE 2 – RISK MANAGEMENT**

For health insurance and worker's compensation, the Office participates in the risk management program established by the Board of County Commissioners to cover claims against the Board and Constitutional Officers. The risk management program is accounted for in the Board's financial statements as an Internal Service Fund, in accordance with requirements of GASB 10.

## Required Supplementary Information

# Schedule of Revenues, Expenditures and Changes in Fund Balances Budget and Actual – General Fund Year ended September 30, 2019

								ariance
	Budgeted Amounts						With Final	
	C	riginal		Final		Actual	E	Budget
Revenues								
Intergovernment revenue	\$	-	\$	-	\$	1,243	\$	1,243
Miscellaneous revenue		-		-		3,923		3,923
Total revenues		-		-		5,166		5,166
Expenditures								
Current:								
General government services		893,000		893,000		799,588		93,412
Capital outlay		-		-		50,340		(50,340)
Reserve for contingencies		2,000		2,000		-		2,000
Total expenditures		895,000		895,000		849,928		45,072
Total expenditures		033,000		033,000		043,320		43,072
Excess of revenues under expenditures	(	(895,000)		(895,000)		(844,762)		50,238
Other financing sources (uses)								
Appropriation from board of county commissioners		895,000		895,000		895,000		-
Reversion to board of county commissioners		-		-		(50,238)		50,238
Total other financing sources		895,000		895,000		844,762		50,238
Net change in fund balances		-		-		-		-
Fund balances - October 1		-		-		-		
Fund balances - September 30	\$	_	\$	_	\$	_	\$	_

#### Notes to Schedule:

The budget is prepared on a basis that does not differ materially from generally accepted accounting principles. Its preparation, adoption, and amendment is governed by Florida Statutes. The fund is the legal level of control.

# Schedule of Revenues, Expenditures and Changes in Fund Balances Budget and Actual - Grant Fund Year ended September 30, 2019

								Variance	
		Budgeted Amounts			With Final				
Revenues		Original Final			Actual		Budget		
Intergovernmental revenue	\$	64,795	\$	64,795	\$	25,555	Ś	(39,240)	
Miscellaneous revenue	*	-	*	-	*	12	Ψ.	12	
Total revenues		64,795		64,795		25,567		(39,228)	
Expenditures									
Current:									
General government services		64,795		64,795		37,413		27,382	
Capital outlay		<u> </u>		-		8,660		(8,660)	
- · ·									
Total expenditures		64,795		64,795		46,073		18,722	
Excess of revenues under expenditures		-		-		(20,506)		(20,506)	
Other financing uses									
Reversion to State for unspent grant funds		-		-		(1,245)		(1,245)	
Total financing uses		_		-		(1,245)		(1,245)	
Net change in fund balances		-		-		(21,751)		(21,751)	
Fund balances - October 1		-		-		66,498		66,498	
Fund balances - September 30	\$		\$		\$	44,747	\$	44,747	

#### Notes to Schedule:

The budget is prepared on a basis that does not differ materially from generally accepted accounting principles. Its preparation, adoption, and amendment is governed by Florida Statutes. The fund is the legal level of control. The final budget includes grant-length budgets for additional grants obtained during the year.

## Additional Elements Required by the Auditor General





#### **MANAGEMENT LETTER**

The Honorable Charles Overturf
Putnam County Supervisor of Elections
Putnam County, Florida

We have audited the financial statements of the Putnam County Supervisor of Elections, as of and for the fiscal year ended September 30, 2019, and have issued our report thereon dated March 2, 2020. That report should be considered in conjunction with this management letter.

We conducted our audit in accordance with auditing standards generally accepted in the United States of America and the standards applicable to financial audits contained in *Government Auditing Standards*, issued by the Comptroller General of the United States. Additionally, our audit was conducted in accordance with the provisions of Chapter 10.550, Rules of the Auditor General, which govern the conduct of local governmental entity audits performed in the State of Florida and require that certain items be addressed in this letter.

#### **Prior Audit Findings**

The Rules of the Auditor General require that we comment as to whether or not corrective actions have been taken to address findings and recommendations made in the preceding audit. If the audit findings in the preceding audit report are uncorrected, we are required to identify those findings that were also included in the second preceding audit report. These requirements of the Rules of the Auditor General are addressed in the Schedule of Findings that accompanies this letter.

#### **Other Matters**

Our audit did not reveal any other matters that we are required to include in this management letter.

The purpose of this management letter is solely to comply with the requirements of Chapter 10.550, Rules of the Auditor General. Accordingly, this communication is not suitable for any other purpose.

We wish to take this opportunity to thank you and your staff for the cooperation and courtesies extended to us during the course of the audit. Please let us know if you have any questions or comments concerning this letter, our accompanying reports, or other matters.

Palatka, Florida

Can, Rigge & Ingram, L.L.C.

March 2, 2020





INDEPENDENT AUDITORS' REPORT ON INTERNAL CONTROL OVER FINANCIAL REPORTING AND ON COMPLIANCE AND OTHER MATTERS BASED ON AN AUDIT OF FINANCIAL STATEMENTS PERFORMED IN ACCORDANCE WITH GOVERNMENT AUDITING STANDARDS

The Honorable Charles Overturf Putnam County Supervisor of Elections Putnam County, Florida

We have audited, in accordance with the auditing standards generally accepted in the United States of America and the standards applicable to financial audits contained in *Government Auditing Standards* issued by the Comptroller General of the United States, the financial statements of each major fund of the office of the Putnam County Supervisor of Elections (the "Office"), as of and for the year ended September 30, 2019, and the related notes to the financial statements, which collectively comprise the Office's financial statements, and have issued our report thereon dated March 2, 2020.

#### **Internal Control Over Financial Reporting**

In planning and performing our audit of the financial statements, we considered the Office's internal control over financial reporting (internal control) to determine the audit procedures that are appropriate in the circumstances for the purpose of expressing our opinions on the financial statements, but not for the purpose of expressing an opinion on the effectiveness of the Office's internal control. Accordingly, we do not express an opinion on the effectiveness of the Office's internal control.

A deficiency in internal control exists when the design or operation of a control does not allow management or employees, in the normal course of performing their assigned functions, to prevent, or detect and correct, misstatements on a timely basis. A material weakness is a deficiency, or a combination of deficiencies, in internal control such that there is a reasonable possibility that a material misstatement of the entity's financial statements will not be prevented, or detected and corrected on a timely basis. A significant deficiency is a deficiency, or a combination of deficiencies, in internal control that is less severe than a material weakness, yet important enough to merit attention by those charged with governance.

Our consideration of internal control was for the limited purpose described in the first paragraph of this section and was not designed to identify all deficiencies in internal control that might be material weaknesses or significant deficiencies and therefore material weaknesses or significant deficiencies may exist that were not identified. We did identify a deficiency in internal control described in the accompanying schedule of findings, as item 2019-001, that we consider to be a material weakness.

#### **Compliance and Other Matters**

As part of obtaining reasonable assurance about whether the Office's financial statements are free from material misstatement, we performed tests of its compliance with certain provisions of laws, regulations, contracts, and grant agreements, noncompliance with which could have a direct and material effect on the determination of financial statement amounts. However, providing an opinion on compliance with those provisions was not an objective of our audit, and accordingly, we do not express such an opinion. The results of our tests disclosed no instances of noncompliance or other matters that are required to be reported under *Government Auditing Standards*.

#### Office's Response to Finding

Can, Rigge & Ingram, L.L.C.

The Office's response to the finding identified in our audit is described in its accompanying letter of response. The Office's response was not subjected to the auditing procedures applied in the audit of the financial statements and, accordingly, we express no opinion on it.

#### **Purpose of this Report**

The purpose of this report is solely to describe the scope of our testing of internal control and compliance and the results of that testing, and not to provide an opinion on the effectiveness of the entity's internal control or on compliance. This report is an integral part of an audit performed in accordance with *Government Auditing Standards* in considering the entity's internal control and compliance. Accordingly, this communication is not suitable for any other purpose.

Palatka, Florida

March 2, 2020





#### INDEPENDENT ACCOUNTANTS' REPORT ON COMPLIANCE WITH SECTION 218.415, FLORIDA STATUTES

The Honorable Charles Overturf
Putnam County Supervisor of Elections
Putnam County, Florida

We have examined the Putnam County Supervisor of Elections' (the "Office") compliance with the requirements of Section 218.415, Florida Statutes, *Local Government Investment Policies*, during the year ended September 30, 2019. Management is responsible for the Office's compliance with the specified requirements. Our responsibility is to express an opinion on the Office's compliance based on our examination.

Our examination was conducted in accordance with attestation standards established by the American Institute of Certified Public Accountants. Those standards require that we plan and perform the examination to obtain reasonable assurance about whether the Office complied, in all material respects, with the specified requirements referenced above. An examination involves performing procedures to obtain evidence about whether the Office complied with the specified requirements. The nature, timing, and extent of the procedures selected depend on our judgment, including an assessment of the risks of material noncompliance, whether due to fraud or error. We believe that the evidence we obtained is sufficient and appropriate to provide a reasonable basis for our opinion.

Our examination does not provide a legal determination on the Office's compliance with specified requirements.

In our opinion, the Office complied, in all material respects, with the aforementioned requirements for the year ended September 30, 2019.

This report is intended solely for the information and use of management and the State of Florida Auditor General and is not intended to be and should not be used by anyone other than these specified parties.

Palatka, Florida March 2, 2020

Cau, Rigge & Ingram, L.L.C.

- 13 -

### **Schedule of Findings**

2019-001 (Reported previously as item 2018-001 and 2017-001.)

Criteria: Financial statements must be presented in accordance with generally accepted accounting principles.

Condition: As part of the audit process, it was necessary for us to propose material adjustments to the Office's financial statements. It was also necessary for us to assist with the preparation of the Office's financial statements.

Cause: Material audit adjustments were necessary to properly state certain balances at year-end. Also, personnel are unable to prepare financial statements, including notes, in accordance with generally accepted accounting principles.

Effect: Our proposed adjustments were accepted by management, enabling the financial statements to be fairly presented in conformity with generally accepted accounting principles.

Recommendation: The Office should consider and evaluate the costs and benefits of improving internal controls relative to the financial reporting process.

## Charles L. Overturf III Supervisor of Elections Putnam County, Florida



2509 Crill Ave., Suite 900 Palatka, Florida 32177 Telephone: 386-329-0224 Facsimile: 386-329-0455 Web: www.putnam-fl.com/soe

March 7, 2020

The Honorable Jason Fischer, Chair Joint Legislative Auditing Committee 111 West Madison St., Rm 876 Tallahassee, FL 32399-1400

Dear Sir:

The financial statement audit of the Putnam County Elections Office for the fiscal year ending September 30, 2019 has been completed by Carr, Riggs, and Ingram, LLC.

Their audit disclosed a material weakness in internal control identified as item 2019-001 in the Schedule of Findings.

The Office will evaluate our procedures in regard to the preparation of financial statements and reporting and make adjustments, taking into account limited resources, to conform to GAAP.

Sincerely,

Charles L. Overturf III Supervisor of Elections